

Market Operations Report

Rana Mukerji

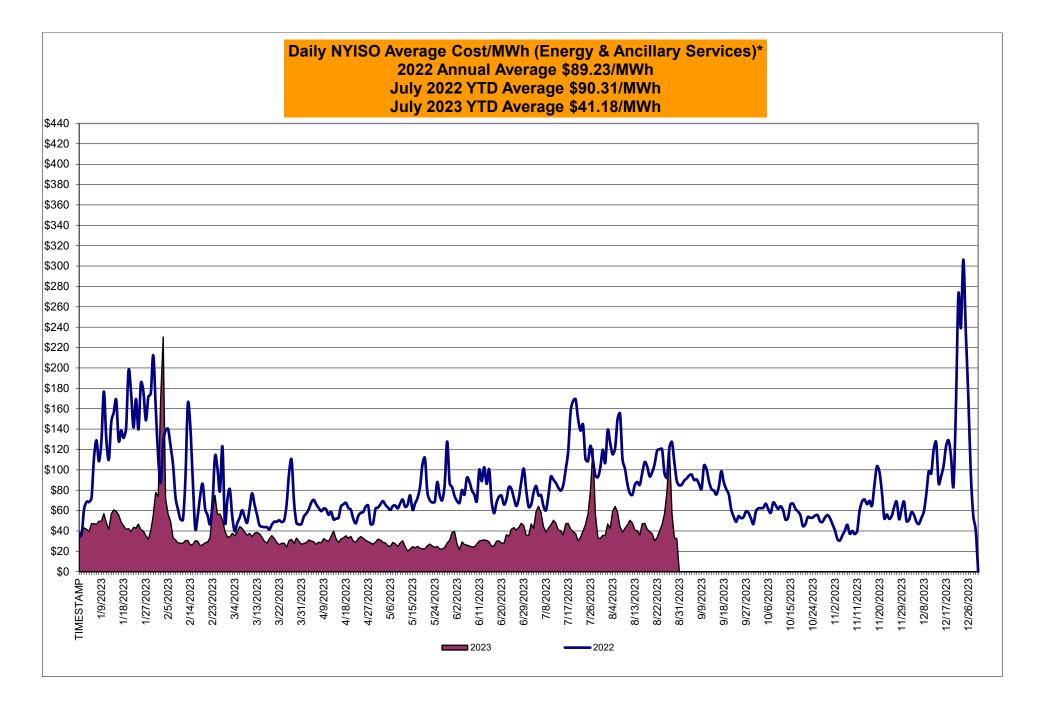
SENIOR VICE PRESIDENT – MARKET STRUCTURES, NYISO

Business Issues Committee Meeting

August 16, 2023 Rensselaer, NY

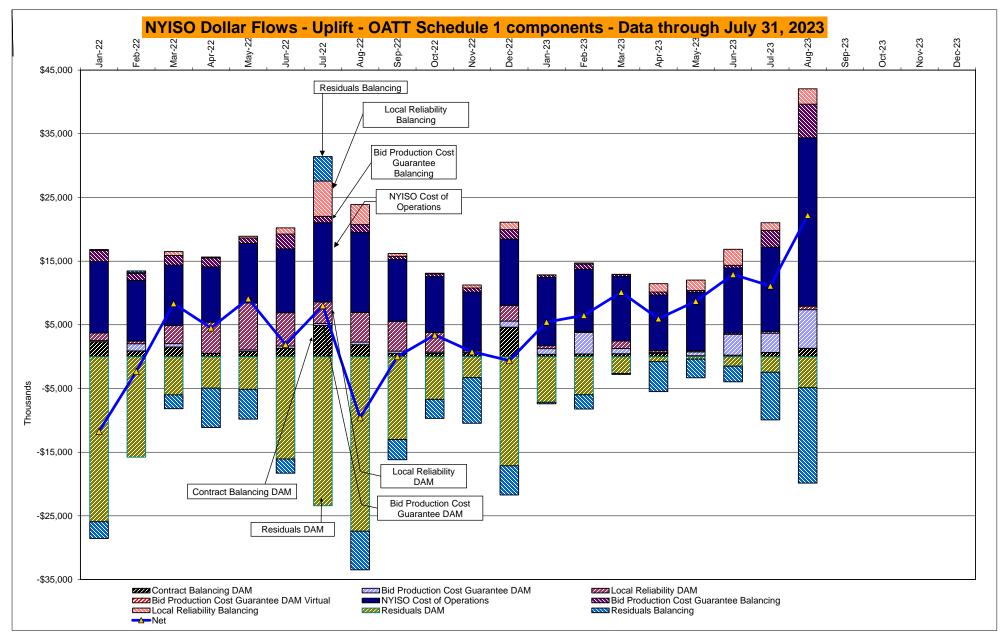
Market Performance Highlights July 2023

- LBMP for July is \$45.70/MWh; higher than \$29.85/MWh in June 2023 and lower than \$99.47/MWh in July 2022.
 - Day Ahead Load Weighted LBMPs and Real Time Load Weighted LBMPs are higher compared to June.
- July 2023 average year-to-date monthly cost of \$41.18/MWh is a 54% decrease from \$90.31/MWh in July 2022.
- Average daily sendout is 503 GWh/day in July; higher than 401 GWh/day in June 2023 and lower than 509 GWh/day in July 2022.
- Natural gas prices and distillate prices are higher compared to the previous month.
 - Natural Gas (Transco Z6 NY) was \$1.57/MMBtu, up from \$ 1.39/MMBtu in June.
 - Natural gas prices (Transco Z6 NY) are down 76.7% year-over-year.
 - Jet Kerosene Gulf Coast was \$18.38/MMBtu, up from \$ 16.68/MMBtu in June.
 - Ultra Low Sulfur No.2 Diesel NY Harbor was \$19.06/MMBtu, up from \$17.36/MMBtu in June.
 - Distillate prices are down 29.4% year-over-year
- Uplift per MWh is lower compared to the previous month.
 - Uplift (not including NYISO cost of operations) is (0.43)/MWh; lower than 0.09/MWh in June.
 - Local Reliability Share is \$0.20/MWh, lower than \$0.35/MWh in June.
 - Statewide Share is (\$0.62)/MWh, lower than (\$0.26)/MWh in June.
 - TSA \$ per NYC MWh is \$0.74/MWh.
 - Total uplift costs (Schedule 1 components including NYISO Cost of Operations) are lower than June.



* Excludes ICAP payments.

NYISO Average Cost/MWh (Energy and Ancillary Services) *												
			<u>from t</u>	he LBMP (Customer	point of v	<u>iew</u>					
2023	<u>January</u>	<u>February</u>	<u>March</u>	<u>April</u>	May	<u>June</u>	<u>July</u>	<u>August</u>	<u>September</u>	<u>October</u>	<u>November</u>	December
LBMP	42.10	55.47	31.11	28.07	23.13	29.85	45.70					
NTAC	2.82	1.15	1.39	1.72	1.38	1.62	1.79					
Reserve	0.72	0.90	0.73	0.85	0.81	0.69	0.76					
Regulation	0.09	0.13	0.13	0.15	0.12	0.10	0.10					
NYISO Cost of Operations	0.77	0.77	0.77	0.78	0.78	0.78	0.80					
FERC Fee Recovery	0.08	0.09	0.09	0.10	0.10	0.09	0.06					
Uplift	(0.38)	(0.27)	(0.00)	(0.34)	(0.13)	0.09	(0.43)					
Uplift: Local Reliability Share	0.03	0.03	0.09	0.04	0.07	0.35	0.20					
Uplift: Statewide Share	(0.41)	(0.30)	(0.10)	(0.38)	(0.20)	(0.26)	(0.62)					
Voltage Support and Black Start	0.42	0.42	0.43	0.43	0.43	0.43	0.44					
Avg Monthly Cost	46.56	58.58	34.58	31.67	26.55	33.60	49.17					
Avg YTD Cost	46.64	52.36	46.65	43.45	40.45	39.27	41.18					
TSA \$ per NYC MWh	0.00	0.00	0.00	0.00	0.00	0.08	0.74					
2022	January	February	March	<u>April</u>	May	June	<u>July</u>	<u>August</u>	<u>September</u>	October	November	December
LBMP	134.79	94.06	56.78	56.46	70.60	76.72	99.47	108.85	78.91	53.11	52.47	110.17
NTAC	1.43	0.95	1.48	1.17	2.46	2.07	3.65	1.69	1.44	3.21	3.91	2.23
Reserve	1.26	1.21	0.83	0.81	0.74	0.66	0.87	0.65	0.86	1.02	0.89	0.49
Regulation	0.27	0.19	0.17	0.12	0.13	0.15	0.12	0.13	0.18	0.18	0.15	0.12
NYISO Cost of Operations	0.73	0.72	0.74	0.74	0.74	0.75	0.76	0.76	0.76	0.73	0.74	0.73
FERC Fee Recovery	0.07	0.08	0.09	0.10	0.09	0.08	0.06	0.06	0.09	0.10	0.09	0.08
Uplift	(1.50)	(1.73)	(0.09)	(0.36)	(0.05)	(0.61)	(1.58)	(1.91)	(0.78)	(0.45)	(0.68)	(0.77)
Uplift: Local Reliability Share	0.09	0.04	0.27	0.43	0.60	0.46	0.54	0.47	0.39	0.27	0.06	0.25
Uplift: Statewide Share	(1.59)	(1.77)	(0.36)	(0.79)	(0.65)	(1.07)	(2.12)	(2.38)	(1.18)	(0.72)	(0.74)	(1.02)
Voltage Support and Black Start	0.42	0.41	0.43	0.43	0.43	0.43	0.43	0.43	0.44	0.42	0.42	0.42
Avg Monthly Cost	137.41	95.82	60.34	59.38	75.07	80.17	103.73	110.61	81.81	58.26	57.91	113.40
Avg YTD Cost	137.49	118.36	100.65	91.92	88.82	87.37	90.31	93.42	92.27	89.47	86.97	89.23
TSA \$ per NYC MWh	0.00	2.98	0.00	0.00	0.11	0.00	3.98	1.70	0.06	0.00	0.00	0.01



DAM Contract Balancing amounts are for payments made to generating units to make them whole for being dispatched below their Day-Ahead schedule, as a result of out-of-merit dispatches. DAM Bid Production Cost Guarantees for Virtual Transactions are included in the chart and are shown from the inception of Virtual Transactions. These values are small and cannot be identified on the chart. DAM residuals consist of both energy and loss revenue collections and payments. By design, there is a net over collection of revenues due to the difference between the marginal losses paid to generation and the average losses charged to loads. **NYISO Markets Transactions**

2023	<u>January</u>	February	March	<u>April</u>	May	June	July
Day Ahead Market MWh	13,662,137	12,355,489	12,651,083	11,058,870	11,601,426	12,934,709	16,199,282
DAM LSE Internal LBMP Energy Sales	55%	55%	56%	55%	55%	57%	63%
DAM External TC LBMP Energy Sales	7%	7%	4%	4%	4%	6%	4%
DAM Bilateral - Internal Bilaterals	28%	29%	30%	30%	31%	29%	25%
DAM Bilateral - Importl/Non-LBMP Market Bilaterals	5%	5%	6%	6%	6%	6%	5%
DAM Bilateral - Export/Non-LBMP Market Bilaterals	2%	2%	2%	2%	2%	2%	1%
DAM Bilateral - Wheel Through Bilaterals	3%	2%	2%	2%	2%	2%	2%
Balancing Energy Market MWh	328,840	397,488	420,170	303,381	-77,279	-40,037	235,270
Balancing Energy LSE Internal LBMP Energy Sales	65%	38%	53%	43%	-157%	37%	118%
Balancing Energy External TC LBMP Energy Sales	68%	68%	58%	69%	223%	143%	47%
Balancing Energy Bilateral - Internal Bilaterals	2%	1%	2%	-1%	-5%	28%	5%
Balancing Energy Bilateral - Importl/Non-LBMP Market Bilaterals	0%	0%	0%	0%	7%	0%	0%
Balancing Energy Bilateral - Export/Non-LBMP Market Bilaterals	7%	6%	6%	5%	10%	18%	5%
Balancing Energy Bilateral - Wheel Through Bilaterals	-43%	-13%	-18%	-16%	-178%	-326%	-75%
Transactions Summary							
LBMP	63%	63%	62%	61%	60%	63%	69%
Internal Bilaterals	28%	28%	29%	29%	31%	29%	25%
Import Bilaterals	5%	5%	6%	6%	6%	6%	4%
Export Bilaterals	2%	2%	2%	3%	2%	2%	1%
Wheels Through	2%	1%	1%	2%	1%	0%	0%
Market Share of Total Load							
Day Ahead Market	97.6%	96.9%	96.8%	97.3%	100.7%	100.3%	98.6%
Balancing Energy +	2.4%	3.1%	3.2%	2.7%	-0.7%	-0.3%	1.4%
Total MWH	13,990,977	12,752,977	13,071,253	11,362,252	11,524,147	12,894,671	16,434,552
Average Daily Energy Sendout/Month GWh	410	408	387	349	350	401	503

2022	January	February	March	<u>April</u>	May	June	July	August	September	October	November	December
Day Ahead Market MWh	14,327,101	12,477,485	12,137,757	10,992,578	12,176,102	12,945,740	15,905,937	15,770,210	12,467,212	11,527,745	11,952,855	13,768,799
DAM LSE Internal LBMP Energy Sales	57%	56%	59%	56%	55%	60%	64%	63%	62%	58%	56%	56%
DAM External TC LBMP Energy Sales	7%	8%	3%	5%	6%	3%	3%	3%	2%	3%	4%	6%
DAM Bilateral - Internal Bilaterals	28%	28%	29%	31%	31%	29%	26%	26%	27%	30%	31%	29%
DAM Bilateral - Importl/Non-LBMP Market Bilaterals	4%	4%	4%	5%	4%	4%	4%	5%	6%	5%	5%	5%
DAM Bilateral - Export/Non-LBMP Market Bilaterals	2%	2%	2%	2%	2%	2%	1%	1%	2%	2%	2%	2%
DAM Bilateral - Wheel Through Bilaterals	2%	2%	2%	2%	2%	2%	2%	2%	2%	2%	2%	2%
Balancing Energy Market MWh	942,823	742,449	758,386	772,666	378,503	464,231	567,602	785,464	361,883	379,932	519,117	528,939
Balancing Energy LSE Internal LBMP Energy Sales	88%	83%	76%	60%	65%	66%	72%	86%	66%	45%	38%	45%
Balancing Energy External TC LBMP Energy Sales	16%	19%	24%	33%	32%	36%	23%	14%	34%	55%	58%	56%
Balancing Energy Bilateral - Internal Bilaterals	1%	2%	2%	0%	5%	2%	1%	0%	1%	0%	2%	2%
Balancing Energy Bilateral - Importl/Non-LBMP Market Bilaterals	0%	0%	0%	0%	2%	2%	2%	0%	0%	0%	0%	0%
Balancing Energy Bilateral - Export/Non-LBMP Market Bilaterals	4%	9%	8%	7%	9%	8%	6%	3%	5%	7%	7%	5%
Balancing Energy Bilateral - Wheel Through Bilaterals	-9%	-13%	-10%	-1%	-12%	-14%	-4%	-3%	-5%	-7%	-5%	-8%
Transactions Summary												
LBMP	67%	66%	65%	62%	63%	64%	68%	68%	65%	62%	62%	64%
Internal Bilaterals	26%	27%	27%	29%	30%	28%	25%	25%	27%	29%	29%	28%
Import Bilaterals	3%	4%	4%	4%	4%	4%	3%	4%	6%	5%	5%	5%
Export Bilaterals	2%	2%	2%	2%	2%	2%	2%	1%	2%	2%	2%	2%
Wheels Through	1%	1%	2%	2%	2%	2%	1%	1%	2%	1%	2%	2%
Market Share of Total Load												
Day Ahead Market	93.8%	94.4%	94.1%	93.4%	97.0%	96.5%	96.6%	95.3%	97.2%	96.8%	95.8%	96.3%
Balancing Energy +	6.2%	5.6%	5.9%	6.6%	3.0%	3.5%	3.4%	4.7%	2.8%	3.2%	4.2%	3.7%
Total MWH	15,269,924	13,219,933	12,896,143	11,765,244	12,554,605	13,409,971	16,473,538	16,555,674	12,829,095	11,907,677	12,471,972	14,297,738
Average Daily Energy Sendout/Month GWh	451	429	390	359	372	422	509	514	411	359	382	421

+ Balancing Energy: Load(MW) purchased at Real Time LBMP.

* The signs for the detail section intuitively reflect the direction of power flow eliminating the use of double negatives when Balancing Energy is negative.

Notes: Percent totals may not equal 100% due to rounding. Virtual Transactions are not reflected in this chart.

August September

October November December

Market Mitigation and Analysis Prepared: 8/9/2023 4:57 PM

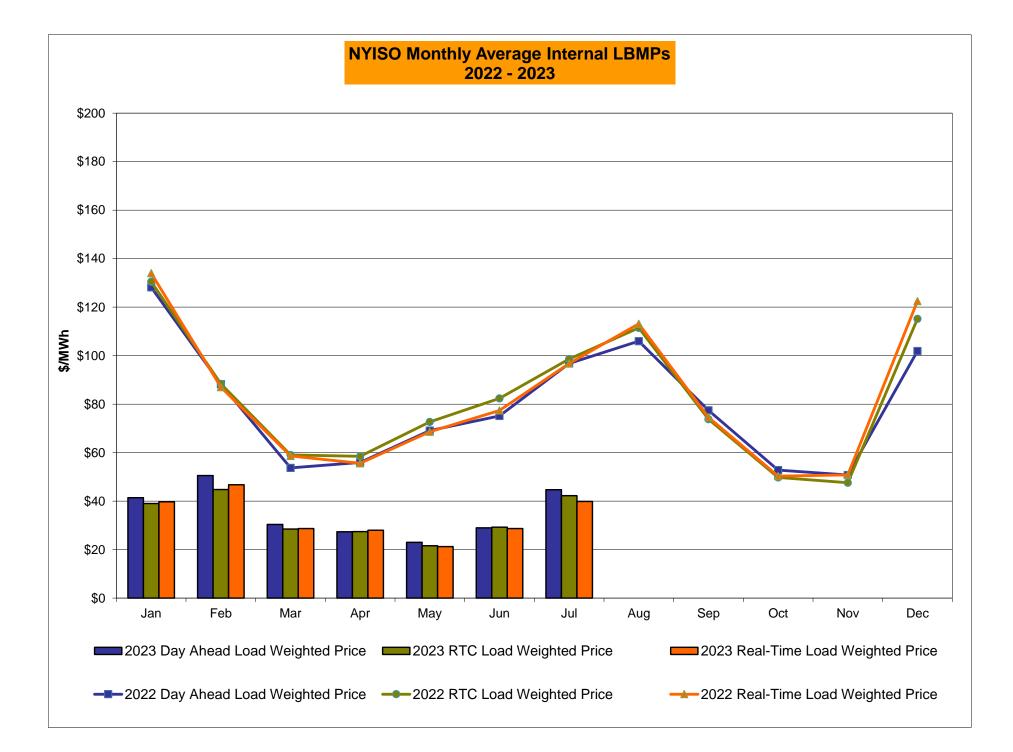
NYISO Markets 2023 Energy Statistics

	<u>January</u>	February	March	<u>April</u>	May	June	July	August September	October November December	<u>.</u>
DAY AHEAD LBMP										
Price *	\$40.60	\$47.82	\$29.84	\$26.91	\$22.41	\$27.67	\$41.75			
Standard Deviation	\$10.32	\$47.20	\$7.42	\$6.50	\$6.46	\$9.25	\$24.21			
Load Weighted Price **	\$41.37	\$50.55	\$30.37	\$27.38	\$23.02	\$28.99	\$44.71			
RTC LBMP										
Price *	\$38.28	\$42.67	\$28.02	\$26.93	\$21.13	\$27.94	\$40.11			
Standard Deviation	\$31.37	\$39.75	\$11.53	\$9.23	\$7.61	\$12.06	\$25.96			
Load Weighted Price **	\$39.04	\$44.80	\$28.49	\$27.39	\$21.62	\$29.24	\$42.24			
REAL TIME LBMP										
Price *	\$38.76	\$43.99	\$28.15	\$27.41	\$20.76	\$27.44	\$37.88			
Standard Deviation	\$45.06	\$43.54	\$15.02	\$13.08	\$9.13	\$12.38	\$23.42			
Load Weighted Price **	\$39.68	\$46.75	\$28.72	\$27.97	\$21.27	\$28.66	\$39.88			
Average Daily Energy Sendout/Month GWh	410	408	387	349	350	401	503			

NYISO Markets 2022 Energy Statistics

	<u>January</u>	<u>February</u>	March	<u>April</u>	May	June	<u>July</u>	<u>August</u>	September	<u>October</u>	November	December
DAY AHEAD LBMP												
Price *	\$124.39	\$85.98	\$52.41	\$55.23	\$66.11	\$72.43	\$90.42	\$100.71	\$74.23	\$51.77	\$49.08	\$98.20
Standard Deviation	\$51.94	\$39.56	\$18.64	\$11.05	\$21.60	\$19.84	\$40.00	\$33.52	\$22.13	\$11.85	\$20.31	\$64.21
Load Weighted Price **	\$128.16	\$88.17	\$53.69	\$55.96	\$69.05	\$75.15	\$96.74	\$105.93	\$77.41	\$52.79	\$50.77	\$101.90
RTC LBMP												
Price *	\$127.16	\$85.48	\$57.58	\$57.33	\$68.27	\$78.66	\$92.25	\$104.69	\$70.59	\$48.87	\$45.91	\$109.15
Standard Deviation	\$77.62	\$55.20	\$38.62	\$21.09	\$42.87	\$49.85	\$49.28	\$51.96	\$28.06	\$13.16	\$24.06	\$190.04
Load Weighted Price **	\$130.45	\$88.33	\$59.03	\$58.49	\$72.67	\$82.33	\$98.61	\$111.42	\$73.81	\$49.76	\$47.58	\$115.16
<u>REAL TIME LBMP</u>												
Price *	\$130.43	\$83.85	\$57.00	\$54.45	\$65.07	\$74.01	\$90.23	\$105.61	\$71.11	\$49.26	\$48.62	\$114.54
Standard Deviation	\$93.35	\$57.99	\$44.52	\$20.46	\$33.01	\$41.27	\$54.20	\$69.83	\$30.72	\$17.89	\$37.20	\$216.43
Load Weighted Price **	\$133.98	\$86.99	\$58.64	\$55.57	\$68.60	\$77.40	\$96.79	\$113.16	\$74.57	\$50.30	\$50.78	\$122.49
Average Daily Energy Sendout/Month GWh	451	429	390	359	372	422	509	514	411	359	382	421

* Average zonal load weighted prices.
** Average zonal load weighted prices, load weighted in each hour.

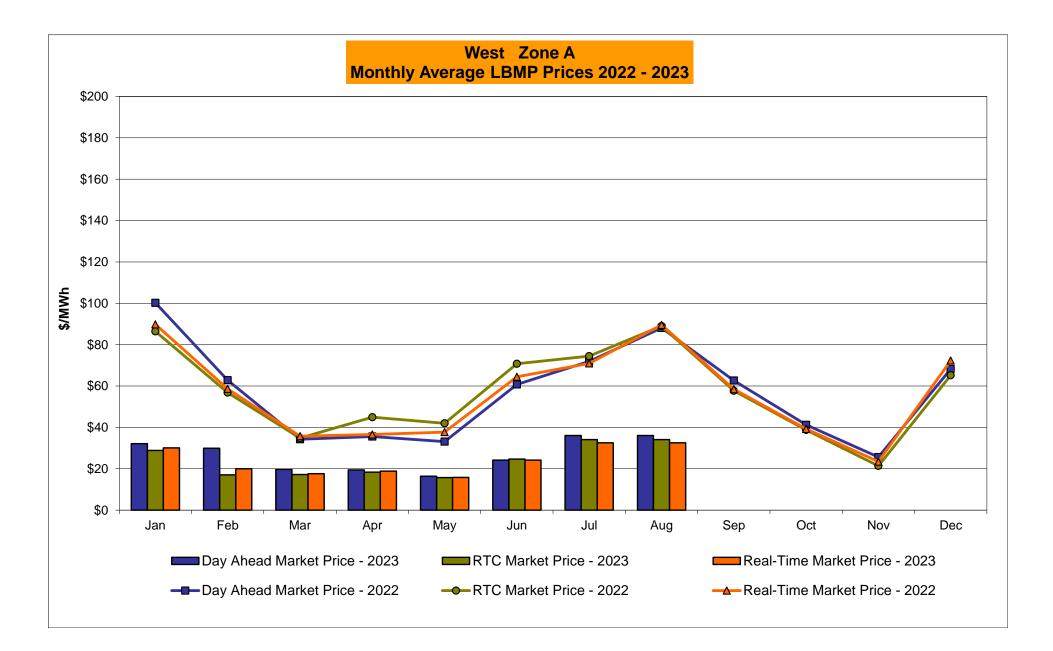


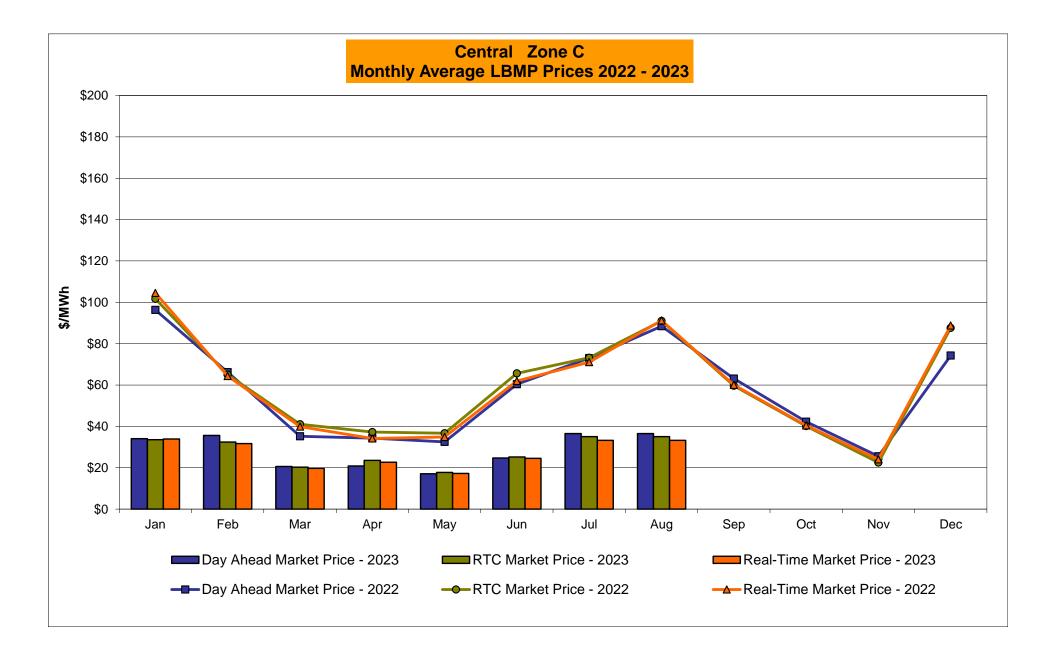
July 2023 Zonal LBMP Statistics for NYISO (\$/MWh)

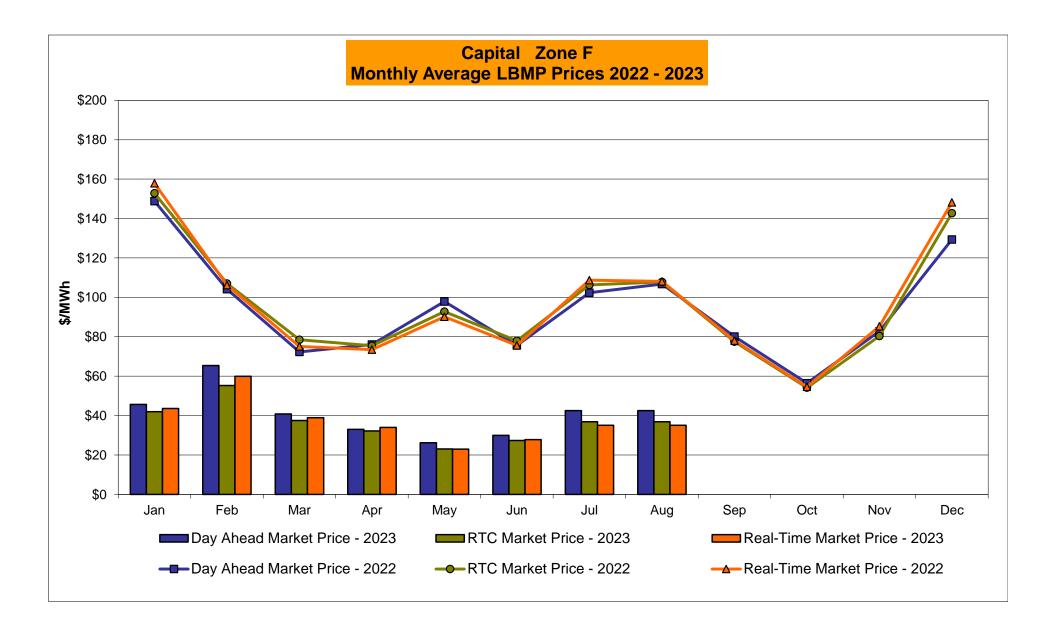
	WEST <u>Zone A</u>	GENESEE Zone B	NORTH <u>Zone D</u>	CENTRAL Zone C	MOHAWK VALLEY <u>Zone E</u>	CAPITAL Zone F	HUDSON VALLEY <u>Zone G</u>	MILLWOOD <u>Zone H</u>	DUNWOODIE <u>Zone I</u>	NEW YORK CITY <u>Zone J</u>	LONG ISLAND <u>Zone K</u>
DAY AHEAD LBMP	00 0 7	00 0 7	00.40	00 5 4	07.44	10 57	40.40	44.04		44.70	50.40
Unweighted Price *	36.07	36.07	33.46	36.54	37.44	42.57	40.12	41.04	41.24	41.72	52.46
Standard Deviation	18.91	19.05	11.55	19.69	19.84	27.59	22.43	23.85	24.00	24.47	36.46
RTC LBMP											
Unweighted Price *	34.14	34.33	33.63	35.01	35.58	36.88	36.68	37.91	38.14	39.89	54.34
Standard Deviation	18.26	18.41	18.55	19.06	19.10	19.51	19.56	20.64	21.11	38.55	65.60
REAL TIME LBMP											
Unweighted Price *	32.59	32.70	31.96	33.21	33.78	35.12	34.69	36.43	36.67	38.93	47.42
Standard Deviation	14.44	14.61	14.72	15.24	15.29	15.89	16.01	17.11	17.29	46.19	44.17

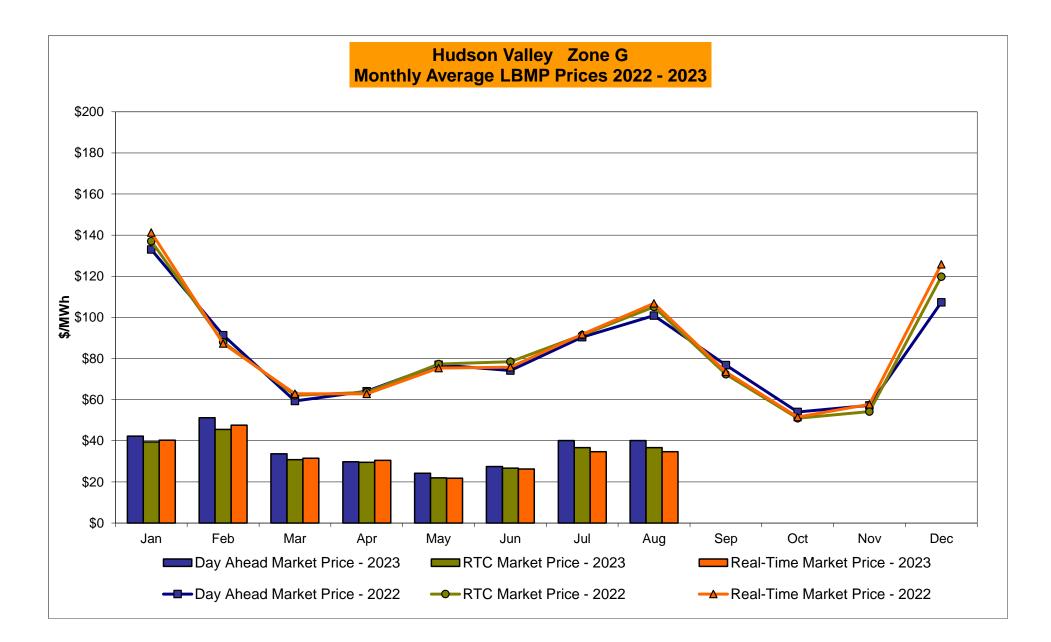
	ONTARIO IESO	HYDRO QUEBEC (Wheel)	HYDRO QUEBEC (Import/Export)	PJM	NEW ENGLAND	CROSS SOUND CABLE <u>Controllable</u>	NORTHPORT- NORWALK <u>Controllable</u>	NEPTUNE <u>Controllable</u>	LINDEN VFT Controllable	HUDSON Controllable	Dennison <u>Controllable</u>
	Zone O	Zone M	Zone M	Zone P	Zone N	Line	Line	Line	Line	Line	Line
DAY AHEAD LBMP											
Unweighted Price *	35.27	34.63	34.63	37.31	41.18	60.06	42.88	45.73	36.48	41.08	33.07
Standard Deviation	18.27	16.08	16.08	19.69	24.00	51.54	20.28	26.55	17.79	23.82	11.19
RTC LBMP											
Unweighted Price *	33.32	33.89	33.89	34.75	37.41	59.09	47.83	50.04	35.52	37.93	33.35
Standard Deviation	17.72	17.97	17.97	19.47	24.61	73.14	59.11	62.65	16.73	20.73	18.54
REAL TIME LBMP											
Unweighted Price *	32.09	32.22	32.22	32.47	35.17	51.76	40.81	43.53	34.49	36.51	31.42
Standard Deviation	16.47	14.31	14.31	16.98	17.82	52.60	38.31	40.70	14.34	17.14	15.82

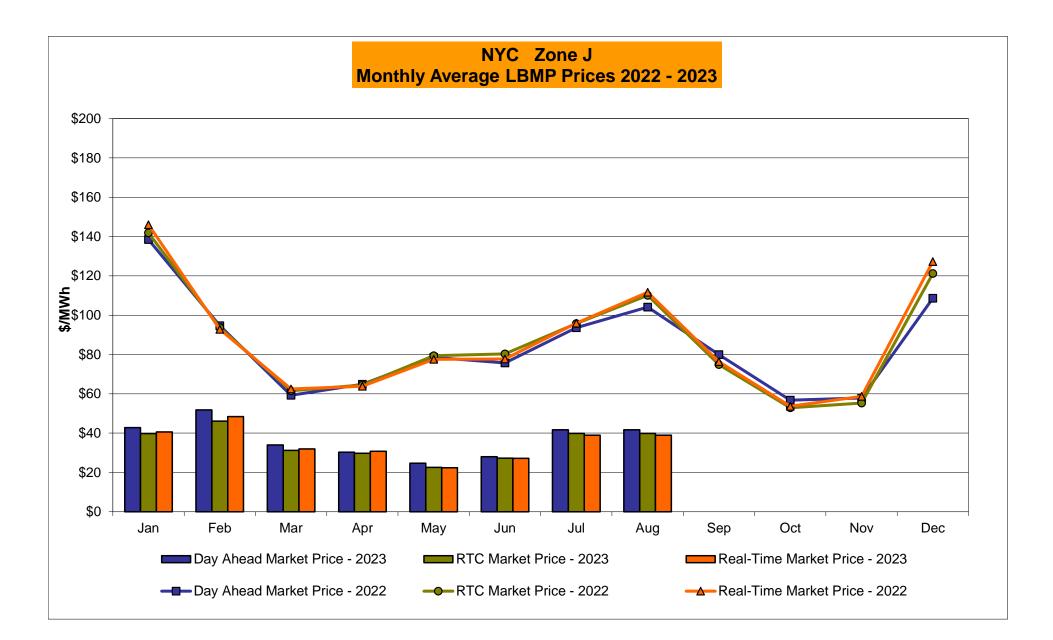
* Straight LBMP averages

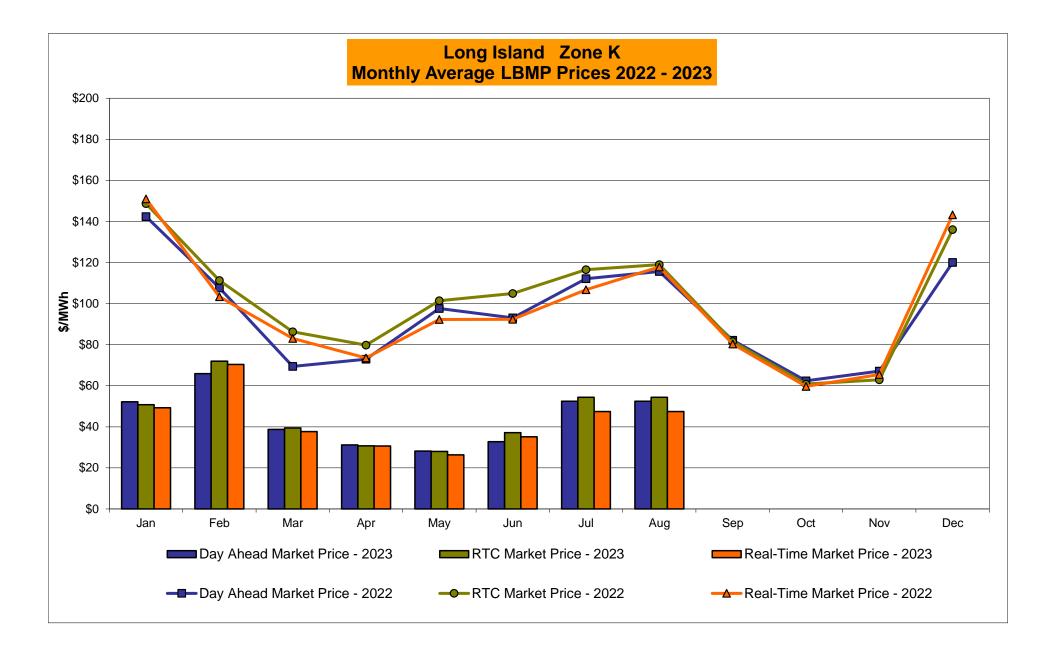




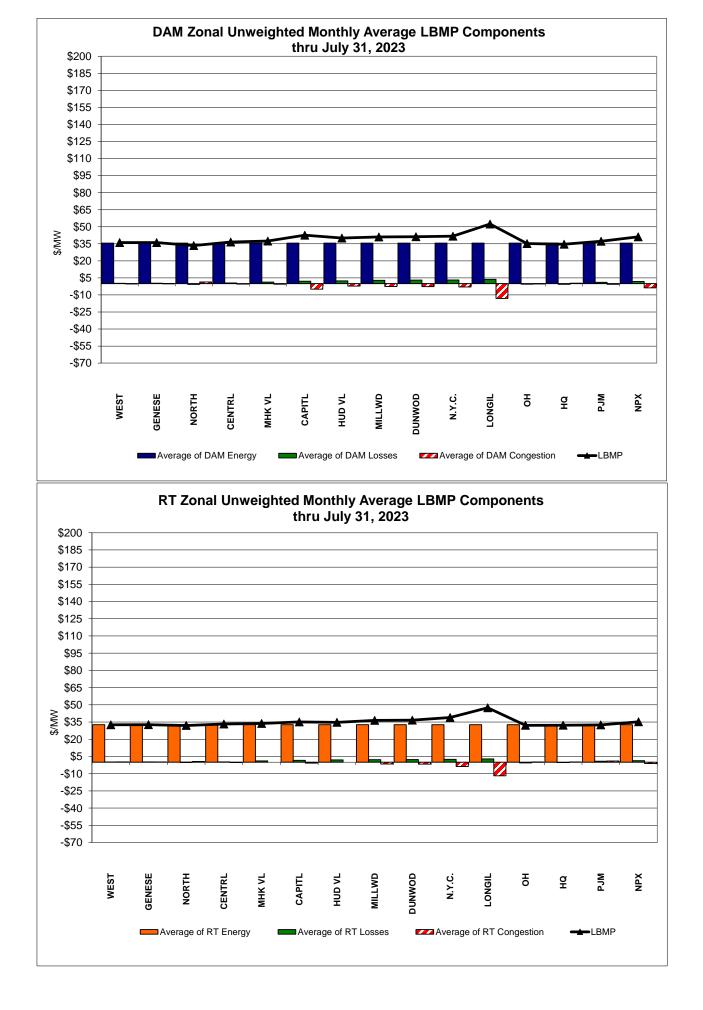






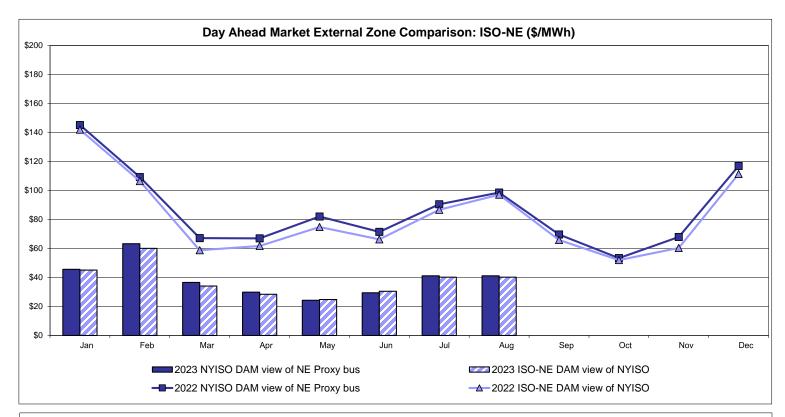


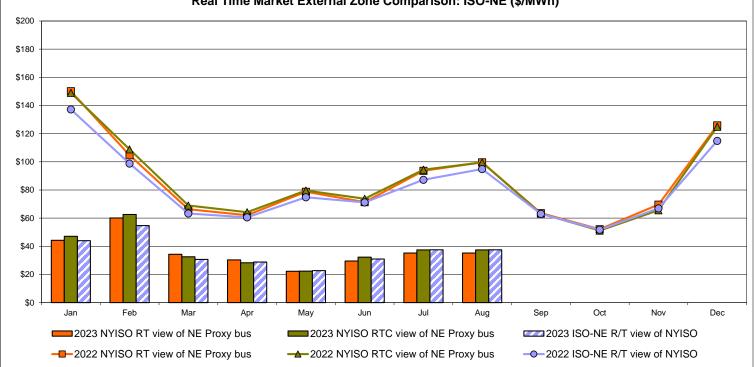
Market Mitigation and Analysis Prepared:8/9/2023 4:53 PM



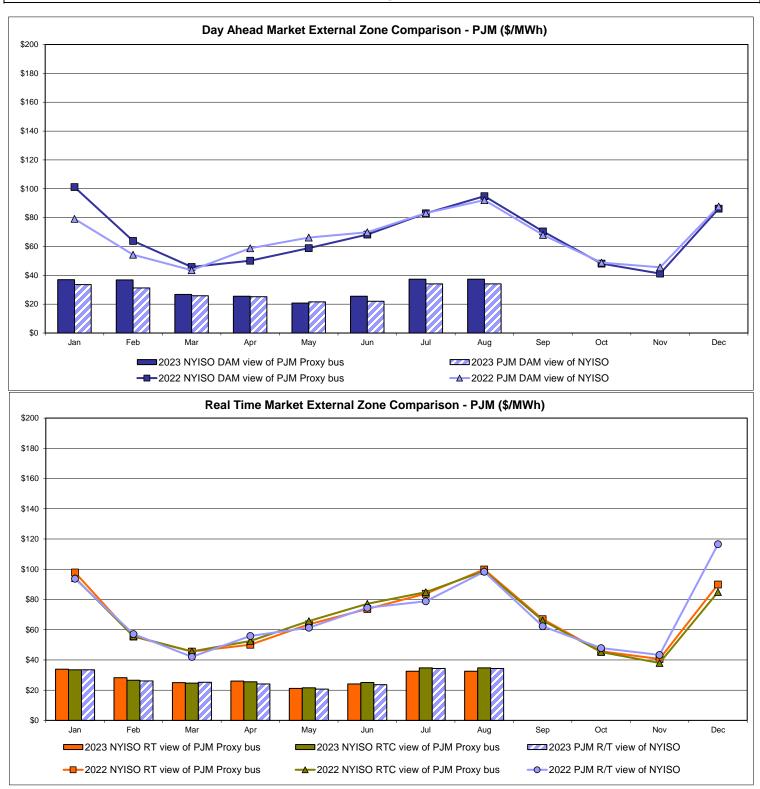
Market Mitigation and Analysis Prepared:8/9/2023 4:50 PM

External Comparison ISO-New England



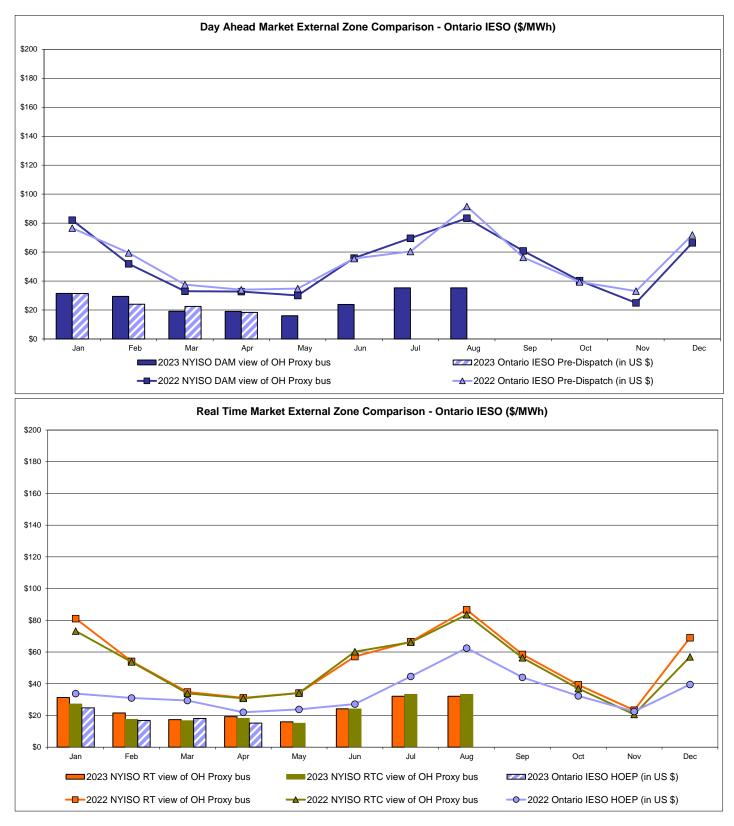


Real Time Market External Zone Comparison: ISO-NE (\$/MWh)

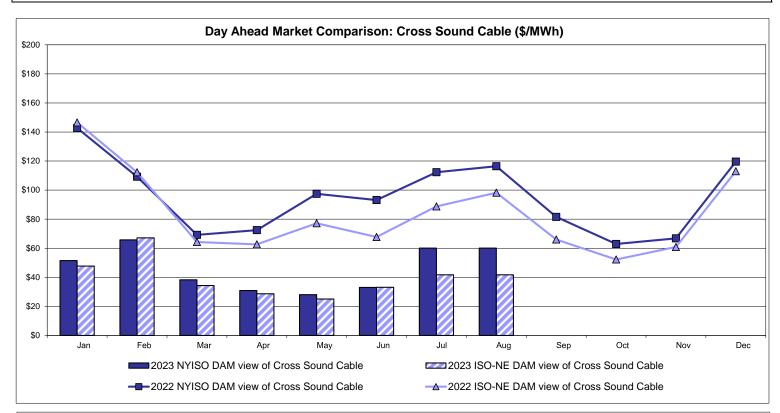


External Comparison PJM

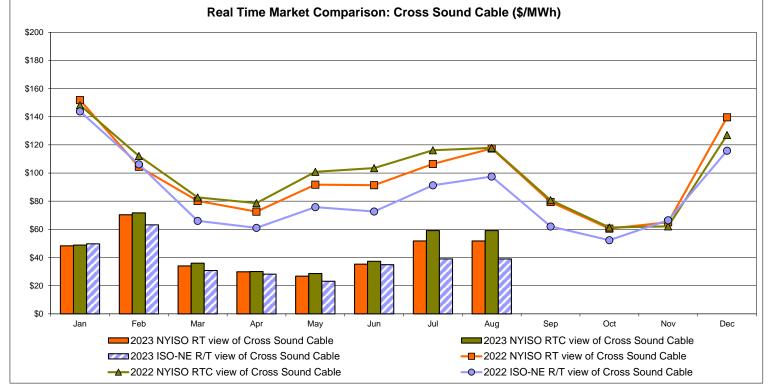
External Comparison Ontario IESO



Notes: Exchange factor used for July 2023 was to US HOEP: Hourly Ontario Energy Price Pre-Dispatch: Projected Energy Price



External Controllable Line: Cross Sound Cable (New England)

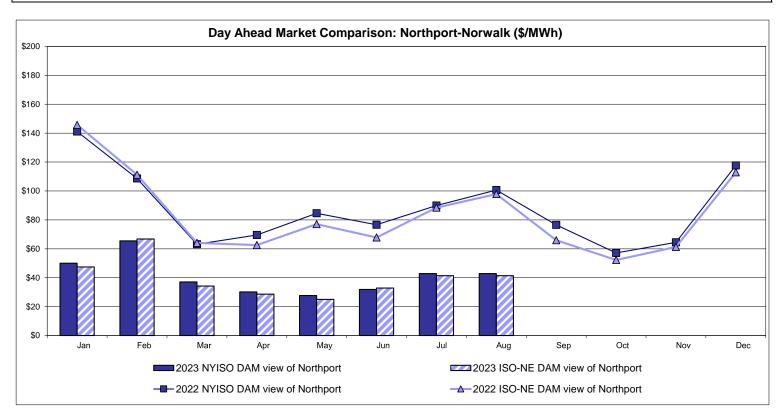


Note:

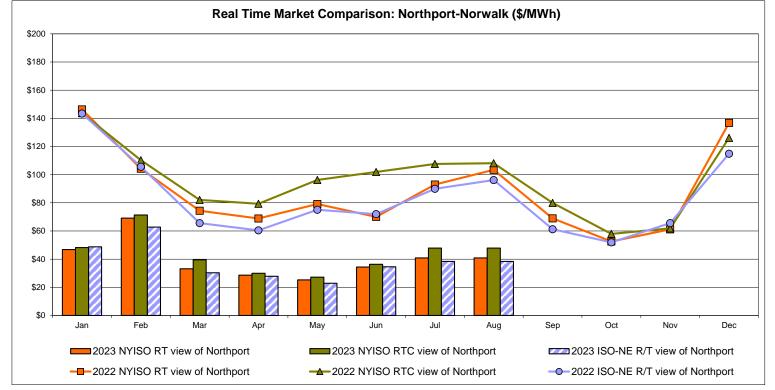
ISO-NE Forecast is an advisory posting @ 18:00 day before.

The DAM and R/T prices at the Shorham 13899 interface are used for ISO-NE.

The DAM and R/T prices at the CSC interface are used for NYISO.



External Controllable Line: Northport - Norwalk (New England)

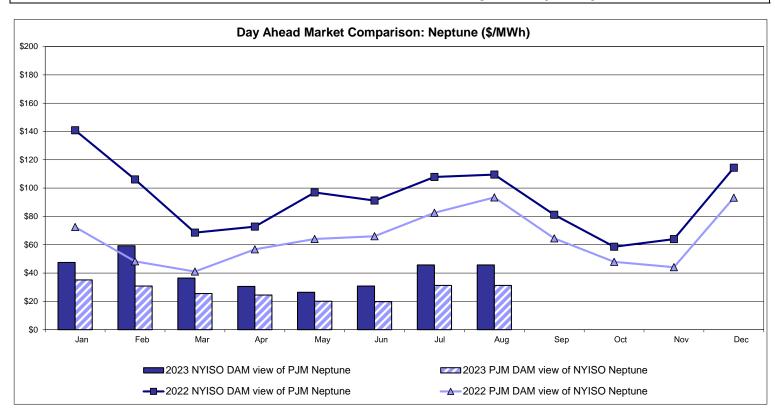


Note:

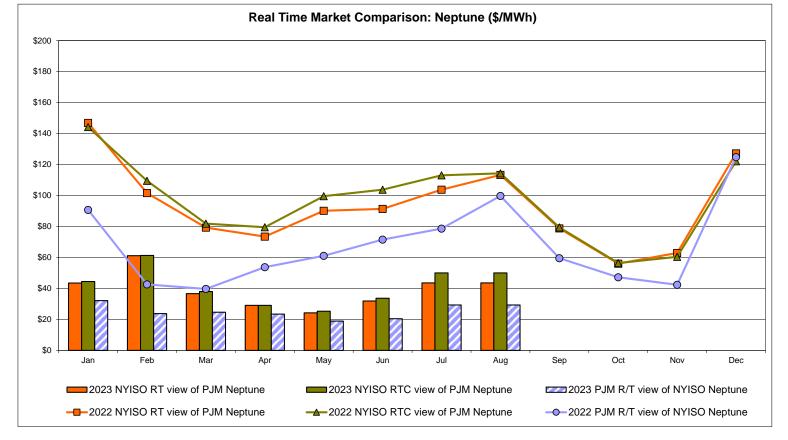
ISO-NE Forecast is an advisory posting @ 18:00 day before.

The DAM and R/T prices at the Northport 138 interface are used for ISO-NE.

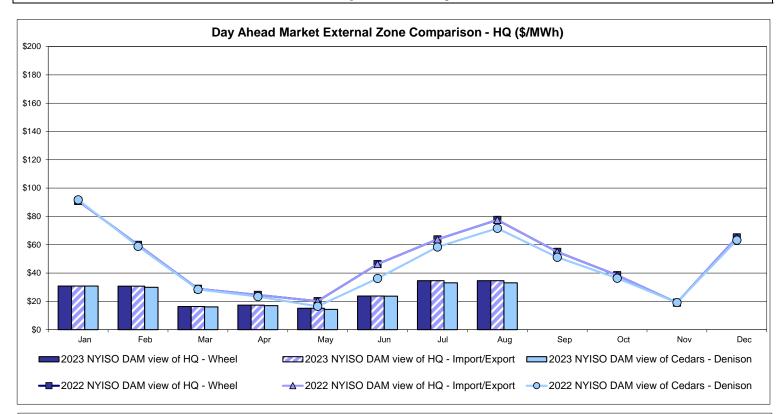
The DAM and R/T prices at the 1385 interface are used for NYISO.

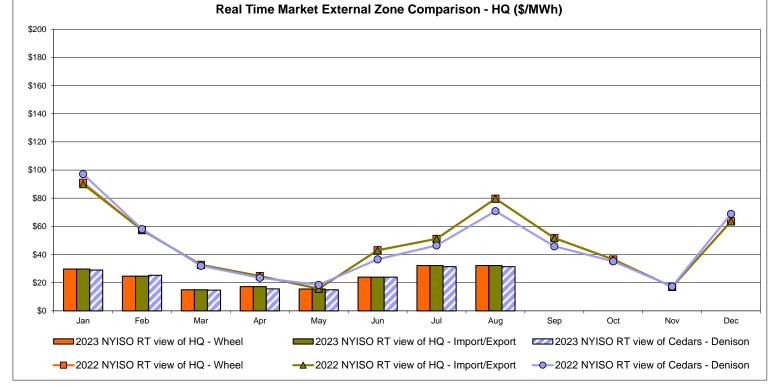


External Controllable Line: Neptune (PJM)



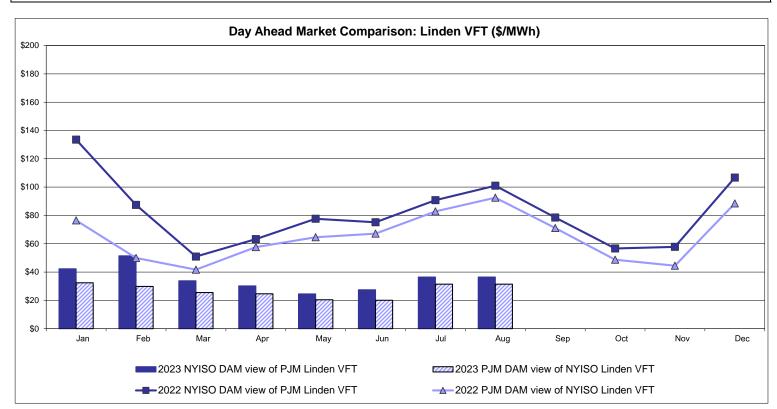
External Comparison Hydro-Quebec



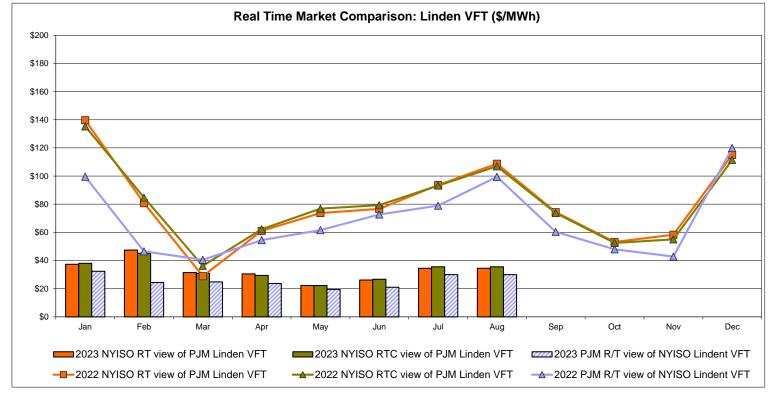


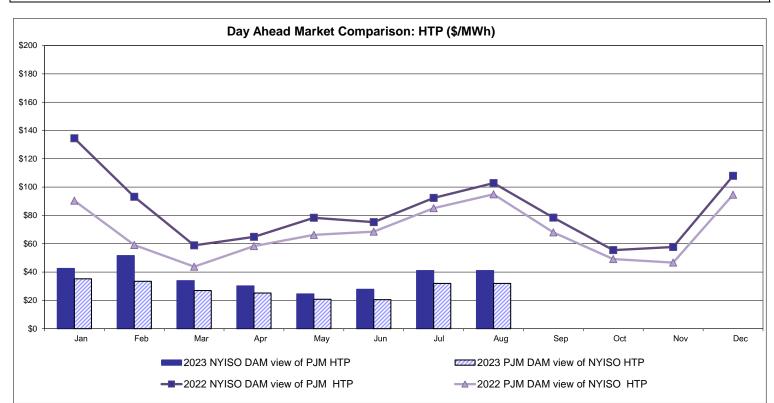
Note:

Hydro-Quebec Prices are unavailable.

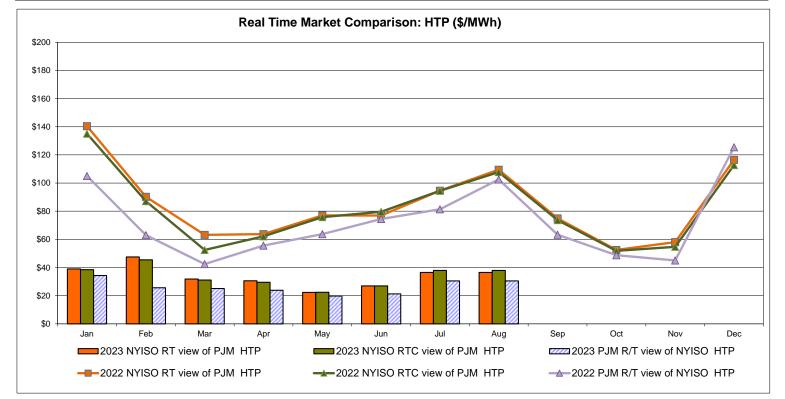


External Controllable Line: Linden VFT (PJM)





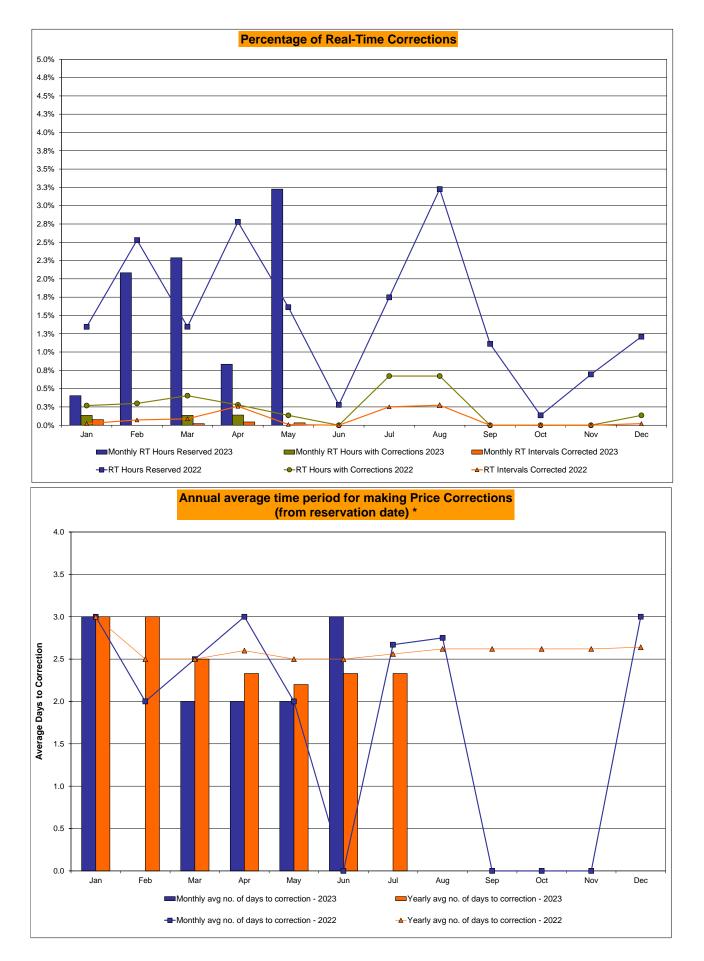
External Controllable Line: Hudson (PJM)

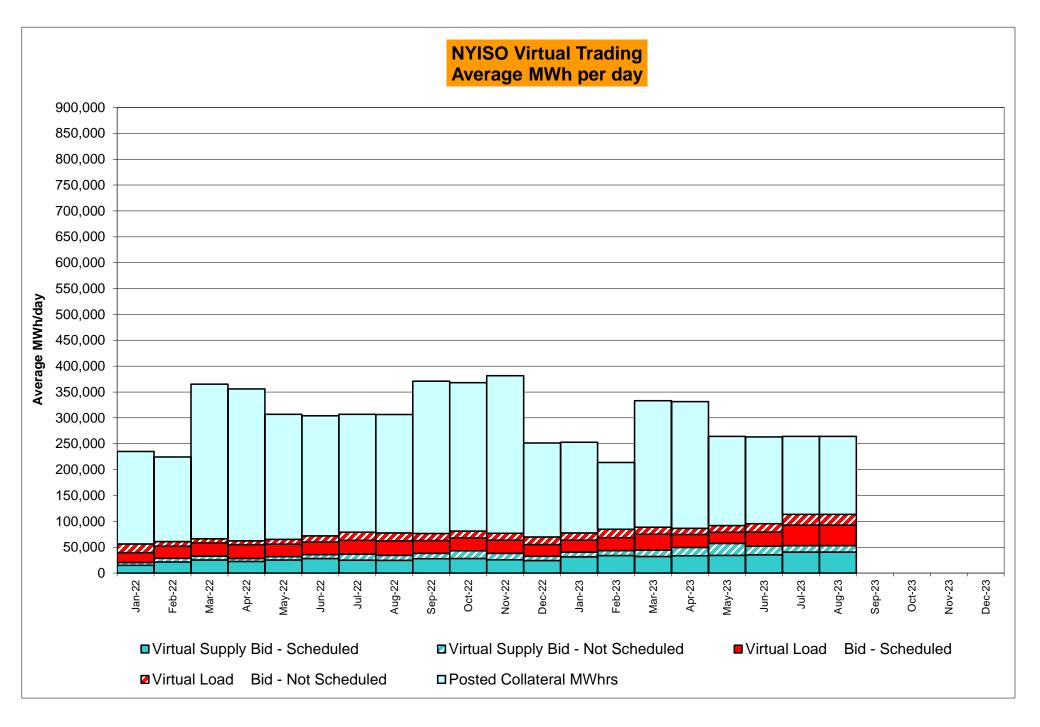


NYISO Real Time Price Correction Statistics


2023		January	February	March	<u>April</u>	May	<u>June</u>	July	August	September	<u>October</u>	November	December
Hour Corrections Number of hours with corrections	in the menth	1	0	1	1	0	#N/A	0					
Number of hours	in the month in the month	744	672	743	720	744	#N/A 720	744					
% of hours with corrections	in the month	0.13%	0.00%	0.13%	0.14%	0.00%	720 #N/A	0.00%					
% of hours with corrections Interval Corrections	year-to-date	0.13%	0.07%	0.09%	0.10%	0.08%	#N/A	#N/A					
Number of intervals corrected	in the month	7	0	2	4	3	0	0					
Number of intervals	in the month	9,082	8,373	9,171	8,890	9,160	8,797	288					
% of intervals corrected	in the month	0.08%	0.00%	0.02%	0.04%	0.03%	0.00%	0.00%					
% of intervals corrected	vear-to-date	0.08%	0.04%	0.03%	0.04%	0.04%	0.03%	0.03%					
Hours Reserved	Joan to date	0.0070	0.0170	010070	010170	010170	0.0070	0.0070					
Number of hours reserved	in the month	3	14	17	6	24	#N/A	0					
Number of hours	in the month	744	672	743	720	744	720	744					
% of hours reserved	in the month	0.40%	2.08%	2.29%	0.83%	3.23%	#N/A	0.00%					
% of hours reserved	year-to-date	0.40%	1.20%	1.57%	1.39%	1.77%	#N/A	#N/A					
Days to Correction *	year to date	0.4070	1.2070	1.07 /0	1.0070	1.7770	<i>#1</i> 1 <i>177</i>						
Avg. number of days to correction	in the month	3.00	0.00	2.00	2.00	2.00	3.00	0.00					
Avg. number of days to correction	year-to-date	3.00	3.00	2.50	2.33	2.20	2.33	2.33					
Days Without Corrections	your to duto	0.00	0.00	2.00	2.00	2.20	2.00	2.00					
Days without corrections	in the month	30	28	30	29	29	30	1					
Days without corrections	vear-to-date	30	58	88	117	146	176	177					
	•												
<u>2022</u>		January	February	March	<u>April</u>	<u>May</u>	<u>June</u>	July	<u>August</u>	<u>September</u>	<u>October</u>	November	December
Hour Corrections			<u> </u>										
Hour Corrections Number of hours with corrections	in the month	2	2	3	2	1	0	5	5	0	0	0	1
Hour Corrections Number of hours with corrections Number of hours	in the month	2 744	2 672	3 743	2 720	1 744	0 720	5 744	5 744	0 720	0 744	0 721	1 744
Hour Corrections Number of hours with corrections		2	2	3	2	1	0	5	5	0	0	0	1
Hour Corrections Number of hours with corrections Number of hours	in the month	2 744	2 672	3 743	2 720	1 744	0 720	5 744	5 744	0 720	0 744	0 721	1 744
Hour Corrections Number of hours with corrections Number of hours % of hours with corrections	in the month in the month	2 744 0.27%	2 672 0.30%	3 743 0.40%	2 720 0.28%	1 744 0.13%	0 720 0.00%	5 744 0.67%	5 744 0.67%	0 720 0.00%	0 744 0.00%	0 721 0.00%	1 744 0.13%
Hour Corrections Number of hours with corrections Number of hours % of hours with corrections % of hours with corrections	in the month in the month	2 744 0.27%	2 672 0.30%	3 743 0.40%	2 720 0.28%	1 744 0.13%	0 720 0.00%	5 744 0.67%	5 744 0.67%	0 720 0.00%	0 744 0.00%	0 721 0.00%	1 744 0.13%
Hour Corrections Number of hours with corrections Number of hours % of hours with corrections % of hours with corrections Interval Corrections	in the month in the month year-to-date	2 744 0.27% 0.27%	2 672 0.30% 0.28%	3 743 0.40% 0.32%	2 720 0.28% 0.31%	1 744 0.13% 0.28%	0 720 0.00% 0.23%	5 744 0.67% 0.29%	5 744 0.67% 0.34%	0 720 0.00% 0.31%	0 744 0.00% 0.27%	0 721 0.00% 0.25%	1 744 0.13% 0.24%
Hour Corrections Number of hours with corrections Number of hours % of hours with corrections % of hours with corrections Interval Corrections Number of intervals corrected	in the month in the month year-to-date in the month	2 744 0.27% 0.27% 2	2 672 0.30% 0.28%	3 743 0.40% 0.32% 8	2 720 0.28% 0.31% 23	1 744 0.13% 0.28%	0 720 0.00% 0.23% 0	5 744 0.67% 0.29% 23	5 744 0.67% 0.34% 25	0 720 0.00% 0.31% 0	0 744 0.00% 0.27% 0	0 721 0.00% 0.25% 0	1 744 0.13% 0.24% 2
Hour Corrections Number of hours with corrections Number of hours % of hours with corrections % of hours with corrections Interval Corrections Number of intervals corrected Number of intervals	in the month in the month year-to-date in the month in the month	2 744 0.27% 0.27% 2 9,258	2 672 0.30% 0.28% 6 8,338	3 743 0.40% 0.32% 8 9,118	2 720 0.28% 0.31% 23 8,908	1 744 0.13% 0.28% 1 9,181	0 720 0.00% 0.23% 0 8,864	5 744 0.67% 0.29% 23 9,140	5 744 0.67% 0.34% 25 9,145	0 720 0.00% 0.31% 0 8,825	0 744 0.00% 0.27% 0 9,097	0 721 0.00% 0.25% 0 8,857	1 744 0.13% <u>0.24%</u> 2 9,317
Hour Corrections Number of hours with corrections Number of hours % of hours with corrections % of hours with corrections Interval Corrections Number of intervals corrected Number of intervals % of intervals corrected	in the month in the month year-to-date in the month in the month in the month	2 744 0.27% 0.27% 2 9,258 0.02%	2 672 0.30% 0.28% 6 8,338 0.07%	3 743 0.40% 0.32% 8 9,118 0.09%	2 720 0.28% 0.31% 23 8,908 0.26%	1 744 0.13% 0.28% 1 9,181 0.01%	0 720 0.00% 0.23% 0 8,864 0.00%	5 744 0.67% 0.29% 23 9,140 0.25%	5 744 0.67% 0.34% 25 9,145 0.27%	0 720 0.00% 0.31% 0 8,825 0.00%	0 744 0.00% 0.27% 0 9,097 0.00%	0 721 0.00% 0.25% 0 8,857 0.00%	1 744 0.13% 0.24% 2 9,317 0.02%
Hour Corrections Number of hours with corrections Number of hours % of hours with corrections % of hours with corrections Interval Corrections Number of intervals corrected Number of intervals corrected % of intervals corrected % of intervals corrected	in the month in the month year-to-date in the month in the month in the month	2 744 0.27% 0.27% 2 9,258 0.02%	2 672 0.30% 0.28% 6 8,338 0.07%	3 743 0.40% 0.32% 8 9,118 0.09%	2 720 0.28% 0.31% 23 8,908 0.26%	1 744 0.13% 0.28% 1 9,181 0.01%	0 720 0.00% 0.23% 0 8,864 0.00%	5 744 0.67% 0.29% 23 9,140 0.25%	5 744 0.67% 0.34% 25 9,145 0.27%	0 720 0.00% 0.31% 0 8,825 0.00%	0 744 0.00% 0.27% 0 9,097 0.00%	0 721 0.00% 0.25% 0 8,857 0.00%	1 744 0.13% 0.24% 2 9,317 0.02%
Hour Corrections Number of hours with corrections Number of hours with corrections % of hours with corrections Interval Corrections Number of intervals corrected Number of intervals % of intervals corrected	in the month in the month year-to-date in the month in the month year-to-date	2 744 0.27% 0.27% 2 9,258 0.02% 0.02%	2 672 0.30% 0.28% 6 8,338 0.07% 0.05%	3 743 0.40% 0.32% 8 9,118 0.09% 0.06%	2 720 0.28% 0.31% 23 8,908 0.26% 0.11%	1 744 0.13% 0.28% 1 9,181 0.01% 0.09%	0 720 0.00% 0.23% 0 8,864 0.00% 0.07%	5 744 0.67% 0.29% 23 9,140 0.25% 0.10%	5 744 0.67% 0.34% 25 9,145 0.27% 0.12%	0 720 0.00% 0.31% 0 8,825 0.00% 0.11%	0 744 0.00% 0.27% 9,097 0.00% 0.10%	0 721 0.00% 0.25% 0 8,857 0.00% 0.09%	1 744 0.13% <u>0.24%</u> 2 9,317 0.02% 0.08%
Hour Corrections Number of hours with corrections Number of hours with corrections % of hours with corrections Interval Corrections Number of intervals corrected Number of intervals corrected % of intervals corrected Mumber of hours reserved	in the month in the month year-to-date in the month in the month year-to-date in the month	2 744 0.27% 0.27% 2 9,258 0.02% 0.02% 10	2 672 0.30% 0.28% 6 8,338 0.07% 0.05% 17	3 743 0.40% 0.32% 8 9,118 0.09% 0.06% 10	2 720 0.28% 0.31% 23 8,908 0.26% 0.11% 20	1 744 0.13% 0.28% 1 9,181 0.01% 0.09% 12	0 720 0.00% 0.23% 0 8,864 0.00% 0.07% 2	5 744 0.67% 0.29% 23 9,140 0.25% 0.10% 13	5 744 0.67% 0.34% 25 9,145 0.27% 0.12% 24	0 720 0.00% 0.31% 0 8,825 0.00% 0.11% 8	0 744 0.00% 0.27% 9,097 0.00% 0.10% 1	0 721 0.00% 0.25% 0 8,857 0.00% 0.09% 5	1 744 0.13% 0.24% 2 9,317 0.02% 0.08% 9
Hour Corrections Number of hours with corrections Number of hours with corrections % of hours with corrections Interval Corrections Number of intervals corrected Number of intervals corrected % of intervals corrected % of intervals corrected % of intervals corrected % of intervals corrected Mumber of hours reserved Number of hours	in the month in the month year-to-date in the month in the month year-to-date in the month in the month in the month	2 744 0.27% 0.27% 2 9,258 0.02% 0.02% 10 744	2 672 0.30% 0.28% 6 8,338 0.07% 0.05% 17 672	3 743 0.40% 0.32% 8 9,118 0.09% 0.06% 10 743 1.35%	2 720 0.28% 0.31% 23 8,908 0.26% 0.11% 20 720	1 744 0.13% 0.28% 1 9,181 0.01% 0.09% 12 744	0 720 0.00% 0.23% 0 8,864 0.00% 0.07% 2 720	5 744 0.67% 0.29% 23 9,140 0.25% 0.10% 13 744	5 744 0.67% 0.34% 25 9,145 0.27% 0.12% 24 744	0 720 0.00% 0.31% 0 8,825 0.00% 0.11% 8 720	0 744 0.00% 0.27% 9,097 0.00% 0.10% 1 744	0 721 0.00% 0.25% 0 8,857 0.00% 0.09% 5 721	1 744 0.13% 0.24% 2 9,317 0.02% 0.08% 9 744
Hour Corrections Number of hours with corrections Number of hours with corrections % of hours with corrections Mumber of intervals corrected Number of intervals corrected % of intervals corrected % of intervals corrected % of intervals corrected % of intervals corrected Mumber of hours reserved Number of hours reserved Number of hours % of hours reserved	in the month in the month year-to-date in the month in the month year-to-date in the month in the month in the month in the month	2 744 0.27% 0.27% 2 9,258 0.02% 0.02% 10 744 1.34%	2 672 0.30% 0.28% 6 8,338 0.07% 0.05% 17 672 2.53%	3 743 0.40% 0.32% 8 9,118 0.09% 0.06% 10 743	2 720 0.28% 0.31% 23 8,908 0.26% 0.11% 20 720 2.78%	1 744 0.13% 0.28% 1 9,181 0.01% 0.09% 12 744 1.61%	0 720 0.00% 0.23% 0 8,864 0.00% 0.07% 2 720 0.28%	5 744 0.67% 0.29% 23 9,140 0.25% 0.10% 13 744 1.75%	5 744 0.67% 0.34% 25 9,145 0.27% 0.12% 24 744 3.23%	0 720 0.00% 0.31% 0 8,825 0.00% 0.11% 8 720 1.11%	0 744 0.00% 0.27% 0 9,097 0.00% 0.10% 1 744 0.13%	0 721 0.00% 0.25% 0 8,857 0.00% 0.09% 5 721 0.69%	1 744 0.13% 0.24% 2 9,317 0.02% 0.08% 9 744 1.21%
Hour Corrections Number of hours with corrections Number of hours with corrections % of hours with corrections Mumber of intervals corrected Number of intervals corrected % of intervals corrected Mumber of hours reserved Number of hours reserved % of hours reserved % of hours reserved % of hours reserved	in the month in the month year-to-date in the month in the month year-to-date in the month in the month in the month in the month	2 744 0.27% 0.27% 2 9,258 0.02% 0.02% 10 744 1.34%	2 672 0.30% 0.28% 6 8,338 0.07% 0.05% 17 672 2.53%	3 743 0.40% 0.32% 8 9,118 0.09% 0.06% 10 743 1.35%	2 720 0.28% 0.31% 23 8,908 0.26% 0.11% 20 720 2.78%	1 744 0.13% 0.28% 1 9,181 0.01% 0.09% 12 744 1.61%	0 720 0.00% 0.23% 0 8,864 0.00% 0.07% 2 720 0.28%	5 744 0.67% 0.29% 23 9,140 0.25% 0.10% 13 744 1.75%	5 744 0.67% 0.34% 25 9,145 0.27% 0.12% 24 744 3.23%	0 720 0.00% 0.31% 0 8,825 0.00% 0.11% 8 720 1.11%	0 744 0.00% 0.27% 0 9,097 0.00% 0.10% 1 744 0.13%	0 721 0.00% 0.25% 0 8,857 0.00% 0.09% 5 721 0.69%	1 744 0.13% 0.24% 2 9,317 0.02% 0.08% 9 744 1.21%
Hour Corrections Number of hours with corrections Number of hours with corrections % of hours with corrections Mumber of intervals corrected Number of intervals corrected % of intervals corrected Number of hours reserved Number of hours reserved % of hours reserved	in the month in the month year-to-date in the month in the month year-to-date in the month in the month in the month year-to-date	2 744 0.27% 0.27% 2 9,258 0.02% 0.02% 10 744 1.34% 1.34%	2 672 0.30% 0.28% 6 8,338 0.07% 0.05% 17 672 2.53% 1.91%	3 743 0.40% 0.32% 8 9,118 0.09% 0.06% 10 743 1.35% 1.71%	2 720 0.28% 0.31% 23 8,908 0.26% 0.11% 20 720 2.78% 1.98%	1 744 0.13% 0.28% 1 9,181 0.01% 0.09% 12 744 1.61% 1.90%	0 720 0.00% 0.23% 0 8,864 0.00% 0.07% 2 720 0.28% 1.63%	5 744 0.67% 0.29% 23 9,140 0.25% 0.10% 13 744 1.75% 1.65%	5 744 0.67% 0.34% 25 9,145 0.27% 0.12% 24 744 3.23% 1.85%	0 720 0.00% 0.31% 0 8,825 0.00% 0.11% 8 720 1.11% 1.77%	0 744 0.00% 0.27% 0 9,097 0.00% 0.10% 1 744 0.13% 1.60%	0 721 0.00% 0.25% 0 8,857 0.00% 0.09% 5 721 0.69% 1.52%	1 744 0.13% 0.24% 2 9,317 0.02% 0.08% 9 744 1.21% 1.50%
Hour Corrections Number of hours with corrections Number of hours with corrections % of hours with corrections Mumber of intervals corrected Number of intervals corrected % of intervals corrected Number of hours reserved Number of hours reserved % of hours reserved	in the month in the month year-to-date in the month in the month year-to-date in the month in the month in the month year-to-date in the month	2 744 0.27% 0.27% 2 9,258 0.02% 0.02% 10 744 1.34% 1.34% 3.00	2 672 0.30% 0.28% 6 8,338 0.07% 0.05% 17 672 2.53% 1.91% 2.00	3 743 0.40% 0.32% 8 9,118 0.09% 0.06% 10 743 1.35% 1.71% 2.50	2 720 0.28% 0.31% 23 8,908 0.26% 0.11% 20 720 2.78% 1.98% 3.00	1 744 0.13% 0.28% 1 9,181 0.01% 0.09% 12 744 1.61% 1.90% 2.00	0 720 0.00% 0.23% 0 8,864 0.00% 0.07% 2 720 0.28% 1.63% 0.00	5 744 0.67% 0.29% 23 9,140 0.25% 0.10% 13 744 1.75% 1.65% 2.67	5 744 0.67% 0.34% 25 9,145 0.27% 0.12% 24 744 3.23% 1.85% 2.75	0 720 0.00% 0.31% 0 8,825 0.00% 0.11% 8 720 1.11% 1.77% 0.00	0 744 0.00% 0.27% 0 9,097 0.00% 0.10% 1 744 0.13% 1.60% 0.00	0 721 0.00% 0.25% 0 8,857 0.00% 0.09% 5 721 0.69% 1.52% 0.00	1 744 0.13% 0.24% 2 9,317 0.02% 0.08% 9 744 1.21% 1.50% 3.00
Hour Corrections Number of hours with corrections Number of hours % of hours with corrections % of hours with corrections Interval Corrections Number of intervals corrected Number of intervals corrected % of intervals corrected % of intervals corrected % of intervals corrected Mumber of hours reserved Number of hours reserved % o	in the month in the month year-to-date in the month in the month year-to-date in the month in the month in the month year-to-date in the month	2 744 0.27% 0.27% 2 9,258 0.02% 0.02% 10 744 1.34% 1.34% 3.00	2 672 0.30% 0.28% 6 8,338 0.07% 0.05% 17 672 2.53% 1.91% 2.00	3 743 0.40% 0.32% 8 9,118 0.09% 0.06% 10 743 1.35% 1.71% 2.50	2 720 0.28% 0.31% 23 8,908 0.26% 0.11% 20 720 2.78% 1.98% 3.00	1 744 0.13% 0.28% 1 9,181 0.01% 0.09% 12 744 1.61% 1.90% 2.00	0 720 0.00% 0.23% 0 8,864 0.00% 0.07% 2 720 0.28% 1.63% 0.00	5 744 0.67% 0.29% 23 9,140 0.25% 0.10% 13 744 1.75% 1.65% 2.67	5 744 0.67% 0.34% 25 9,145 0.27% 0.12% 24 744 3.23% 1.85% 2.75	0 720 0.00% 0.31% 0 8,825 0.00% 0.11% 8 720 1.11% 1.77% 0.00	0 744 0.00% 0.27% 0 9,097 0.00% 0.10% 1 744 0.13% 1.60% 0.00	0 721 0.00% 0.25% 0 8,857 0.00% 0.09% 5 721 0.69% 1.52% 0.00	1 744 0.13% 0.24% 2 9,317 0.02% 0.08% 9 744 1.21% 1.50% 3.00
Hour Corrections Number of hours with corrections Number of hours % of hours with corrections % of hours with corrections Interval Corrections Number of intervals corrected Number of intervals corrected % of intervals corrected % of intervals corrected % of intervals corrected Mumber of hours reserved Number of hours reserved % of hours reserved Days to Correction * Avg. number of days to correction Avg. number of days to correction Days Without Corrections	in the month in the month year-to-date in the month in the month year-to-date in the month in the month in the month year-to-date in the month year-to-date	2 744 0.27% 0.27% 2 9,258 0.02% 0.02% 10 744 1.34% 1.34% 3.00 3.00	2 672 0.30% 0.28% 6 8,338 0.07% 0.05% 17 672 2.53% 1.91% 2.00 2.50	3 743 0.40% 0.32% 8 9,118 0.09% 0.06% 10 743 1.35% 1.71% 2.50 2.50 2.50	2 720 0.28% 0.31% 23 8,908 0.26% 0.11% 20 720 2.78% 1.98% 3.00 2.60	1 744 0.13% 0.28% 1 9,181 0.01% 0.09% 12 744 1.61% 1.90% 2.00 2.50	0 720 0.00% 0.23% 0 8,864 0.00% 0.07% 2 720 0.28% 1.63% 0.00 2.50	5 744 0.67% 0.29% 23 9,140 0.25% 0.10% 13 744 1.75% 1.65% 2.67 2.56	5 744 0.67% 0.34% 25 9,145 0.27% 0.12% 24 744 3.23% 1.85% 2.75 2.62	0 720 0.00% 0.31% 0 8,825 0.00% 0.11% 8 720 1.11% 1.77% 0.00 2.62	0 744 0.00% 0.27% 9,097 0.00% 0.10% 1 744 0.13% 1.60% 0.00 2.62	0 721 0.00% 0.25% 0 8,857 0.00% 0.09% 5 721 0.69% 1.52% 0.00 2.62	1 744 0.13% 0.24% 2 9,317 0.02% 0.08% 9 744 1.21% 1.50% 3.00 2.64

*Calendar days from reservation date; for June 2018 forward, business days from market date





NYISO Average Cost/MWh (Energy and Ancillary Services) *												
			<u>from t</u>	he LBMP (Customer	point of v	<u>iew</u>					
2023	<u>January</u>	<u>February</u>	<u>March</u>	<u>April</u>	May	<u>June</u>	<u>July</u>	<u>August</u>	<u>September</u>	<u>October</u>	<u>November</u>	December
LBMP	42.10	55.47	31.11	28.07	23.13	29.85	45.70					
NTAC	2.82	1.15	1.39	1.72	1.38	1.62	1.79					
Reserve	0.72	0.90	0.73	0.85	0.81	0.69	0.76					
Regulation	0.09	0.13	0.13	0.15	0.12	0.10	0.10					
NYISO Cost of Operations	0.77	0.77	0.77	0.78	0.78	0.78	0.80					
FERC Fee Recovery	0.08	0.09	0.09	0.10	0.10	0.09	0.06					
Uplift	(0.38)	(0.27)	(0.00)	(0.34)	(0.13)	0.09	(0.43)					
Uplift: Local Reliability Share	0.03	0.03	0.09	0.04	0.07	0.35	0.20					
Uplift: Statewide Share	(0.41)	(0.30)	(0.10)	(0.38)	(0.20)	(0.26)	(0.62)					
Voltage Support and Black Start	0.42	0.42	0.43	0.43	0.43	0.43	0.44					
Avg Monthly Cost	46.56	58.58	34.58	31.67	26.55	33.60	49.17					
Avg YTD Cost	46.64	52.36	46.65	43.45	40.45	39.27	41.18					
TSA \$ per NYC MWh	0.00	0.00	0.00	0.00	0.00	0.08	0.74					
2022	January	February	March	<u>April</u>	<u>May</u>	June	<u>July</u>	<u>August</u>	<u>September</u>	October	November	December
LBMP	134.79	94.06	56.78	56.46	70.60	76.72	99.47	108.85	78.91	53.11	52.47	110.17
NTAC	1.43	0.95	1.48	1.17	2.46	2.07	3.65	1.69	1.44	3.21	3.91	2.23
Reserve	1.26	1.21	0.83	0.81	0.74	0.66	0.87	0.65	0.86	1.02	0.89	0.49
Regulation	0.27	0.19	0.17	0.12	0.13	0.15	0.12	0.13	0.18	0.18	0.15	0.12
NYISO Cost of Operations	0.73	0.72	0.74	0.74	0.74	0.75	0.76	0.76	0.76	0.73	0.74	0.73
FERC Fee Recovery	0.07	0.08	0.09	0.10	0.09	0.08	0.06	0.06	0.09	0.10	0.09	0.08
Uplift	(1.50)	(1.73)	(0.09)	(0.36)	(0.05)	(0.61)	(1.58)	(1.91)	(0.78)	(0.45)	(0.68)	(0.77)
Uplift: Local Reliability Share	0.09	0.04	0.27	0.43	0.60	0.46	0.54	0.47	0.39	0.27	0.06	0.25
Uplift: Statewide Share	(1.59)	(1.77)	(0.36)	(0.79)	(0.65)	(1.07)	(2.12)	(2.38)	(1.18)	(0.72)	(0.74)	(1.02)
Voltage Support and Black Start	0.42	0.41	0.43	0.43	0.43	0.43	0.43	0.43	0.44	0.42	0.42	0.42
Avg Monthly Cost	137.41	95.82	60.34	59.38	75.07	80.17	103.73	110.61	81.81	58.26	57.91	113.40
Avg YTD Cost	137.49	118.36	100.65	91.92	88.82	87.37	90.31	93.42	92.27	89.47	86.97	89.23
TSA \$ per NYC MWh	0.00	2.98	0.00	0.00	0.11	0.00	3.98	1.70	0.06	0.00	0.00	0.01



DAM Contract Balancing amounts are for payments made to generating units to make them whole for being dispatched below their Day-Ahead schedule, as a result of out-of-merit dispatches. DAM Bid Production Cost Guarantees for Virtual Transactions are included in the chart and are shown from the inception of Virtual Transactions. These values are small and cannot be identified on the chart. DAM residuals consist of both energy and loss revenue collections and payments. By design, there is a net over collection of revenues due to the difference between the marginal losses paid to generation and the average losses charged to loads. **NYISO Markets Transactions**

2023	<u>January</u>	February	March	<u>April</u>	May	June	July
Day Ahead Market MWh	13,662,137	12,355,489	12,651,083	11,058,870	11,601,426	12,934,709	16,199,282
DAM LSE Internal LBMP Energy Sales	55%	55%	56%	55%	55%	57%	63%
DAM External TC LBMP Energy Sales	7%	7%	4%	4%	4%	6%	4%
DAM Bilateral - Internal Bilaterals	28%	29%	30%	30%	31%	29%	25%
DAM Bilateral - Importl/Non-LBMP Market Bilaterals	5%	5%	6%	6%	6%	6%	5%
DAM Bilateral - Export/Non-LBMP Market Bilaterals	2%	2%	2%	2%	2%	2%	1%
DAM Bilateral - Wheel Through Bilaterals	3%	2%	2%	2%	2%	2%	2%
Balancing Energy Market MWh	328,840	397,488	420,170	303,381	-77,279	-40,037	235,270
Balancing Energy LSE Internal LBMP Energy Sales	65%	38%	53%	43%	-157%	37%	118%
Balancing Energy External TC LBMP Energy Sales	68%	68%	58%	69%	223%	143%	47%
Balancing Energy Bilateral - Internal Bilaterals	2%	1%	2%	-1%	-5%	28%	5%
Balancing Energy Bilateral - Importl/Non-LBMP Market Bilaterals	0%	0%	0%	0%	7%	0%	0%
Balancing Energy Bilateral - Export/Non-LBMP Market Bilaterals	7%	6%	6%	5%	10%	18%	5%
Balancing Energy Bilateral - Wheel Through Bilaterals	-43%	-13%	-18%	-16%	-178%	-326%	-75%
Transactions Summary							
LBMP	63%	63%	62%	61%	60%	63%	69%
Internal Bilaterals	28%	28%	29%	29%	31%	29%	25%
Import Bilaterals	5%	5%	6%	6%	6%	6%	4%
Export Bilaterals	2%	2%	2%	3%	2%	2%	1%
Wheels Through	2%	1%	1%	2%	1%	0%	0%
Market Share of Total Load							
Day Ahead Market	97.6%	96.9%	96.8%	97.3%	100.7%	100.3%	98.6%
Balancing Energy +	2.4%	3.1%	3.2%	2.7%	-0.7%	-0.3%	1.4%
Total MWH	13,990,977	12,752,977	13,071,253	11,362,252	11,524,147	12,894,671	16,434,552
Average Daily Energy Sendout/Month GWh	410	408	387	349	350	401	503

2022	January	February	March	<u>April</u>	May	June	July	August	September	October	November	December
Day Ahead Market MWh	14,327,101	12,477,485	12,137,757	10,992,578	12,176,102	12,945,740	15,905,937	15,770,210	12,467,212	11,527,745	11,952,855	13,768,799
DAM LSE Internal LBMP Energy Sales	57%	56%	59%	56%	55%	60%	64%	63%	62%	58%	56%	56%
DAM External TC LBMP Energy Sales	7%	8%	3%	5%	6%	3%	3%	3%	2%	3%	4%	6%
DAM Bilateral - Internal Bilaterals	28%	28%	29%	31%	31%	29%	26%	26%	27%	30%	31%	29%
DAM Bilateral - Importl/Non-LBMP Market Bilaterals	4%	4%	4%	5%	4%	4%	4%	5%	6%	5%	5%	5%
DAM Bilateral - Export/Non-LBMP Market Bilaterals	2%	2%	2%	2%	2%	2%	1%	1%	2%	2%	2%	2%
DAM Bilateral - Wheel Through Bilaterals	2%	2%	2%	2%	2%	2%	2%	2%	2%	2%	2%	2%
Balancing Energy Market MWh	942,823	742,449	758,386	772,666	378,503	464,231	567,602	785,464	361,883	379,932	519,117	528,939
Balancing Energy LSE Internal LBMP Energy Sales	88%	83%	76%	60%	65%	66%	72%	86%	66%	45%	38%	45%
Balancing Energy External TC LBMP Energy Sales	16%	19%	24%	33%	32%	36%	23%	14%	34%	55%	58%	56%
Balancing Energy Bilateral - Internal Bilaterals	1%	2%	2%	0%	5%	2%	1%	0%	1%	0%	2%	2%
Balancing Energy Bilateral - Importl/Non-LBMP Market Bilaterals	0%	0%	0%	0%	2%	2%	2%	0%	0%	0%	0%	0%
Balancing Energy Bilateral - Export/Non-LBMP Market Bilaterals	4%	9%	8%	7%	9%	8%	6%	3%	5%	7%	7%	5%
Balancing Energy Bilateral - Wheel Through Bilaterals	-9%	-13%	-10%	-1%	-12%	-14%	-4%	-3%	-5%	-7%	-5%	-8%
Transactions Summary												
LBMP	67%	66%	65%	62%	63%	64%	68%	68%	65%	62%	62%	64%
Internal Bilaterals	26%	27%	27%	29%	30%	28%	25%	25%	27%	29%	29%	28%
Import Bilaterals	3%	4%	4%	4%	4%	4%	3%	4%	6%	5%	5%	5%
Export Bilaterals	2%	2%	2%	2%	2%	2%	2%	1%	2%	2%	2%	2%
Wheels Through	1%	1%	2%	2%	2%	2%	1%	1%	2%	1%	2%	2%
Market Share of Total Load												
Day Ahead Market	93.8%	94.4%	94.1%	93.4%	97.0%	96.5%	96.6%	95.3%	97.2%	96.8%	95.8%	96.3%
Balancing Energy +	6.2%	5.6%	5.9%	6.6%	3.0%	3.5%	3.4%	4.7%	2.8%	3.2%	4.2%	3.7%
Total MWH	15,269,924	13,219,933	12,896,143	11,765,244	12,554,605	13,409,971	16,473,538	16,555,674	12,829,095	11,907,677	12,471,972	14,297,738
Average Daily Energy Sendout/Month GWh	451	429	390	359	372	422	509	514	411	359	382	421

+ Balancing Energy: Load(MW) purchased at Real Time LBMP.

* The signs for the detail section intuitively reflect the direction of power flow eliminating the use of double negatives when Balancing Energy is negative.

Notes: Percent totals may not equal 100% due to rounding. Virtual Transactions are not reflected in this chart.

August September

October November December

Market Mitigation and Analysis Prepared: 8/9/2023 4:57 PM


NYISO Markets 2023 Energy Statistics

	<u>January</u>	February	March	<u>April</u>	May	June	July	August September	October November December	<u>.</u>
DAY AHEAD LBMP										
Price *	\$40.60	\$47.82	\$29.84	\$26.91	\$22.41	\$27.67	\$41.75			
Standard Deviation	\$10.32	\$47.20	\$7.42	\$6.50	\$6.46	\$9.25	\$24.21			
Load Weighted Price **	\$41.37	\$50.55	\$30.37	\$27.38	\$23.02	\$28.99	\$44.71			
RTC LBMP										
Price *	\$38.28	\$42.67	\$28.02	\$26.93	\$21.13	\$27.94	\$40.11			
Standard Deviation	\$31.37	\$39.75	\$11.53	\$9.23	\$7.61	\$12.06	\$25.96			
Load Weighted Price **	\$39.04	\$44.80	\$28.49	\$27.39	\$21.62	\$29.24	\$42.24			
REAL TIME LBMP										
Price *	\$38.76	\$43.99	\$28.15	\$27.41	\$20.76	\$27.44	\$37.88			
Standard Deviation	\$45.06	\$43.54	\$15.02	\$13.08	\$9.13	\$12.38	\$23.42			
Load Weighted Price **	\$39.68	\$46.75	\$28.72	\$27.97	\$21.27	\$28.66	\$39.88			
Average Daily Energy Sendout/Month GWh	410	408	387	349	350	401	503			

NYISO Markets 2022 Energy Statistics

	<u>January</u>	<u>February</u>	March	<u>April</u>	May	June	<u>July</u>	<u>August</u>	<u>September</u>	<u>October</u>	November	December
DAY AHEAD LBMP												
Price *	\$124.39	\$85.98	\$52.41	\$55.23	\$66.11	\$72.43	\$90.42	\$100.71	\$74.23	\$51.77	\$49.08	\$98.20
Standard Deviation	\$51.94	\$39.56	\$18.64	\$11.05	\$21.60	\$19.84	\$40.00	\$33.52	\$22.13	\$11.85	\$20.31	\$64.21
Load Weighted Price **	\$128.16	\$88.17	\$53.69	\$55.96	\$69.05	\$75.15	\$96.74	\$105.93	\$77.41	\$52.79	\$50.77	\$101.90
RTC LBMP												
Price *	\$127.16	\$85.48	\$57.58	\$57.33	\$68.27	\$78.66	\$92.25	\$104.69	\$70.59	\$48.87	\$45.91	\$109.15
Standard Deviation	\$77.62	\$55.20	\$38.62	\$21.09	\$42.87	\$49.85	\$49.28	\$51.96	\$28.06	\$13.16	\$24.06	\$190.04
Load Weighted Price **	\$130.45	\$88.33	\$59.03	\$58.49	\$72.67	\$82.33	\$98.61	\$111.42	\$73.81	\$49.76	\$47.58	\$115.16
<u>REAL TIME LBMP</u>												
Price *	\$130.43	\$83.85	\$57.00	\$54.45	\$65.07	\$74.01	\$90.23	\$105.61	\$71.11	\$49.26	\$48.62	\$114.54
Standard Deviation	\$93.35	\$57.99	\$44.52	\$20.46	\$33.01	\$41.27	\$54.20	\$69.83	\$30.72	\$17.89	\$37.20	\$216.43
Load Weighted Price **	\$133.98	\$86.99	\$58.64	\$55.57	\$68.60	\$77.40	\$96.79	\$113.16	\$74.57	\$50.30	\$50.78	\$122.49
Average Daily Energy Sendout/Month GWh	451	429	390	359	372	422	509	514	411	359	382	421

* Average zonal load weighted prices.
** Average zonal load weighted prices, load weighted in each hour.





July 2023 Zonal LBMP Statistics for NYISO (\$/MWh)


	WEST <u>Zone A</u>	GENESEE Zone B	NORTH <u>Zone D</u>	CENTRAL Zone C	MOHAWK VALLEY <u>Zone E</u>	CAPITAL Zone F	HUDSON VALLEY <u>Zone G</u>	MILLWOOD <u>Zone H</u>	DUNWOODIE <u>Zone I</u>	NEW YORK CITY <u>Zone J</u>	LONG ISLAND <u>Zone K</u>
DAY AHEAD LBMP	00 0 7	00 0 7	00.40	00 5 4	07.44	10 57	40.40	44.04		44.70	50.40
Unweighted Price *	36.07	36.07	33.46	36.54	37.44	42.57	40.12	41.04	41.24	41.72	52.46
Standard Deviation	18.91	19.05	11.55	19.69	19.84	27.59	22.43	23.85	24.00	24.47	36.46
RTC LBMP											
Unweighted Price *	34.14	34.33	33.63	35.01	35.58	36.88	36.68	37.91	38.14	39.89	54.34
Standard Deviation	18.26	18.41	18.55	19.06	19.10	19.51	19.56	20.64	21.11	38.55	65.60
REAL TIME LBMP											
Unweighted Price *	32.59	32.70	31.96	33.21	33.78	35.12	34.69	36.43	36.67	38.93	47.42
Standard Deviation	14.44	14.61	14.72	15.24	15.29	15.89	16.01	17.11	17.29	46.19	44.17


	ONTARIO IESO	HYDRO QUEBEC (Wheel)	HYDRO QUEBEC (Import/Export)	PJM	NEW ENGLAND	CROSS SOUND CABLE <u>Controllable</u>	NORTHPORT- NORWALK <u>Controllable</u>	NEPTUNE <u>Controllable</u>	LINDEN VFT Controllable	HUDSON Controllable	Dennison <u>Controllable</u>
	Zone O	Zone M	Zone M	Zone P	Zone N	Line	Line	Line	Line	Line	Line
DAY AHEAD LBMP											
Unweighted Price *	35.27	34.63	34.63	37.31	41.18	60.06	42.88	45.73	36.48	41.08	33.07
Standard Deviation	18.27	16.08	16.08	19.69	24.00	51.54	20.28	26.55	17.79	23.82	11.19
RTC LBMP											
Unweighted Price *	33.32	33.89	33.89	34.75	37.41	59.09	47.83	50.04	35.52	37.93	33.35
Standard Deviation	17.72	17.97	17.97	19.47	24.61	73.14	59.11	62.65	16.73	20.73	18.54
REAL TIME LBMP											
Unweighted Price *	32.09	32.22	32.22	32.47	35.17	51.76	40.81	43.53	34.49	36.51	31.42
Standard Deviation	16.47	14.31	14.31	16.98	17.82	52.60	38.31	40.70	14.34	17.14	15.82


* Straight LBMP averages

















Market Mitigation and Analysis Prepared:8/9/2023 4:53 PM




Market Mitigation and Analysis Prepared:8/9/2023 4:50 PM

External Comparison ISO-New England






Real Time Market External Zone Comparison: ISO-NE (\$/MWh)




External Comparison PJM


External Comparison Ontario IESO



Notes: Exchange factor used for July 2023 was to US HOEP: Hourly Ontario Energy Price Pre-Dispatch: Projected Energy Price



External Controllable Line: Cross Sound Cable (New England)




Note:


ISO-NE Forecast is an advisory posting @ 18:00 day before.

The DAM and R/T prices at the Shorham 13899 interface are used for ISO-NE.

The DAM and R/T prices at the CSC interface are used for NYISO.



External Controllable Line: Northport - Norwalk (New England)




Note:


ISO-NE Forecast is an advisory posting @ 18:00 day before.

The DAM and R/T prices at the Northport 138 interface are used for ISO-NE.


The DAM and R/T prices at the 1385 interface are used for NYISO.




External Controllable Line: Neptune (PJM)




External Comparison Hydro-Quebec







Note:

Hydro-Quebec Prices are unavailable.




External Controllable Line: Linden VFT (PJM)






External Controllable Line: Hudson (PJM)




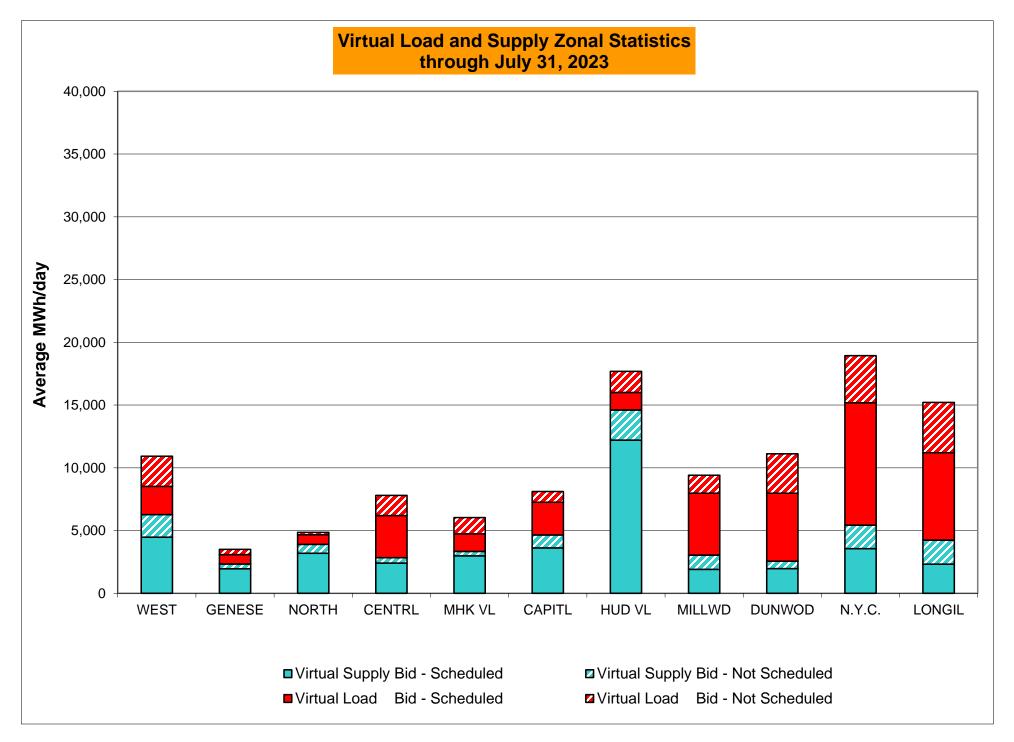
NYISO Real Time Price Correction Statistics

2023		January	February	March	<u>April</u>	May	<u>June</u>	July	August	September	<u>October</u>	November	December
Hour Corrections Number of hours with corrections	in the menth	1	0	1	1	0	#N/A	0					
Number of hours	in the month in the month	744	672	743	720	744	#N/A 720	744					
% of hours with corrections	in the month	0.13%	0.00%	0.13%	0.14%	0.00%	720 #N/A	0.00%					
% of hours with corrections Interval Corrections	year-to-date	0.13%	0.07%	0.09%	0.10%	0.08%	#N/A	#N/A					
Number of intervals corrected	in the month	7	0	2	4	3	0	0					
Number of intervals	in the month	9,082	8,373	9,171	8,890	9,160	8,797	288					
% of intervals corrected	in the month	0.08%	0.00%	0.02%	0.04%	0.03%	0.00%	0.00%					
% of intervals corrected	vear-to-date	0.08%	0.04%	0.03%	0.04%	0.04%	0.03%	0.03%					
Hours Reserved	Joan to date	0.0070	0.0170	010070	010170	010170	0.0070	0.0070					
Number of hours reserved	in the month	3	14	17	6	24	#N/A	0					
Number of hours	in the month	744	672	743	720	744	720	744					
% of hours reserved	in the month	0.40%	2.08%	2.29%	0.83%	3.23%	#N/A	0.00%					
% of hours reserved	year-to-date	0.40%	1.20%	1.57%	1.39%	1.77%	#N/A	#N/A					
Days to Correction *	year to date	0.4070	1.2070	1.07 /0	1.0070	1.7770	<i>#1</i> 1 <i>177</i>						
Avg. number of days to correction	in the month	3.00	0.00	2.00	2.00	2.00	3.00	0.00					
Avg. number of days to correction	year-to-date	3.00	3.00	2.50	2.33	2.20	2.33	2.33					
Days Without Corrections	your to duto	0.00	0.00	2.00	2.00	2.20	2.00	2.00					
Days without corrections	in the month	30	28	30	29	29	30	1					
Days without corrections	vear-to-date	30	58	88	117	146	176	177					
	•												
<u>2022</u>		January	February	March	<u>April</u>	May	June	July	<u>August</u>	<u>September</u>	<u>October</u>	November	December
Hour Corrections			<u> </u>										
Hour Corrections Number of hours with corrections	in the month	2	2	3	2	1	0	5	5	0	0	0	1
Hour Corrections Number of hours with corrections Number of hours	in the month	2 744	2 672	3 743	2 720	1 744	0 720	5 744	5 744	0 720	0 744	0 721	1 744
Hour Corrections Number of hours with corrections		2	2	3	2	1	0	5	5	0	0	0	1
Hour Corrections Number of hours with corrections Number of hours	in the month	2 744	2 672	3 743	2 720	1 744	0 720	5 744	5 744	0 720	0 744	0 721	1 744
Hour Corrections Number of hours with corrections Number of hours % of hours with corrections	in the month in the month	2 744 0.27%	2 672 0.30%	3 743 0.40%	2 720 0.28%	1 744 0.13%	0 720 0.00%	5 744 0.67%	5 744 0.67%	0 720 0.00%	0 744 0.00%	0 721 0.00%	1 744 0.13%
Hour Corrections Number of hours with corrections Number of hours % of hours with corrections % of hours with corrections	in the month in the month	2 744 0.27%	2 672 0.30%	3 743 0.40%	2 720 0.28%	1 744 0.13%	0 720 0.00%	5 744 0.67%	5 744 0.67%	0 720 0.00%	0 744 0.00%	0 721 0.00%	1 744 0.13%
Hour Corrections Number of hours with corrections Number of hours % of hours with corrections % of hours with corrections Interval Corrections	in the month in the month year-to-date	2 744 0.27% 0.27%	2 672 0.30% 0.28%	3 743 0.40% 0.32%	2 720 0.28% 0.31%	1 744 0.13% 0.28%	0 720 0.00% 0.23%	5 744 0.67% 0.29%	5 744 0.67% 0.34%	0 720 0.00% 0.31%	0 744 0.00% 0.27%	0 721 0.00% 0.25%	1 744 0.13% 0.24%
Hour Corrections Number of hours with corrections Number of hours % of hours with corrections % of hours with corrections Interval Corrections Number of intervals corrected	in the month in the month year-to-date in the month	2 744 0.27% 0.27% 2	2 672 0.30% 0.28%	3 743 0.40% 0.32% 8	2 720 0.28% 0.31% 23	1 744 0.13% 0.28%	0 720 0.00% 0.23% 0	5 744 0.67% 0.29% 23	5 744 0.67% 0.34% 25	0 720 0.00% 0.31% 0	0 744 0.00% 0.27% 0	0 721 0.00% 0.25%	1 744 0.13% 0.24% 2
Hour Corrections Number of hours with corrections Number of hours % of hours with corrections % of hours with corrections Interval Corrections Number of intervals corrected Number of intervals	in the month in the month year-to-date in the month in the month	2 744 0.27% 0.27% 2 9,258	2 672 0.30% 0.28% 6 8,338	3 743 0.40% 0.32% 8 9,118	2 720 0.28% 0.31% 23 8,908	1 744 0.13% 0.28% 1 9,181	0 720 0.00% 0.23% 0 8,864	5 744 0.67% 0.29% 23 9,140	5 744 0.67% 0.34% 25 9,145	0 720 0.00% 0.31% 0 8,825	0 744 0.00% 0.27% 0 9,097	0 721 0.00% 0.25% 0 8,857	1 744 0.13% <u>0.24%</u> 2 9,317
Hour Corrections Number of hours with corrections Number of hours % of hours with corrections % of hours with corrections Interval Corrections Number of intervals corrected Number of intervals % of intervals corrected	in the month in the month year-to-date in the month in the month in the month	2 744 0.27% 0.27% 2 9,258 0.02%	2 672 0.30% 0.28% 6 8,338 0.07%	3 743 0.40% 0.32% 8 9,118 0.09%	2 720 0.28% 0.31% 23 8,908 0.26%	1 744 0.13% 0.28% 1 9,181 0.01%	0 720 0.00% 0.23% 0 8,864 0.00%	5 744 0.67% 0.29% 23 9,140 0.25%	5 744 0.67% 0.34% 25 9,145 0.27%	0 720 0.00% 0.31% 0 8,825 0.00%	0 744 0.00% 0.27% 0 9,097 0.00%	0 721 0.00% 0.25% 0 8,857 0.00%	1 744 0.13% 0.24% 2 9,317 0.02%
Hour Corrections Number of hours with corrections Number of hours % of hours with corrections % of hours with corrections Interval Corrections Number of intervals corrected Number of intervals corrected % of intervals corrected % of intervals corrected	in the month in the month year-to-date in the month in the month in the month	2 744 0.27% 0.27% 2 9,258 0.02%	2 672 0.30% 0.28% 6 8,338 0.07%	3 743 0.40% 0.32% 8 9,118 0.09%	2 720 0.28% 0.31% 23 8,908 0.26%	1 744 0.13% 0.28% 1 9,181 0.01%	0 720 0.00% 0.23% 0 8,864 0.00%	5 744 0.67% 0.29% 23 9,140 0.25%	5 744 0.67% 0.34% 25 9,145 0.27%	0 720 0.00% 0.31% 0 8,825 0.00%	0 744 0.00% 0.27% 0 9,097 0.00%	0 721 0.00% 0.25% 0 8,857 0.00%	1 744 0.13% 0.24% 2 9,317 0.02%
Hour Corrections Number of hours with corrections Number of hours with corrections % of hours with corrections Interval Corrections Number of intervals corrected Number of intervals % of intervals corrected	in the month in the month year-to-date in the month in the month year-to-date	2 744 0.27% 0.27% 2 9,258 0.02% 0.02%	2 672 0.30% 0.28% 6 8,338 0.07% 0.05%	3 743 0.40% 0.32% 8 9,118 0.09% 0.06%	2 720 0.28% 0.31% 23 8,908 0.26% 0.11%	1 744 0.13% 0.28% 1 9,181 0.01% 0.09%	0 720 0.00% 0.23% 0 8,864 0.00% 0.07%	5 744 0.67% 0.29% 23 9,140 0.25% 0.10%	5 744 0.67% 0.34% 25 9,145 0.27% 0.12%	0 720 0.00% 0.31% 0 8,825 0.00% 0.11%	0 744 0.00% 0.27% 9,097 0.00% 0.10%	0 721 0.00% 0.25% 0 8,857 0.00% 0.09%	1 744 0.13% <u>0.24%</u> 2 9,317 0.02% 0.08%
Hour Corrections Number of hours with corrections Number of hours with corrections % of hours with corrections Interval Corrections Number of intervals corrected Number of intervals % of intervals corrected Mumber of hours reserved	in the month in the month year-to-date in the month in the month year-to-date in the month	2 744 0.27% 0.27% 2 9,258 0.02% 0.02% 10	2 672 0.30% 0.28% 6 8,338 0.07% 0.05% 17	3 743 0.40% 0.32% 8 9,118 0.09% 0.06% 10	2 720 0.28% 0.31% 23 8,908 0.26% 0.11% 20	1 744 0.13% 0.28% 1 9,181 0.01% 0.09% 12	0 720 0.00% 0.23% 0 8,864 0.00% 0.07% 2	5 744 0.67% 0.29% 23 9,140 0.25% 0.10% 13	5 744 0.67% 0.34% 25 9,145 0.27% 0.12% 24	0 720 0.00% 0.31% 0 8,825 0.00% 0.11% 8	0 744 0.00% 0.27% 9,097 0.00% 0.10% 1	0 721 0.00% 0.25% 0 8,857 0.00% 0.09% 5	1 744 0.13% 0.24% 2 9,317 0.02% 0.08% 9
Hour Corrections Number of hours with corrections Number of hours with corrections % of hours with corrections Interval Corrections Number of intervals corrected Number of intervals corrected % of intervals corrected % of intervals corrected % of intervals corrected % of intervals corrected Mumber of hours reserved Number of hours	in the month in the month year-to-date in the month in the month year-to-date in the month in the month in the month	2 744 0.27% 0.27% 2 9,258 0.02% 0.02% 10 744	2 672 0.30% 0.28% 6 8,338 0.07% 0.05% 17 672	3 743 0.40% 0.32% 8 9,118 0.09% 0.06% 10 743 1.35%	2 720 0.28% 0.31% 23 8,908 0.26% 0.11% 20 720	1 744 0.13% 0.28% 1 9,181 0.01% 0.09% 12 744	0 720 0.00% 0.23% 0 8,864 0.00% 0.07% 2 720	5 744 0.67% 0.29% 23 9,140 0.25% 0.10% 13 744	5 744 0.67% 0.34% 25 9,145 0.27% 0.12% 24 744	0 720 0.00% 0.31% 0 8,825 0.00% 0.11% 8 720	0 744 0.00% 0.27% 9,097 0.00% 0.10% 1 744	0 721 0.00% 0.25% 0 8,857 0.00% 0.09% 5 721	1 744 0.13% 0.24% 2 9,317 0.02% 0.08% 9 744
Hour Corrections Number of hours with corrections Number of hours with corrections % of hours with corrections Mumber of intervals corrected Number of intervals corrected % of intervals corrected % of intervals corrected % of intervals corrected % of intervals corrected Mumber of hours reserved Number of hours reserved Number of hours % of hours reserved	in the month in the month year-to-date in the month in the month year-to-date in the month in the month in the month in the month	2 744 0.27% 0.27% 2 9,258 0.02% 0.02% 10 744 1.34%	2 672 0.30% 0.28% 6 8,338 0.07% 0.05% 17 672 2.53%	3 743 0.40% 0.32% 8 9,118 0.09% 0.06% 10 743	2 720 0.28% 0.31% 23 8,908 0.26% 0.11% 20 720 2.78%	1 744 0.13% 0.28% 1 9,181 0.01% 0.09% 12 744 1.61%	0 720 0.00% 0.23% 0 8,864 0.00% 0.07% 2 720 0.28%	5 744 0.67% 0.29% 23 9,140 0.25% 0.10% 13 744 1.75%	5 744 0.67% 0.34% 25 9,145 0.27% 0.12% 24 744 3.23%	0 720 0.00% 0.31% 0 8,825 0.00% 0.11% 8 720 1.11%	0 744 0.00% 0.27% 0 9,097 0.00% 0.10% 1 744 0.13%	0 721 0.00% 0.25% 0 8,857 0.00% 0.09% 5 721 0.69%	1 744 0.13% 0.24% 2 9,317 0.02% 0.08% 9 744 1.21%
Hour Corrections Number of hours with corrections Number of hours with corrections % of hours with corrections Mumber of intervals corrected Number of intervals corrected % of intervals corrected Mumber of hours reserved Number of hours reserved % of hours reserved % of hours reserved % of hours reserved	in the month in the month year-to-date in the month in the month year-to-date in the month in the month in the month in the month	2 744 0.27% 0.27% 2 9,258 0.02% 0.02% 10 744 1.34%	2 672 0.30% 0.28% 6 8,338 0.07% 0.05% 17 672 2.53%	3 743 0.40% 0.32% 8 9,118 0.09% 0.06% 10 743 1.35%	2 720 0.28% 0.31% 23 8,908 0.26% 0.11% 20 720 2.78%	1 744 0.13% 0.28% 1 9,181 0.01% 0.09% 12 744 1.61%	0 720 0.00% 0.23% 0 8,864 0.00% 0.07% 2 720 0.28%	5 744 0.67% 0.29% 23 9,140 0.25% 0.10% 13 744 1.75%	5 744 0.67% 0.34% 25 9,145 0.27% 0.12% 24 744 3.23%	0 720 0.00% 0.31% 0 8,825 0.00% 0.11% 8 720 1.11%	0 744 0.00% 0.27% 0 9,097 0.00% 0.10% 1 744 0.13%	0 721 0.00% 0.25% 0 8,857 0.00% 0.09% 5 721 0.69%	1 744 0.13% 0.24% 2 9,317 0.02% 0.08% 9 744 1.21%
Hour Corrections Number of hours with corrections Number of hours with corrections % of hours with corrections Mumber of intervals corrected Number of intervals corrected % of intervals corrected Number of hours reserved Number of hours reserved % of hours reserved	in the month in the month year-to-date in the month in the month year-to-date in the month in the month in the month year-to-date	2 744 0.27% 0.27% 2 9,258 0.02% 0.02% 10 744 1.34% 1.34%	2 672 0.30% 0.28% 6 8,338 0.07% 0.05% 17 672 2.53% 1.91%	3 743 0.40% 0.32% 8 9,118 0.09% 0.06% 10 743 1.35% 1.71%	2 720 0.28% 0.31% 23 8,908 0.26% 0.11% 20 720 2.78% 1.98%	1 744 0.13% 0.28% 1 9,181 0.01% 0.09% 12 744 1.61% 1.90%	0 720 0.00% 0.23% 0 8,864 0.00% 0.07% 2 720 0.28% 1.63%	5 744 0.67% 0.29% 23 9,140 0.25% 0.10% 13 744 1.75% 1.65%	5 744 0.67% 0.34% 25 9,145 0.27% 0.12% 24 744 3.23% 1.85%	0 720 0.00% 0.31% 0 8,825 0.00% 0.11% 8 720 1.11% 1.77%	0 744 0.00% 0.27% 0 9,097 0.00% 0.10% 1 744 0.13% 1.60%	0 721 0.00% 0.25% 0 8,857 0.00% 0.09% 5 721 0.69% 1.52%	1 744 0.13% 0.24% 2 9,317 0.02% 0.08% 9 744 1.21% 1.50%
Hour Corrections Number of hours with corrections Number of hours with corrections % of hours with corrections Mumber of intervals corrected Number of intervals corrected % of intervals corrected Number of hours reserved Number of hours reserved % of hours reserved	in the month in the month year-to-date in the month in the month year-to-date in the month in the month in the month year-to-date in the month	2 744 0.27% 0.27% 2 9,258 0.02% 0.02% 10 744 1.34% 1.34% 3.00	2 672 0.30% 0.28% 6 8,338 0.07% 0.05% 17 672 2.53% 1.91% 2.00	3 743 0.40% 0.32% 8 9,118 0.09% 0.06% 10 743 1.35% 1.71% 2.50	2 720 0.28% 0.31% 23 8,908 0.26% 0.11% 20 720 2.78% 1.98% 3.00	1 744 0.13% 0.28% 1 9,181 0.01% 0.09% 12 744 1.61% 1.90% 2.00	0 720 0.00% 0.23% 0 8,864 0.00% 0.07% 2 720 0.28% 1.63% 0.00	5 744 0.67% 0.29% 23 9,140 0.25% 0.10% 13 744 1.75% 1.65% 2.67	5 744 0.67% 0.34% 25 9,145 0.27% 0.12% 24 744 3.23% 1.85% 2.75	0 720 0.00% 0.31% 0 8,825 0.00% 0.11% 8 720 1.11% 1.77% 0.00	0 744 0.00% 0.27% 0 9,097 0.00% 0.10% 1 744 0.13% 1.60% 0.00	0 721 0.00% 0.25% 0 8,857 0.00% 0.09% 5 721 0.69% 1.52% 0.00	1 744 0.13% 0.24% 2 9,317 0.02% 0.08% 9 744 1.21% 1.50% 3.00
Hour Corrections Number of hours with corrections Number of hours % of hours with corrections % of hours with corrections Interval Corrections Number of intervals corrected Number of intervals corrected % of intervals corrected % of intervals corrected % of intervals corrected Mumber of hours reserved Number of hours reserved % o	in the month in the month year-to-date in the month in the month year-to-date in the month in the month in the month year-to-date in the month	2 744 0.27% 0.27% 2 9,258 0.02% 0.02% 10 744 1.34% 1.34% 3.00	2 672 0.30% 0.28% 6 8,338 0.07% 0.05% 17 672 2.53% 1.91% 2.00	3 743 0.40% 0.32% 8 9,118 0.09% 0.06% 10 743 1.35% 1.71% 2.50	2 720 0.28% 0.31% 23 8,908 0.26% 0.11% 20 720 2.78% 1.98% 3.00	1 744 0.13% 0.28% 1 9,181 0.01% 0.09% 12 744 1.61% 1.90% 2.00	0 720 0.00% 0.23% 0 8,864 0.00% 0.07% 2 720 0.28% 1.63% 0.00	5 744 0.67% 0.29% 23 9,140 0.25% 0.10% 13 744 1.75% 1.65% 2.67	5 744 0.67% 0.34% 25 9,145 0.27% 0.12% 24 744 3.23% 1.85% 2.75	0 720 0.00% 0.31% 0 8,825 0.00% 0.11% 8 720 1.11% 1.77% 0.00	0 744 0.00% 0.27% 0 9,097 0.00% 0.10% 1 744 0.13% 1.60% 0.00	0 721 0.00% 0.25% 0 8,857 0.00% 0.09% 5 721 0.69% 1.52% 0.00	1 744 0.13% 0.24% 2 9,317 0.02% 0.08% 9 744 1.21% 1.50% 3.00
Hour Corrections Number of hours with corrections Number of hours % of hours with corrections % of hours with corrections Interval Corrections Number of intervals corrected Number of intervals corrected % of intervals corrected % of intervals corrected % of intervals corrected Mumber of hours reserved Number of hours reserved % of hours reserved Days to Correction * Avg. number of days to correction Avg. number of days to correction Days Without Corrections	in the month in the month year-to-date in the month in the month year-to-date in the month in the month in the month year-to-date in the month year-to-date	2 744 0.27% 0.27% 2 9,258 0.02% 0.02% 10 744 1.34% 1.34% 3.00 3.00	2 672 0.30% 0.28% 6 8,338 0.07% 0.05% 17 672 2.53% 1.91% 2.00 2.50	3 743 0.40% 0.32% 8 9,118 0.09% 0.06% 10 743 1.35% 1.71% 2.50 2.50 2.50	2 720 0.28% 0.31% 23 8,908 0.26% 0.11% 20 720 2.78% 1.98% 3.00 2.60	1 744 0.13% 0.28% 1 9,181 0.01% 0.09% 12 744 1.61% 1.90% 2.00 2.50	0 720 0.00% 0.23% 0 8,864 0.00% 0.07% 2 720 0.28% 1.63% 0.00 2.50	5 744 0.67% 0.29% 23 9,140 0.25% 0.10% 13 744 1.75% 1.65% 2.67 2.56	5 744 0.67% 0.34% 25 9,145 0.27% 0.12% 24 744 3.23% 1.85% 2.75 2.62	0 720 0.00% 0.31% 0 8,825 0.00% 0.11% 8 720 1.11% 1.77% 0.00 2.62	0 744 0.00% 0.27% 9,097 0.00% 0.10% 1 744 0.13% 1.60% 0.00 2.62	0 721 0.00% 0.25% 0 8,857 0.00% 0.09% 5 721 0.69% 1.52% 0.00 2.62	1 744 0.13% 0.24% 2 9,317 0.02% 0.08% 9 744 1.21% 1.50% 3.00 2.64

*Calendar days from reservation date; for June 2018 forward, business days from market date

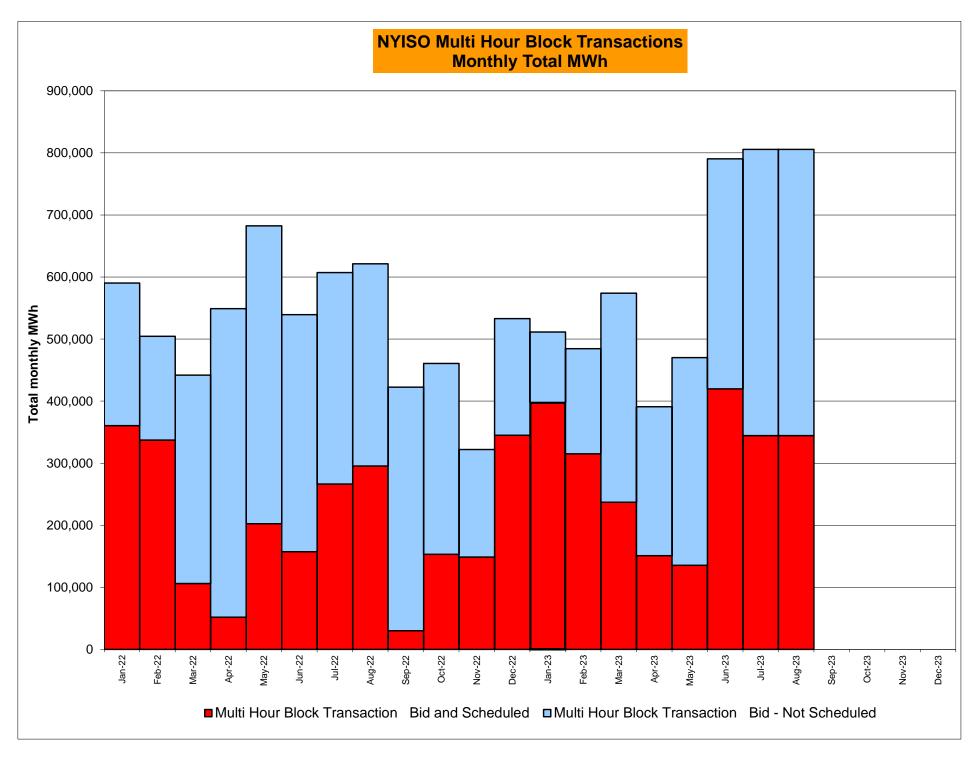


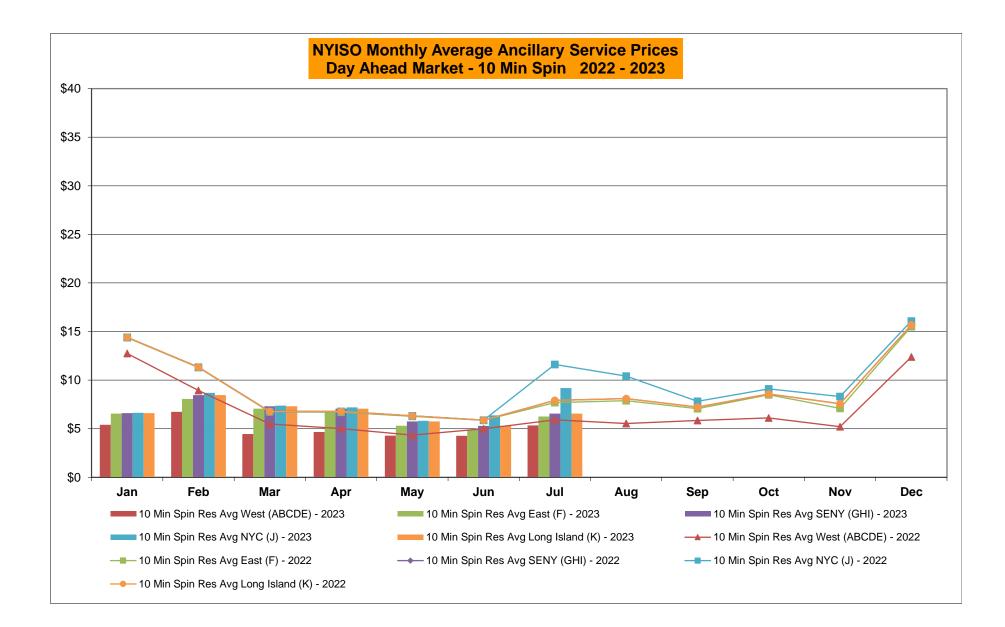


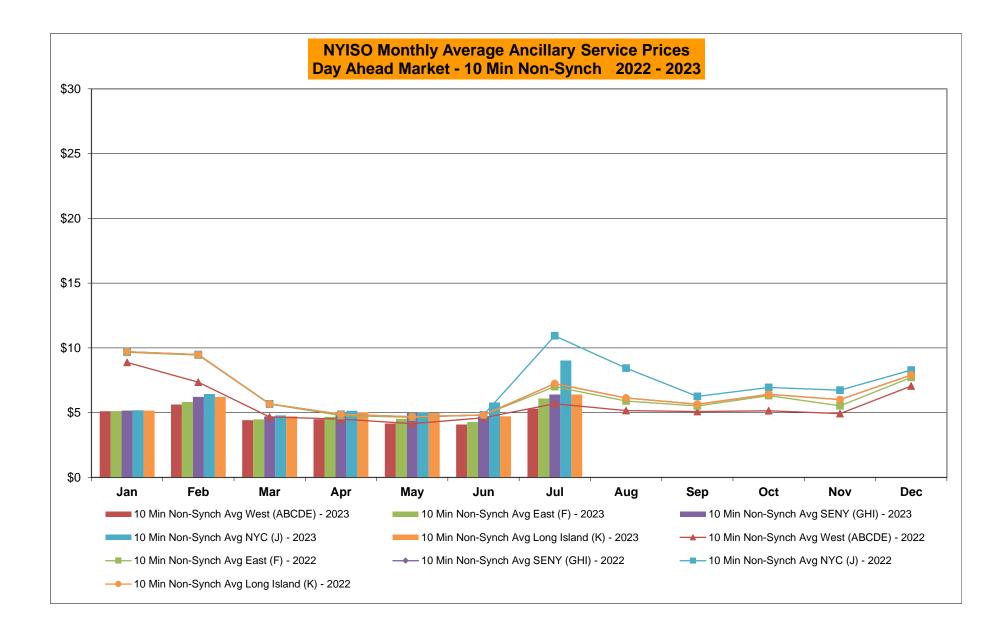


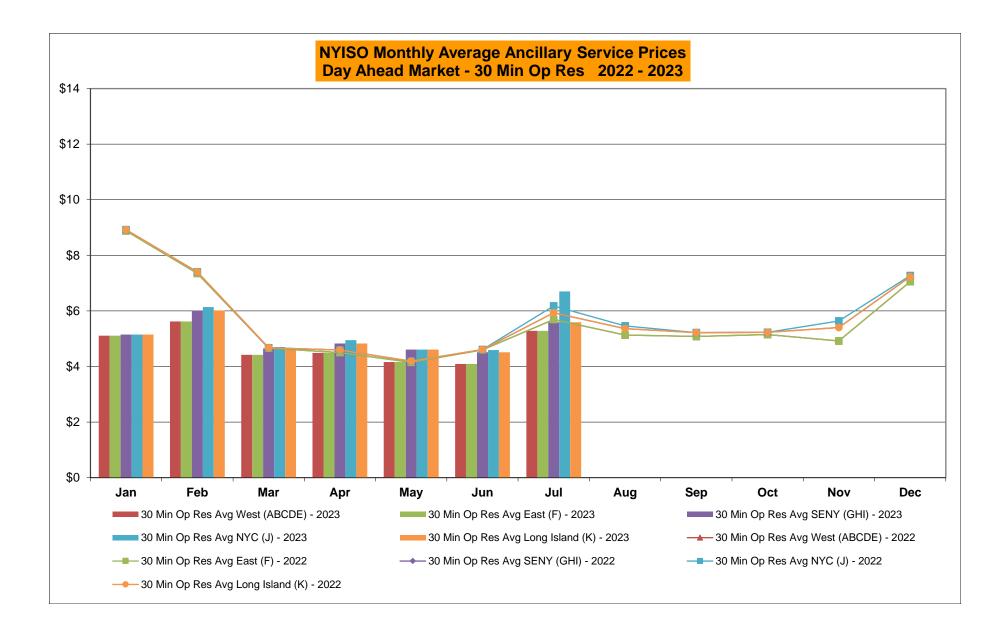
Virtual Load and Supply Zonal Statistics (Average MWh/day) - 2023

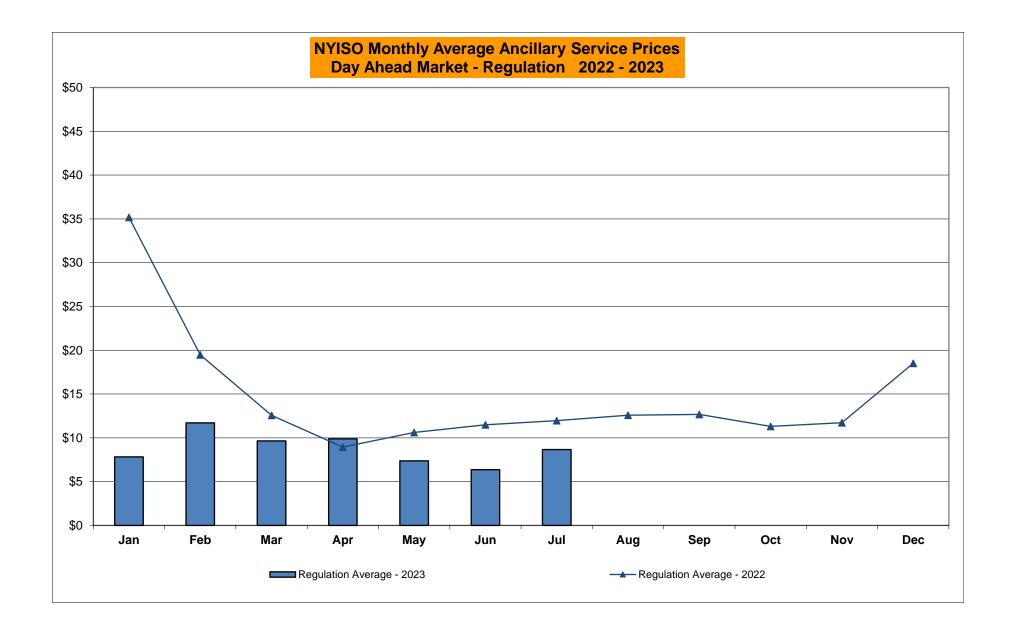
		1			1												
		Virtual L		Virtual St				Virtual L	oad Bid	Virtual Su				Virtual L	oad Bid	Virtual Su	
			Not		Not				Not		Not				Not		Not
Zone	Date	Scheduled	Scheduled	Scheduled	Scheduled	Zone	Date	Scheduled	Scheduled	Scheduled	Scheduled	Zone	Date	Scheduled	Scheduled	Scheduled	Scheduled
WEST	Jan-23		1,605	5,555	1,026	MHK VL	Jan-23	1,312	1,038	1,590	558	DUNWOD	Jan-23		1,623	1,884	
	Feb-23			6,652	1,270		Feb-23	1,146		2,484	436		Feb-23		1,793	2,082	
	Mar-23			5,353	2,062	_	Mar-23	1,815	829	1,488	1,135		Mar-23		1,556	2,093	
	Apr-23		1,561 1,636	5,939 3,868	1,245 1,941	_	Apr-23	1,182 1,165	841 1,312	1,556 2,365	450 567		Apr-23		1,615 1,391	1,682 2,719	633 680
	May-23 Jun-23		2,289	4,717	1,941	_	May-23 Jun-23	1,165	1,312	2,365	585		May-23 Jun-23		2,422	2,719	522
	Jul-23		,	4,717	1,796	_	Jul-23	1,774	1,292	2,009	350		Jul-23		3,132	1,968	592
	Aug-23		2,400	4,471	1,790	_	Aug-23	1,402	1,292	2,900	350		Aug-23		3,132	1,900	592
	Sep-23						Sep-23						Sep-23				
	Oct-23					_	Oct-23						Oct-23				
	Nov-23					_	Nov-23						Nov-23				
	Dec-23					_	Dec-23						Dec-23				
GENESE	lan 00	1.005	400	1,438	255	CAPITL	Jan-23	4 700	834	1,824	917	N.Y.C.	Jan-23	2,674	2,287	4 540	977
GENESE	Jan-23 Feb-23	,	469 523	1,438	255	CAPITL	Jan-23 Feb-23	1,762 1,902	1,166	2,655	729	N. T.C.	Feb-23		2,287 2,398	4,516 3,564	977
	Mar-23		495	1,460	905	_	Mar-23	3,256	1,100	2,655	594		Mar-23		2,398	4,646	
	Apr-23		746		584	_	Apr-23		960	2,434	695		Apr-23		1,683	3,490	
	May-23		408	1,807	568		May-23	1,691	681	2,810	736		May-23		2,034	4,284	
	Jun-23	933	520	1,811	529	-	Jun-23	2,121	783	3,359	808		Jun-23		2,409	3,742	1,700
	Jul-23				394	_	Jul-23	2,610		3,616	1,027		Jul-23		3,758	3,562	1,862
	Aug-23			.,			Aug-23	_,		-,	.,==		Aug-23		-,	-,	.,
	Sep-23						Sep-23						Sep-23				
	Oct-23					_	Oct-23						Oct-23				
	Nov-23						Nov-23						Nov-23				
	Dec-23						Dec-23						Dec-23				
NORTH	Jan-23	1,246	284	2,910	1,072	HUD VL	Jan-23	835	1,168	5,672	1,513	LONGIL	Jan-23	4,119	2,358	2,370	1,687
	Feb-23		302	2,854	1,432		Feb-23		1,484	5,382	1,297		Feb-23		2,440	2,494	
	Mar-23		383	3,605	1,395		Mar-23	2,224	1,049	5,815	1,357		Mar-23		1,753	1,778	
	Apr-23	615	332	3,338	854		Apr-23	896	846	8,301	7,864		Apr-23	4,436	1,401	2,087	746
	May-23	938	184	2,274	964		May-23	1,119	937	7,383	13,585		May-23	3,608	1,817	2,640	1,073
	Jun-23	1,032	148	2,685	629		Jun-23	1,784	1,120	8,337	7,759		Jun-23	5,238	2,124	1,770	1,359
	Jul-23		179	3,193	699		Jul-23	1,397	1,690	12,207	2,396		Jul-23		3,999	2,319	1,911
	Aug-23						Aug-23						Aug-23				
	Sep-23						Sep-23						Sep-23				
	Oct-23						Oct-23						Oct-23				
	Nov-23						Nov-23						Nov-23				
	Dec-23						Dec-23						Dec-23				
CENTRL	Jan-23	5,294	1,193	1,715	563	MILLWD	Jan-23	649	1,103	2,019	278	NYISO	Jan-23	23,122	13,963	31,494	9,165
SERVICE	Feb-23		1,135	2,219	703		Feb-23	888	1,103	2,019	434	11100	Feb-23		16,118	33,885	9,552
-	Mar-23	,	843	1,355	1,520	_	Mar-23	1,616	992	1,938	736		Mar-23	- / -	13,262	32,086	12,525
	Apr-23		914	1,546	855		Apr-23	1,564	853	1,566	831		Apr-23		11,752	33,625	15,856
	May-23		1,357	1,858	830		May-23	995	1,119	2,250	784		May-23		12,874	34,260	23,216
	Jun-23		1,442	2,305	784		Jun-23	1,392	1,329	2,385	667		Jun-23		15,886	35,419	
	Jul-23		1,609	2,416	423		Jul-23	4,935	1,437	1,914	1,124		Jul-23		20,771	40,598	12,575
	Aug-23			, -			Aug-23	,					Aug-23	,	· ·	,	
	Sep-23						Sep-23						Sep-23				
	Oct-23						Oct-23						Oct-23				
	Nov-23						Nov-23						Nov-23				
	Dec-23						Dec-23						Dec-23				

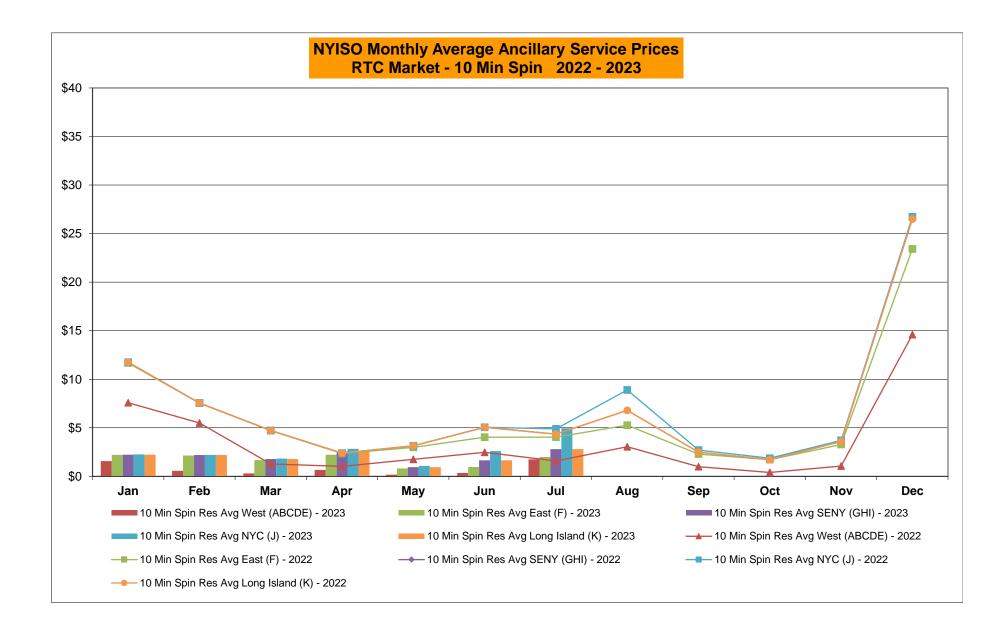


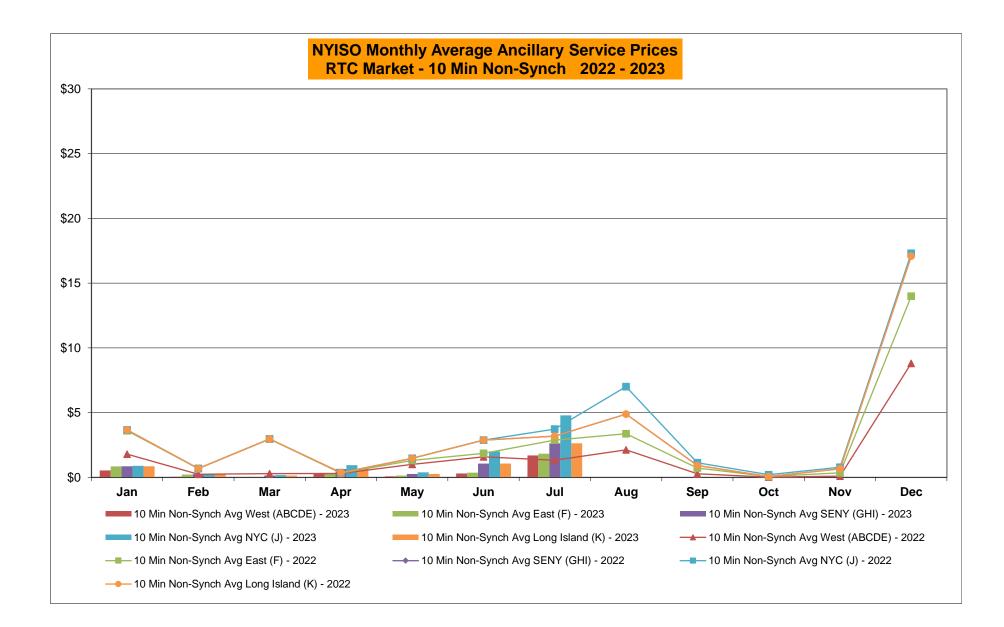


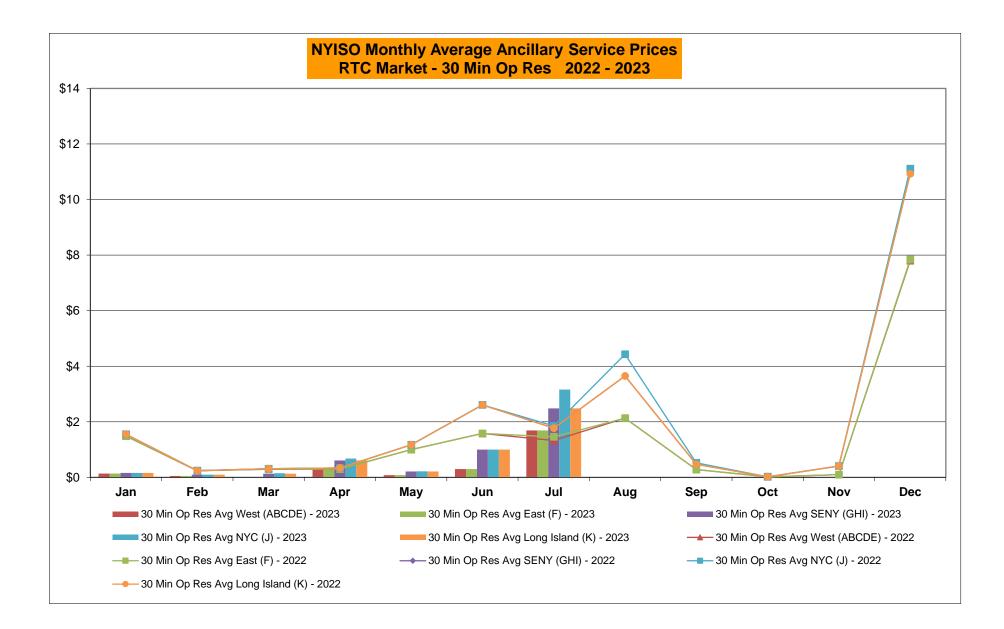


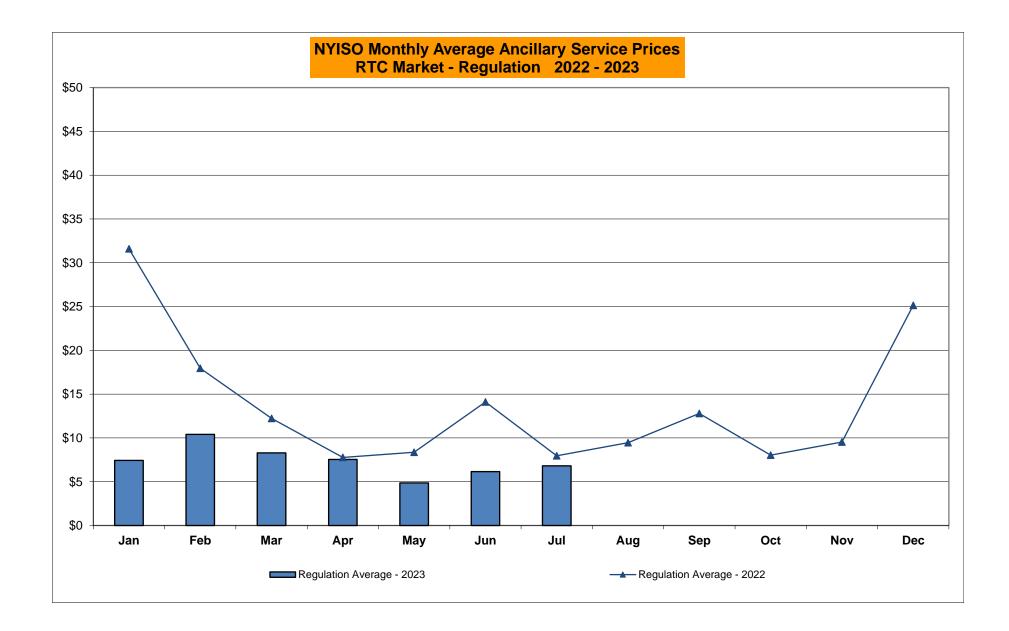


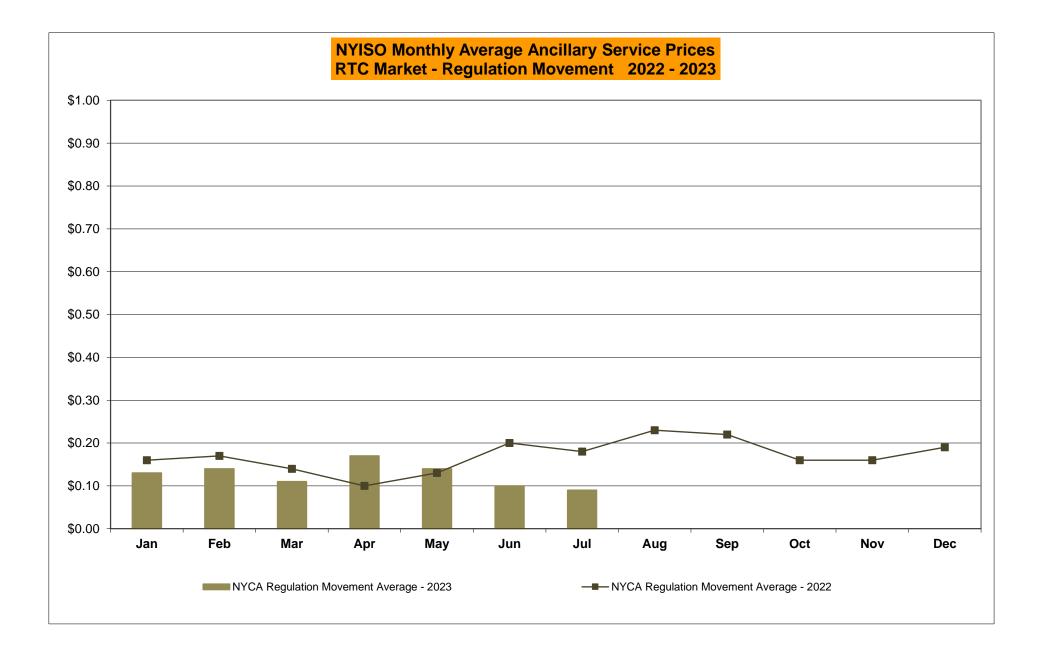


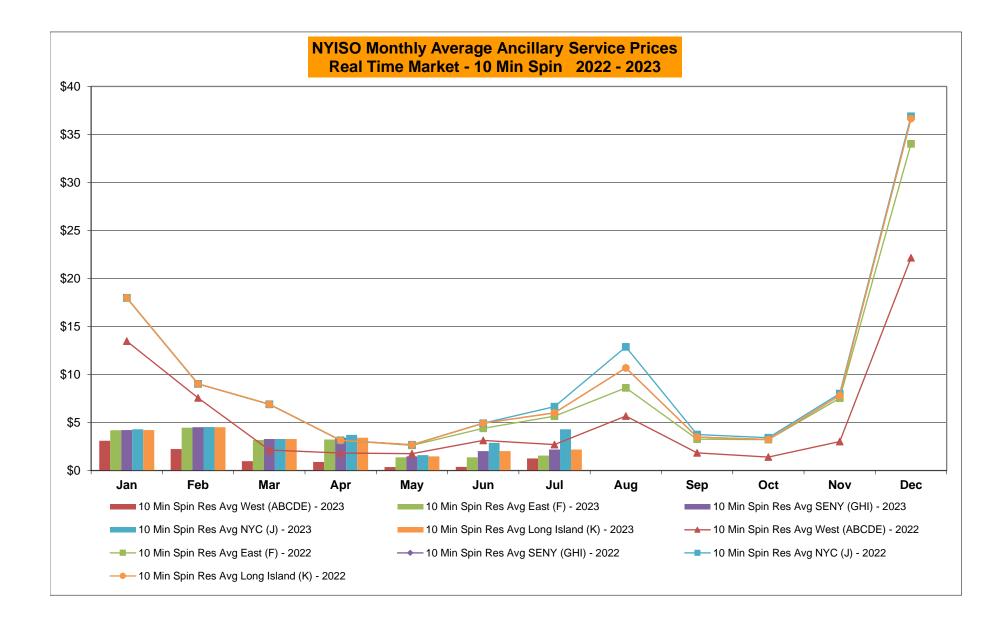


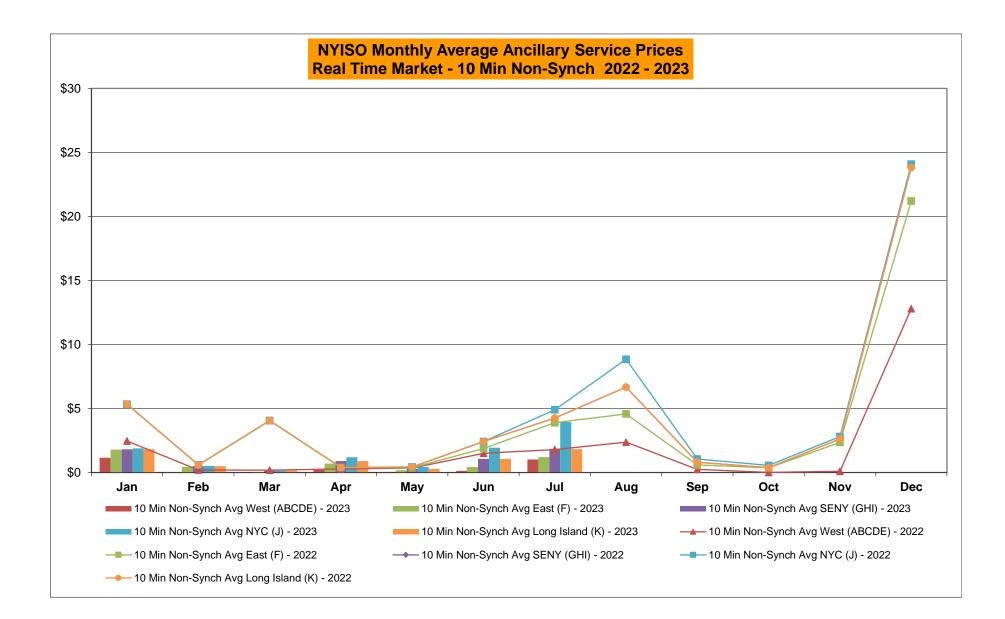


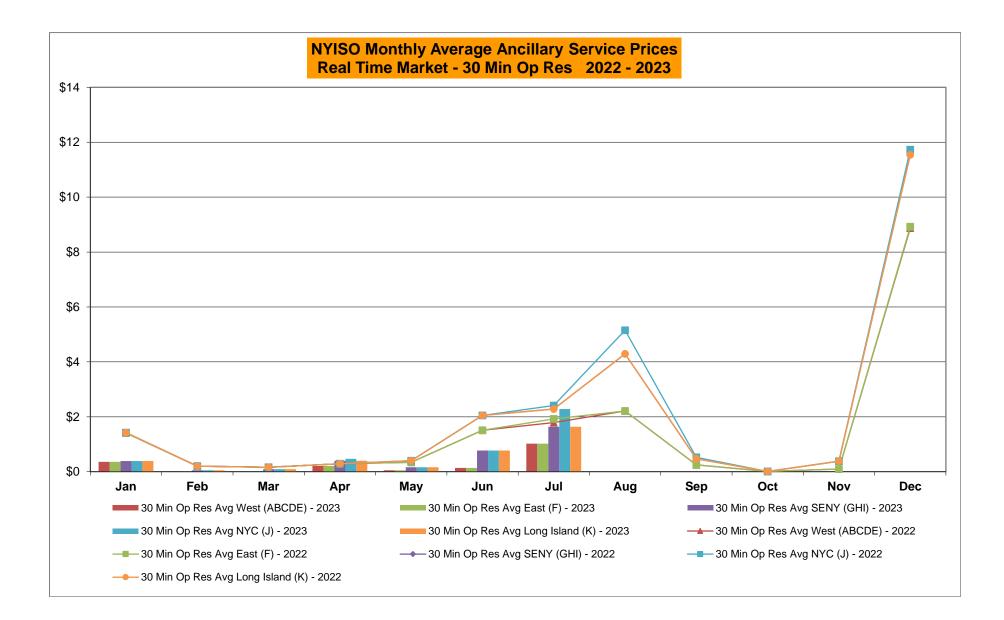


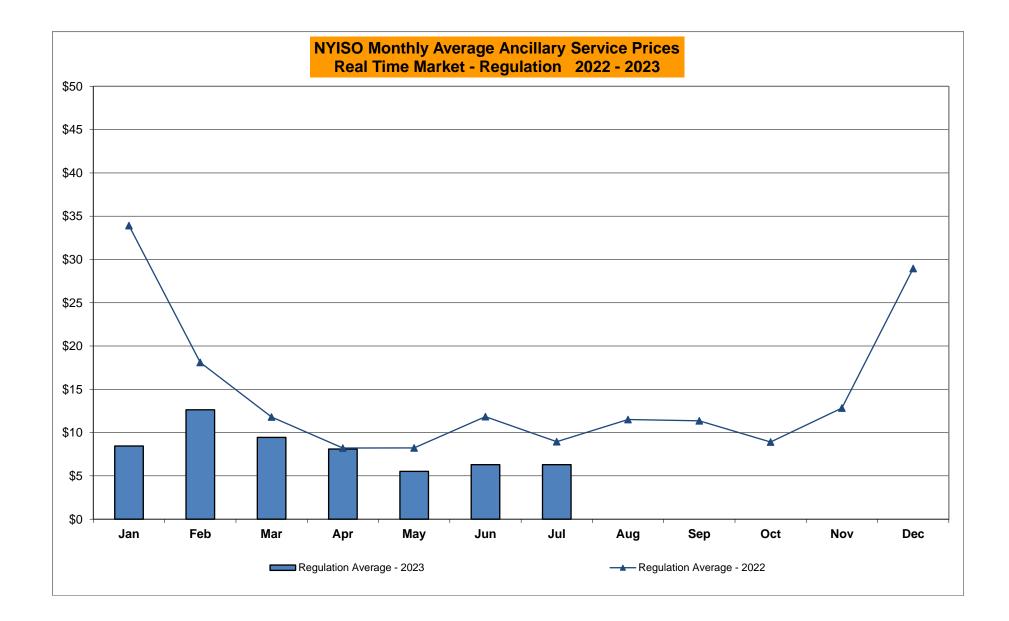


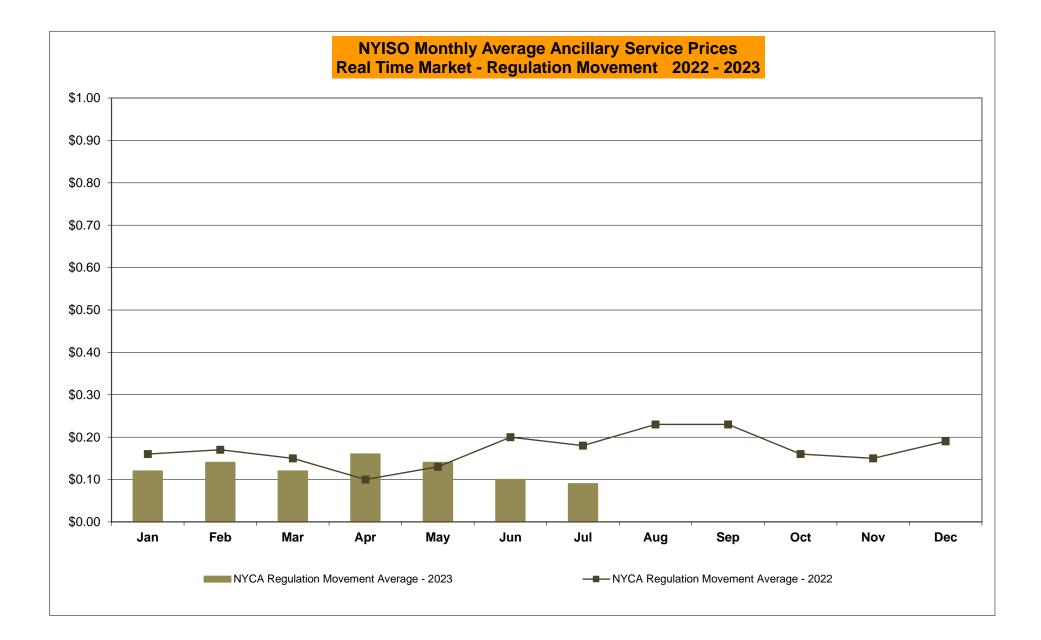












2023 January February March Ann Max June July Auaut September October November December 10 Min Spin Long Island (K) 6.60 8.48 7.31 7.07 5.74 5.29 6.56 10 Min Spin SENY (GHI) 6.60 8.48 7.31 7.07 5.74 5.29 6.56 10 Min Spin Eaxt (F) 6.56 8.66 7.07 5.74 5.29 6.56 5.76 5.29 6.56 5.76 6.56 5.76 5.29 6.56 5.76 5.29 5.34 5.29 5.34 5.29 5.34 5.77 5.04 5.77 5.04 5.77 5.04 5.79 9.03 5.77 5.02 4.47 5.50 5.04 5.59 5.04 5.59 5.03 5.77 5.04 5.09 5.01 5.02 4.22 4.20 5.50 5.01 5.02 4.22 4.23 4.21 4.20 5.50 5.50 5.50 5.50									- 11-				
10 Mm Spin Lang Island (K) 6.60 8.46 7.31 7.07 5.74 5.29 6.56 10 Mm Spin SENY (GHI) 6.60 8.46 7.31 7.07 5.74 5.29 6.56 10 Mm Spin SENY (GHI) 6.60 8.46 7.31 7.07 5.74 5.29 6.56 10 Mm Spin SENY (GHI) 6.56 8.06 7.07 6.73 5.30 4.87 6.25 10 Mm Non Synch KOC (J) 5.18 6.42 4.47 5.04 5.79 9.03 10 Mm Non Synch back (F) 5.12 5.82 4.48 4.68 4.52 4.28 6.10 10 Mm Non Synch back (F) 5.11 5.62 4.42 4.49 4.16 4.09 5.30 30 Mm Long Island (K) 5.15 6.14 4.70 4.95 4.61 4.59 6.70 30 Mm East (F) 5.15 6.14 4.70 4.95 6.637 8.66 30 Mm Key (ABCDE) 5.11 5.62 4.42 4.49 4.16 4.09 <th><u>2023</u></th> <th>January</th> <th>February</th> <th>March</th> <th>April</th> <th>May</th> <th>June</th> <th>July</th> <th>August</th> <th>September</th> <th>October</th> <th>November</th> <th>December</th>	<u>2023</u>	January	February	March	April	May	June	July	August	September	October	November	December
10 Min Spin NYC (J) 6.63 8.68 7.38 7.20 5.81 6.37 9.18 10 Min Spin ESKY (GH) 6.66 8.66 7.07 6.73 5.30 4.87 6.25 10 Min Spin East (F) 6.56 8.66 7.07 6.73 5.30 4.87 6.25 10 Min Non Synch Long Island (K) 5.16 6.22 4.97 4.71 6.40 10 Min Non Synch SENY (GH) 5.16 6.42 4.27 5.02 4.97 4.71 6.40 10 Min Non Synch SENY (GH) 5.16 6.22 4.42 4.49 4.16 4.09 5.30 30 Min Long Island (K) 5.15 6.62 4.42 4.49 4.16 4.59 6.70 30 Min Long Island (K) 5.15 6.61 4.42 4.49 4.16 4.59 6.70 30 Min East (F) 5.11 5.62 4.42 4.49 4.16 4.09 5.28 30 Min East (F) 5.11 5.62 4.42 4.49 4.16 4.09 5.28 30 Min West (ABCDE) 5.11 5.62 4.42	Day Ahead Market												
10 Min Spin NYC (J) 6.63 8.68 7.38 7.20 5.81 6.37 9.18 10 Min Spin ESKY (GH) 6.66 8.66 7.07 6.73 5.30 4.87 6.25 10 Min Spin East (F) 6.56 8.66 7.07 6.73 5.30 4.87 6.25 10 Min Non Synch Long Island (K) 5.16 6.22 4.97 4.71 6.40 10 Min Non Synch SENY (GH) 5.16 6.42 4.27 5.02 4.97 4.71 6.40 10 Min Non Synch SENY (GH) 5.16 6.22 4.42 4.49 4.16 4.09 5.30 30 Min Long Island (K) 5.15 6.62 4.42 4.49 4.16 4.59 6.70 30 Min Long Island (K) 5.15 6.61 4.42 4.49 4.16 4.59 6.70 30 Min East (F) 5.11 5.62 4.42 4.49 4.16 4.09 5.28 30 Min East (F) 5.11 5.62 4.42 4.49 4.16 4.09 5.28 30 Min West (ABCDE) 5.11 5.62 4.42	10 Min Spin Long Island (K)	6.60	8.46	7.31	7.07	5.74	5.29	6.56					
10 Min Spin East (r) 6.56 8.06 7.07 6.73 5.30 4.87 6.25 10 Min Spin West (ABCDE) 5.16 6.22 4.72 5.02 4.97 4.71 6.40 10 Min Non Synch Long Island (K) 5.16 6.22 4.72 5.02 4.97 4.71 6.40 10 Min Non Synch SNrO SNrO SNrO SNrO SNrO SNrO SNrO SNrO		6.63	8.68	7.38	7.20	5.81	6.37	9.18					
10 Min Spin West (ABCDE) 5.41 6.73 4.45 4.67 4.29 4.27 5.34 10 Min Non Synch Long Island (K) 5.16 6.22 4.72 5.02 4.97 4.71 6.40 10 Min Non Synch NYC (J) 5.16 6.22 4.72 5.02 4.97 4.71 6.40 10 Min Non Synch SENY (GHI) 5.16 6.22 4.72 5.02 4.97 4.71 6.40 10 Min Non Synch SENY (GHI) 5.16 6.22 4.72 5.02 4.97 4.71 6.40 30 Min Dong Synch SENY (GHI) 5.16 6.22 4.42 4.49 4.16 4.09 5.30 30 Min Long Island (K) 5.15 6.14 4.70 4.95 4.61 4.59 6.70 30 Min NESN/ (GHI) 5.15 6.02 4.62 4.83 4.61 4.09 5.28 30 Min Nest (ABCDE) 5.11 5.62 4.42 4.49 4.16 4.09 5.28 30 Min Nest (ABCDE) 5.11 5.62 4.42 4.49 4.16 4.09 5.28 2022 Janua	10 Min Spin SENY (GHI)	6.60	8.46	7.31	7.07	5.74	5.29	6.56					
10 Min Non Synch Long Island (K) 5.16 6.22 4.72 5.02 4.97 4.71 6.40 10 Min Non Synch YC (J) 5.16 6.42 4.72 5.02 4.97 4.71 6.40 10 Min Non Synch YC (J) 5.16 6.42 4.72 5.02 4.97 4.71 6.40 10 Min Non Synch Yex (MACDE) 5.12 5.82 4.48 4.52 4.28 6.10 10 Min Non Synch West (ABCDE) 5.15 6.02 4.65 4.83 4.61 4.51 5.59 30 Min Long Island (K) 5.15 6.02 4.66 4.83 4.61 4.51 5.59 30 Min SENY (GHI) 5.15 6.02 4.66 4.83 4.61 4.51 5.59 30 Min SENY (GHI) 5.15 6.02 4.62 4.49 4.16 4.09 5.28 30 Min East (F) 5.11 5.62 4.42 4.49 4.16 4.09 5.28 ageulation 7.82 11.71 9.65 9.88 7.36 6.37 8.66 10 Min Spin Long Island (K) 14.40 11.3	10 Min Spin East (F)	6.56	8.06	7.07	6.73	5.30	4.87	6.25					
10 Min Non Synch Long Island (K) 5.16 6.22 4.72 5.02 4.97 4.71 6.40 10 Min Non Synch YC (J) 5.18 6.42 4.72 5.02 4.97 4.71 6.40 10 Min Non Synch YC (J) 5.16 6.22 4.72 5.02 4.97 4.71 6.40 10 Min Non Synch YEX (IGHI) 5.16 6.22 4.42 4.49 4.16 4.09 5.30 30 Min Dog Synch West (ABCDE) 5.15 6.02 4.65 4.83 4.61 4.51 5.59 30 Min SENY (GHI) 5.15 6.02 4.66 4.83 4.61 4.51 5.59 30 Min SENY (GHI) 5.15 6.02 4.66 4.83 4.61 4.59 5.28 30 Min Sext (F) 5.11 5.62 4.42 4.49 4.16 4.09 5.28 30 Min Sext (ABCDE) 5.11 5.62 4.42 4.49 4.16 4.09 5.28 30 Min Sext (ABCDE) 5.11 5.62 4.42 4.49 4.16 4.09 5.28 5.80 30 Min Sext (MSCDE)	10 Min Spin West (ABCDE)	5.41	6.73	4.45	4.67	4.29	4.27	5.34					
10 Min Non Šynch SENV (GHI) 5.16 6.22 4.72 5.02 4.97 4.71 6.40 10 Min Non Šynch SENV (GHI) 5.12 5.82 4.48 4.66 4.52 4.28 6.10 30 Min Long Island (K) 5.15 6.02 4.62 4.83 4.61 4.59 6.70 30 Min NVC (J) 5.15 6.02 4.65 4.83 4.61 4.59 6.70 30 Min NVC (J) 5.15 6.02 4.65 4.83 4.61 4.59 6.70 30 Min Vest (ABCDE) 5.11 5.62 4.42 4.49 4.16 4.09 5.28 30 Min Vest (ABCDE) 5.11 5.62 4.42 4.49 4.16 4.09 5.28 30 Min Vest (ABCDE) 5.11 5.62 4.42 4.49 4.16 4.09 5.28 Regulation 7.82 11.71 9.65 9.88 7.36 6.37 8.66 10 Min Spin Long Island (K) 14.40 11.34 6.76 6.79 6.32 5.88 7.92 8.10 7.22 8.57 7.57 15.	10 Min Non Synch Long Island (K)												
10 Min Non Synch East (F) 5.12 5.82 4.48 4.68 4.52 4.28 6.10 10 Min Non Synch West (ABCDE) 5.11 5.62 4.42 4.49 4.16 4.09 5.30 30 Min Long Island (K) 5.15 6.14 4.70 4.95 4.61 4.59 6.70 30 Min SerNY (GHI) 5.15 6.14 4.70 4.95 4.61 4.50 5.59 30 Min East (F) 5.11 5.62 4.42 4.49 4.16 4.09 5.28 30 Min SerNY (GHI) 5.15 6.22 4.42 4.49 4.16 4.09 5.28 30 Min West (ABCDE) 5.11 5.62 4.42 4.49 4.16 4.09 5.28 30 Min Spin Long Island (K) 5.11 5.62 4.42 4.49 4.16 4.09 5.28 30 Min Spin Long Island (K) 14.40 11.34 6.76 6.82 5.88 7.92 8.10 7.22 8.57 7.57 15.69 10 Min Spin SENY (GHI) 14.40 11.34 6.76 6.79 6.32 5.88 <													
10 Min Non Synch East (F) 5.12 5.82 4.48 4.68 4.52 4.28 6.10 10 Min Non Synch West (ABCDE) 5.11 5.62 4.42 4.49 4.16 4.09 5.30 30 Min Long Island (K) 5.15 6.14 4.70 4.95 4.61 4.59 6.70 30 Min SerNY (GHI) 5.15 6.14 4.70 4.95 4.61 4.50 5.59 30 Min East (F) 5.11 5.62 4.42 4.49 4.16 4.09 5.28 30 Min SerNY (GHI) 5.15 6.22 4.42 4.49 4.16 4.09 5.28 30 Min West (ABCDE) 5.11 5.62 4.42 4.49 4.16 4.09 5.28 30 Min Spin Long Island (K) 5.11 5.62 4.42 4.49 4.16 4.09 5.28 30 Min Spin Long Island (K) 14.40 11.34 6.76 6.82 5.88 7.92 8.10 7.22 8.57 7.57 15.69 10 Min Spin SENY (GHI) 14.40 11.34 6.76 6.79 6.32 5.88 <	10 Min Non Synch SENY (GHI)	5.16	6.22	4.72	5.02	4.97	4.71	6.40					
30 Min Long Island (K) 5.15 6.02 4.65 4.83 4.61 4.51 5.59 30 Min SENY (GHI) 5.15 6.14 4.70 4.95 4.61 4.59 6.70 30 Min SENY (GHI) 5.15 6.02 4.62 4.49 4.16 4.09 5.28 30 Min SENY (GHI) 5.11 5.62 4.42 4.49 4.16 4.09 5.28 30 Min Spin VSet (ABCDE) 5.11 5.62 4.42 4.49 4.16 4.09 5.28 30 Min Spin Nro (J) 7.82 11.71 9.65 9.88 7.36 6.37 8.66 Day Ahead Market 10 Min Spin Nro (J) 15.32 2.52 7.29 6.80 7.01 6.12 11.61 10.41 7.81 9.10 8.57 7.57 15.69 10 Min Spin Nro (J) 15.32 2.52 7.29 6.80 7.01 6.12 11.61 10.41 7.81 9.10 8.57 7.57 15.69 10 Min Spin SetNY (GHI) 14.40 11.34 6.76 6.79 6.32 5.88 <td></td>													
30 Min Long Island (K) 5.15 6.02 4.65 4.83 4.61 4.51 5.59 30 Min SENY (GHI) 5.15 6.14 4.70 4.95 4.61 4.59 6.70 30 Min SENY (GHI) 5.15 6.02 4.62 4.43 4.61 4.51 5.59 30 Min SENY (GHI) 5.15 6.02 4.42 4.49 4.16 4.09 5.28 30 Min Sent (F) 5.11 5.62 4.42 4.49 4.16 4.09 5.28 30 Min Spin NG (MSENY (GHI) 5.11 5.62 4.42 4.49 4.16 4.09 5.28 2022 January February March April May June July August September October November December 10 Min Spin NYC (J) 15.32 2.52 7.29 6.80 7.01 6.12 11.61 10.41 7.81 9.10 8.57 7.57 15.69 10 Min Spin SenY (GHI) 14.40 11.34 6.76 6.79 6.32 5.88 7.92 8.10 7.22 8.57 <td></td>													
30 Min NYC (J) 5.15 6.14 4.70 4.95 4.61 4.59 6.70 30 Min SENY (GHI) 5.15 6.02 4.65 4.83 4.61 4.51 5.59 30 Min East (F) 5.11 5.62 4.42 4.49 4.16 4.09 5.28 30 Min West (ABCDE) 5.11 5.62 4.42 4.49 4.16 4.09 5.28 Regulation 7.82 11.71 9.65 9.88 7.36 6.37 8.66 Data Market 10 Min Spin Long Island (K) 14.40 11.34 6.76 6.79 6.32 5.88 7.92 8.10 7.22 8.57 7.57 15.69 10 Min Spin NYC (J) 15.32 12.52 7.29 6.80 7.01 6.12 11.61 10.41 7.81 9.10 8.31 16.08 10 Min Spin SENY (GHI) 14.40 11.34 6.76 6.79 6.32 5.88 7.92 8.10 7.22 8.57 7.57 15.69 10 Min Spin Estry (GHI) 14.40 11.34 6.76 6	30 Min Long Island (K)	5.15		4.65	4.83								
30 Min SENY (GHI) 5.15 6.02 4.65 4.83 4.61 4.51 5.59 30 Min East (F) 5.11 5.62 4.42 4.49 4.16 4.09 5.28 30 Min West (ABCDE) 5.11 5.62 4.42 4.49 4.16 4.09 5.28 Regulation 7.82 11.71 9.65 9.88 7.36 6.37 8.66 2022 January February March April May June July August September October November December 10 Min Spin Long Island (K) 14.40 11.34 6.76 6.79 6.32 5.88 7.92 8.10 7.22 8.57 7.57 15.69 10 Min Spin SPN (GHI) 14.40 11.34 6.76 6.79 6.32 5.88 7.92 8.10 7.22 8.57 7.57 15.69 10 Min Spin Sen Y (GHI) 14.40 11.34 6.76 6.79 6.32 5.88 7.92 8.10 7.22 8.57 7.57 15.69 10 Min Spin East (F) 14.37 </td <td>30 Min NYC (J)</td> <td>5.15</td> <td></td> <td>4.70</td> <td>4.95</td> <td>4.61</td> <td></td> <td></td> <td></td> <td></td> <td></td> <td></td> <td></td>	30 Min NYC (J)	5.15		4.70	4.95	4.61							
30 Min East (F) 5.11 5.62 4.42 4.49 4.16 4.09 5.28 30 Min West (ABCDE) 5.11 5.62 4.42 4.49 4.16 4.09 5.28 Regulation 7.82 11.71 9.65 9.88 7.36 6.37 8.66 2022 January February March April May June July August September October November December 10 Min Spin Long Island (K) 14.40 11.34 6.76 6.79 6.32 5.88 7.92 8.10 7.22 8.57 7.57 15.69 10 Min Spin SenY (GHI) 14.40 11.34 6.76 6.79 6.32 5.88 7.92 8.10 7.22 8.57 7.57 15.69 10 Min Spin SeNY (GHI) 14.40 11.34 6.76 6.79 6.32 5.88 7.92 8.10 7.22 8.57 7.57 15.69 10 Min Spin East (F) 14.37 11.30 6.74 6.70 6.32 5.88 7.92 8.10 7.22 8.57 <	30 Min SENY (GHI)												
30 Min West (ÅBCDE) Regulation 5.11 5.62 4.42 4.49 4.16 4.09 5.28 Regulation 7.82 11.71 9.65 9.88 7.36 6.37 8.66 2022 January February March April May June July August September October November December 10 Min Spin Long Island (K) 14.40 11.34 6.76 6.79 6.32 5.88 7.92 8.10 7.22 8.57 7.57 15.69 10 Min Spin Spin SVC (J) 15.32 12.52 7.29 6.80 7.01 6.12 11.61 10.41 7.82 8.57 7.57 15.69 10 Min Spin SENY (GHI) 14.40 11.34 6.76 6.79 6.32 5.88 7.92 8.10 7.22 8.57 7.57 15.69 10 Min Spin SENY (GHI) 14.40 11.34 6.76 6.79 6.32 5.88 7.92 8.10 7.22 8.57 7.57 <t< td=""><td>30 Min East (F)</td><td></td><td></td><td></td><td></td><td></td><td></td><td></td><td></td><td></td><td></td><td></td><td></td></t<>	30 Min East (F)												
Regulation 7.82 11.71 9.65 9.88 7.36 6.37 8.66 2022 January February March April May June July August September October November December 10 Min Spin Long Island (K) 14.40 11.34 6.76 6.79 6.32 5.88 7.92 8.10 7.22 8.57 7.57 15.69 10 Min Spin NYC (J) 15.32 12.52 7.29 6.80 7.01 6.12 11.61 10.41 7.81 9.10 8.31 16.08 10 Min Spin SENY (GHI) 14.40 11.34 6.76 6.79 6.32 5.88 7.92 8.10 7.22 8.57 7.57 15.69 10 Min Spin East (F) 14.37 11.30 6.74 6.70 6.28 5.87 7.68 7.88 7.07 8.49 7.10 15.51 10 Min Spin Mest (ABCDE) 12.74 8.93 5.48 5.01 4.43 4.99 5.91	30 Min West (ABCDE)	5.11				4.16							
2022 January February March April May June July August September October November December 10 Min Spin Long Island (K) 14.40 11.34 6.76 6.79 6.32 5.88 7.92 8.10 7.22 8.57 7.57 15.69 10 Min Spin Long Island (K) 14.40 11.34 6.76 6.79 6.32 5.88 7.92 8.10 7.22 8.57 7.57 15.69 10 Min Spin SENY (GHI) 14.40 11.34 6.76 6.79 6.32 5.88 7.92 8.10 7.22 8.57 7.57 15.69 10 Min Spin East (F) 14.37 11.30 6.74 6.70 6.28 5.87 7.68 7.88 7.07 8.49 7.10 15.51 10 Min Spin West (ABCDE) 12.74 8.93 5.48 5.01 4.34 4.99 5.91 5.53 5.64 6.11 5.20 12.39 10 Min Non Synch Long Island (K) 9.7	Regulation	7.82		9.65	9.88	7.36	6.37						
Day Ahead Market10 Min Spin Long Island (K)14.4011.346.766.796.325.887.928.107.228.577.5715.6910 Min Spin NYC (J)15.3212.527.296.807.016.1211.6110.417.819.108.3116.0810 Min Spin SENY (GHI)14.4011.346.766.796.325.887.928.107.228.677.5715.6910 Min Spin SENY (GHI)14.4711.346.766.796.325.887.928.107.228.677.5715.6910 Min Spin Sent (ABCDE)12.748.935.485.014.344.995.915.535.846.115.2012.3910 Min Non Synch Long Island (K)9.709.485.684.874.684.837.246.135.656.416.017.9010 Min Non Synch NYC (J)10.6110.666.204.895.385.0710.938.446.256.946.748.2910 Min Non Synch NYC (J)9.709.485.684.874.684.837.246.135.656.416.017.9010 Min Non Synch SENY (GHI)9.709.485.664.784.644.827.005.905.516.325.537.5710 Min Non Synch West (ABCDE)8.887.354.664.504.154.605.695.165.085.154.927.05	C C												
10 Min Spin Long Island (K)14.4011.346.766.796.325.887.928.107.228.577.5715.6910 Min Spin NYC (J)15.3212.527.296.807.016.1211.6110.417.819.108.3116.0810 Min Spin SENY (GHI)14.4011.346.766.796.325.887.928.107.228.577.5715.6910 Min Spin SENY (GHI)14.4011.346.766.796.325.887.928.107.228.577.5715.6910 Min Spin East (F)14.3711.306.746.706.285.877.687.887.078.497.1015.5110 Min Non Synch (ABCDE)12.748.935.485.014.344.995.915.535.846.115.2012.3910 Min Non Synch NYC (J)10.6110.666.204.895.385.0710.938.446.256.946.748.2910 Min Non Synch SENY (GHI)9.709.485.684.874.684.837.246.135.656.416.017.9010 Min Non Synch SENY (GHI)9.709.485.664.784.644.827.005.905.516.325.537.7210 Min Non Synch SENY (GHI)9.709.485.664.784.644.827.005.905.516.325.537.7210 Min Non Synch KEXT (F) <th><u>2022</u></th> <th>January</th> <th>February</th> <th>March</th> <th>April</th> <th>May</th> <th>June</th> <th>July</th> <th>August</th> <th>September</th> <th>October</th> <th>November</th> <th>December</th>	<u>2022</u>	January	February	March	April	May	June	July	August	September	October	November	December
10 Min Spin NYC (J)15.3212.527.296.807.016.1211.6110.417.819.108.3116.0810 Min Spin SENY (GHI)14.4011.346.766.796.325.887.928.107.228.577.5715.6910 Min Spin East (F)14.3711.306.746.706.285.877.687.887.078.497.1015.5110 Min Spin West (ABCDE)12.748.935.485.014.344.995.915.535.846.115.2012.3910 Min Non Synch Long Island (K)9.709.485.684.874.684.837.246.135.656.416.017.9010 Min Non Synch NYC (J)10.6110.666.204.895.385.0710.938.446.256.946.748.2910 Min Non Synch SENY (GHI)9.709.485.684.874.684.837.246.135.656.416.017.9010 Min Non Synch SENY (GHI)9.709.485.684.874.684.837.246.135.656.416.017.9010 Min Non Synch SENY (GHI)9.709.485.664.784.644.827.005.905.516.325.537.7210 Min Non Synch KEaxt (F)9.669.445.664.784.644.827.005.905.516.325.537.7210 Min Non Synch West (ABC	Day Ahead Market												
10 Min Spin SENY (GHI)14.4011.346.766.796.325.887.928.107.228.577.5715.6910 Min Spin East (F)14.3711.306.746.706.285.877.687.887.078.497.1015.5110 Min Spin West (ABCDE)12.748.935.485.014.344.995.915.535.846.115.2012.3910 Min Non Synch Long Island (K)9.709.485.684.874.684.837.246.135.656.416.017.9010 Min Non Synch NYC (J)10.6110.666.204.895.385.0710.938.446.256.946.748.2910 Min Non Synch SENY (GHI)9.709.485.684.874.684.837.246.135.656.416.017.9010 Min Non Synch SENY (GHI)9.709.485.684.874.684.837.246.135.656.416.017.9010 Min Non Synch East (F)9.669.445.664.784.644.827.005.905.516.325.537.7210 Min Non Synch West (ABCDE)8.887.354.664.504.154.605.695.165.085.154.927.0530 Min Long Island (K)8.927.404.674.594.194.615.935.365.225.235.407.23	10 Min Spin Long Island (K)	14.40	11.34	6.76	6.79	6.32	5.88	7.92	8.10	7.22	8.57	7.57	15.69
10 Min Spin East (F)14.3711.306.746.706.285.877.687.887.078.497.1015.5110 Min Spin West (ABCDE)12.748.935.485.014.344.995.915.535.846.115.2012.3910 Min Non Synch Long Island (K)9.709.485.684.874.684.837.246.135.656.416.017.9010 Min Non Synch NYC (J)10.6110.666.204.895.385.0710.938.446.256.946.748.2910 Min Non Synch SENY (GHI)9.709.485.684.874.684.837.246.135.656.416.017.9010 Min Non Synch SENY (GHI)9.709.485.684.874.684.837.246.135.656.416.017.9010 Min Non Synch East (F)9.669.445.664.784.644.827.005.905.516.325.537.7210 Min Non Synch West (ABCDE)8.887.354.664.504.154.605.695.165.085.154.927.0530 Min Long Island (K)8.927.404.674.594.194.615.935.365.225.235.407.23	10 Min Spin NYC (J)	15.32	12.52	7.29	6.80	7.01	6.12	11.61	10.41	7.81	9.10	8.31	16.08
10 Min Spin West (ABCDE)12.748.935.485.014.344.995.915.535.846.115.2012.3910 Min Non Synch Long Island (K)9.709.485.684.874.684.837.246.135.656.416.017.9010 Min Non Synch NYC (J)10.6110.666.204.895.385.0710.938.446.256.946.748.2910 Min Non Synch SENY (GHI)9.709.485.684.874.684.837.246.135.656.416.017.9010 Min Non Synch SENY (GHI)9.709.485.664.784.644.827.005.905.516.325.537.7210 Min Non Synch East (F)9.669.445.664.784.644.827.005.905.516.325.537.7210 Min Non Synch West (ABCDE)8.887.354.664.504.154.605.695.165.085.154.927.0530 Min Long Island (K)8.927.404.674.594.194.615.935.365.225.235.407.23	10 Min Spin SENY (GHI)	14.40	11.34	6.76	6.79	6.32	5.88	7.92	8.10	7.22	8.57	7.57	15.69
10 Min Non Synch Long Island (K)9.709.485.684.874.684.837.246.135.656.416.017.9010 Min Non Synch NYC (J)10.6110.666.204.895.385.0710.938.446.256.946.748.2910 Min Non Synch SENY (GHI)9.709.485.684.874.684.837.246.135.656.416.017.9010 Min Non Synch SENY (GHI)9.709.485.664.874.684.837.246.135.656.416.017.9010 Min Non Synch East (F)9.669.445.664.784.644.827.005.905.516.325.537.7210 Min Non Synch West (ABCDE)8.887.354.664.504.154.605.695.165.085.154.927.0530 Min Long Island (K)8.927.404.674.594.194.615.935.365.225.235.407.23	10 Min Spin East (F)	14.37	11.30	6.74	6.70	6.28	5.87	7.68	7.88	7.07	8.49	7.10	15.51
10 Min Non Synch NYC (J)10.6110.666.204.895.385.0710.938.446.256.946.748.2910 Min Non Synch SENY (GHI)9.709.485.684.874.684.837.246.135.656.416.017.9010 Min Non Synch East (F)9.669.445.664.784.644.827.005.905.516.325.537.7210 Min Non Synch West (ABCDE)8.887.354.664.504.154.605.695.165.085.154.927.0530 Min Long Island (K)8.927.404.674.594.194.615.935.365.225.235.407.23	10 Min Spin West (ABCDE)	12.74	8.93	5.48	5.01	4.34	4.99	5.91	5.53	5.84	6.11	5.20	12.39
10 Min Non Synch SENY (GHI)9.709.485.684.874.684.837.246.135.656.416.017.9010 Min Non Synch East (F)9.669.445.664.784.644.827.005.905.516.325.537.7210 Min Non Synch West (ABCDE)8.887.354.664.504.154.605.695.165.085.154.927.0530 Min Long Island (K)8.927.404.674.594.194.615.935.365.225.235.407.23	10 Min Non Synch Long Island (K)	9.70	9.48	5.68	4.87	4.68	4.83	7.24	6.13	5.65	6.41	6.01	7.90
10 Min Non Synch East (F)9.669.445.664.784.644.827.005.905.516.325.537.7210 Min Non Synch West (ABCDE)8.887.354.664.504.154.605.695.165.085.154.927.0530 Min Long Island (K)8.927.404.674.594.194.615.935.365.225.235.407.23	10 Min Non Synch NYC (J)	10.61	10.66	6.20	4.89	5.38	5.07	10.93	8.44	6.25	6.94	6.74	8.29
10 Min Non Synch West (ÅBCDE) 8.88 7.35 4.66 4.50 4.15 4.60 5.69 5.16 5.08 5.15 4.92 7.05 30 Min Long Island (K) 8.92 7.40 4.67 4.59 4.19 4.61 5.93 5.36 5.22 5.23 5.40 7.23	10 Min Non Synch SENY (GHI)	9.70	9.48	5.68	4.87	4.68	4.83	7.24	6.13	5.65	6.41	6.01	7.90
30 Min Long Island (K) 8.92 7.40 4.67 4.59 4.19 4.61 5.93 5.36 5.22 5.23 5.40 7.23	10 Min Non Synch East (F)	9.66	9.44	5.66	4.78	4.64	4.82	7.00	5.90	5.51	6.32	5.53	7.72
	10 Min Non Synch West (ABCDE)	8.88	7.35	4.66	4.50	4.15	4.60	5.69	5.16	5.08	5.15	4.92	7.05
30 Min NYC (1) 8 95 7 42 4 67 4 59 4 21 4 61 6 18 5 46 5 22 5 23 5 64 7 27	30 Min Long Island (K)	8.92	7.40	4.67	4.59	4.19	4.61	5.93	5.36	5.22	5.23	5.40	7.23
	30 Min NYC (J)	8.95	7.42	4.67	4.59	4.21	4.61	6.18	5.46	5.22	5.23	5.64	7.27
30 Min SENY (GHI) 8.92 7.40 4.67 4.59 4.19 4.61 5.93 5.36 5.22 5.23 5.40 7.23	30 Min SENY (GHI)	8.92	7.40	4.67	4.59	4.19	4.61	5.93	5.36	5.22	5.23	5.40	7.23
30 Min East (F) 8.88 7.35 4.66 4.50 4.15 4.60 5.69 5.13 5.08 5.15 4.92 7.05	30 Min East (F)	8.88	7.35	4.66	4.50	4.15	4.60	5.69	5.13	5.08	5.15	4.92	7.05
30 Min West (ABCDE) 8.88 7.35 4.66 4.50 4.15 4.60 5.69 5.13 5.08 5.15 4.92 7.05	20 Min Mast (ADODE)							=	= 10	=	- 4	1.00	7.05
	30 WIT West (ADCDE)	8.88	7.35	4.66	4.50	4.15	4.60	5.69	5.13	5.08	5.15	4.92	7.05
	Regulation	8.88 35.17	7.35 19.48	4.66 12.56	4.50 8.94	4.15 10.61	4.60 11.49	5.69 11.96	5.13 12.58	5.08 12.68	5.15 11.31	4.92 11.72	7.05 18.51

NYISO Markets Ancillary Services Statistics - Unweighted Price (\$/MWH) - DAM

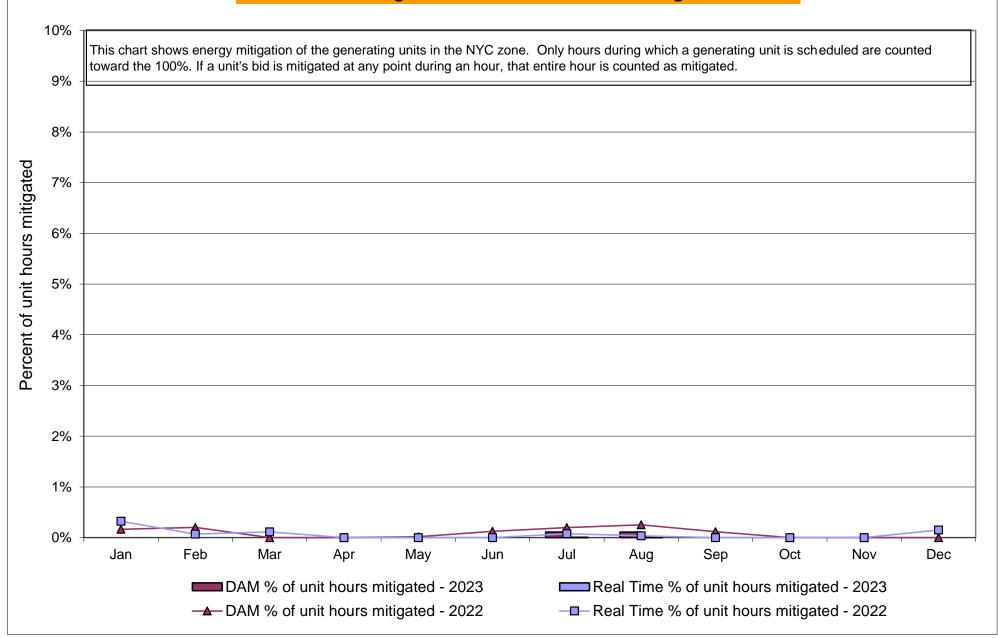
		CIS AIICI	naly bel	nees ola	131103 -	Unweign			$\mathbf{W} = \mathbf{W} + \mathbf{W}$	<u> </u>		
2023 RTC Market	<u>January</u>	<u>February</u>	March	<u>April</u>	<u>May</u>	June	<u>July</u>	<u>August</u>	<u>September</u>	<u>October</u>	November	<u>December</u>
10 Min Spin Long Island (K)	2.22	2.19	1.79	2.55	0.95	1.66	2.80					
10 Min Spin NYC (J)	2.22	2.13	1.83	2.84	1.07	2.60	4.96					
10 Min Spin SENY (GHI)	2.20	2.19	1.79	2.55	0.95	1.66	2.80					
10 Min Spin East (F)	2.21	2.15	1.67	2.23	0.82	0.96	2.00					
10 Min Spin West (ABCDE)	1.57	0.56	0.30	0.67	0.02	0.36	1.75					
10 Min Non Synch Long Island (K)	0.86	0.26	0.14	0.65	0.27	1.07	2.63					
10 Min Non Synch NYC (J)	0.89	0.27	0.18	0.95	0.39	2.01	4.79					
10 Min Non Synch SENY (GHI)	0.86	0.26	0.14	0.65	0.27	1.07	2.63					
10 Min Non Synch East (F)	0.85	0.22	0.02	0.34	0.14	0.37	1.83					
10 Min Non Synch West (ABCDE)	0.54	0.05	0.00	0.29	0.08	0.30	1.69					
30 Min Long Island (K)	0.16	0.10	0.13	0.61	0.21	1.00	2.48					
30 Min NYC (J)	0.16	0.10	0.15	0.68	0.22	1.00	3.16					
30 Min SENY (GHI)	0.16	0.10	0.13	0.61	0.21	1.00	2.48					
30 Min East (F)	0.14	0.05	0.00	0.29	0.08	0.30	1.69					
30 Min West (ABCDE)	0.14	0.05	0.00	0.29	0.08	0.30	1.69					
Regulation	7.44	10.40	8.29	7.55	4.86	6.16	6.81					
NYCA Regulation Movement	0.13	0.14	0.11	0.17	0.14	0.10	0.09					
<u>2022</u>	January	February	March	April	May	June	July	August	September .	October	November	December
RTC Market												
10 Min Spin Long Island (K)	11.75	7.55	4.73	2.39	3.15	5.06	4.34	6.79	2.49	1.72	3.59	26.50
10 Min Spin NYC (J)	11.75	7.81	4.92	2.53	3.72	5.51	4.88	8.90	2.71	1.87	3.71	26.72
10 Min Spin SENY (GHI)	11.75	7.55	4.73	2.39	3.15	5.06	4.34	6.79	2.49	1.72	3.59	26.50
10 Min Spin East (F)	11.68	7.55	4.71	2.36	2.98	4.03	4.03	5.27	2.29	1.72	3.28	23.41
10 Min Spin West (ABCDE)	7.59	5.49	1.27	1.03	1.75	2.47	1.58	3.05	0.99	0.40	1.06	14.59
10 Min Non Synch Long Island (K)	3.67	0.69	2.97	0.37	1.47	2.88	3.19	4.89	0.92	0.07	0.66	17.08
10 Min Non Synch NYC (J)	3.67	0.95	3.16	0.51	2.04	3.34	3.73	7.00	1.13	0.21	0.78	17.31
10 Min Non Synch SENY (GHI)	3.67	0.69	2.97	0.37	1.47	2.88	3.19	4.89	0.92	0.07	0.66	17.08
10 Min Non Synch East (F)	3.60	0.69	2.96	0.33	1.31	1.86	2.88	3.37	0.72	0.07	0.35	13.99
10 Min Non Synch West (ABCDE)	1.79	0.24	0.29	0.30	1.00	1.58	1.33	2.13	0.28	0.02	0.10	8.81
30 Min Long Island (K)	1.55	0.24	0.31	0.34	1.17	2.61	1.77	3.65	0.47	0.02	0.41	10.93
30 Min NYC (J)	1.55	0.24	0.31	0.34	1.34	2.74	1.85	4.43	0.52	0.02	0.41	11.11
30 Min SENY (GHI)	1.55	0.24	0.31	0.34	1.17	2.61	1.77	3.65	0.47	0.02	0.41	10.93
30 Min East (F)	1.48	0.24	0.29	0.30	1.00	1.58	1.46	2.13	0.28	0.02	0.10	7.84
30 Min West (ABCDE)	1.48	0.24	0.29	0.30	1.00	1.58	1.33	2.13	0.28	0.02	0.10	7.80
Regulation	31.59	17.95	12.23	7.77	8.36	14.11	7.96	9.46	12.79	8.03	9.52	25.14
NYCA Regulation Movement	0.16	0.17	0.14	0.10	0.13	0.20	0.18	0.23	0.22	0.16	0.16	0.19

NYISO Markets Ancillary Services Statistics - Unweighted Price (\$/MWH) - RTC

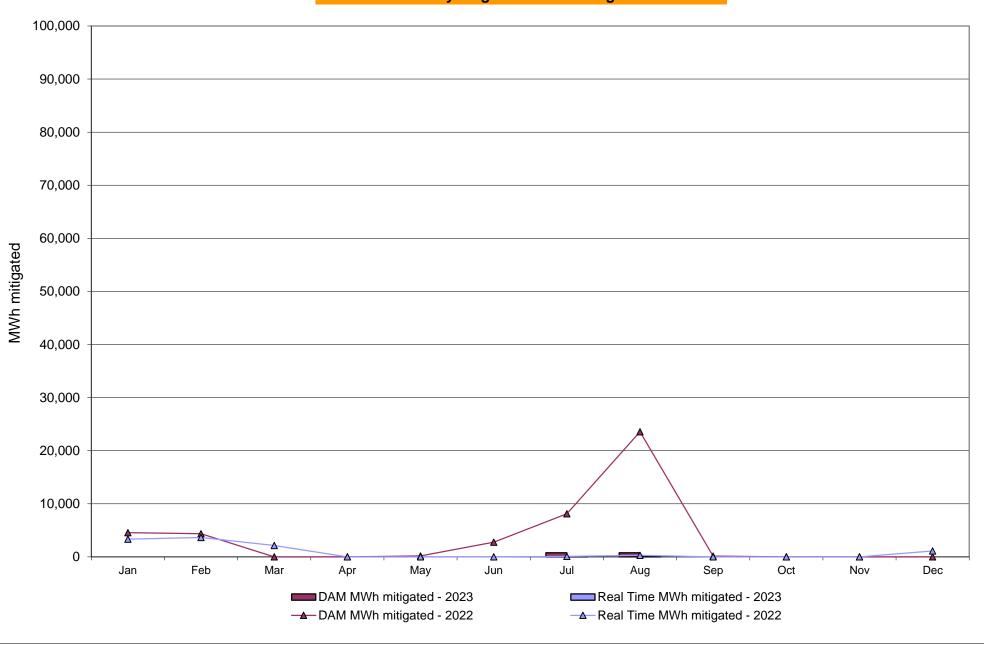
		RELS AIL	mary Der			Onweig			VVII J - IXI			
2023 Real Time Market	<u>January</u>	<u>February</u>	March	<u>April</u>	May	<u>June</u>	July	<u>August</u>	September	October	November	December
10 Min Spin Long Island (K)	4.22	4.51	3.28	3.42	1.48	2.02	2.18					
10 Min Spin Long Island (R)	4.22	4.53	3.28	3.72	1.61	2.89	4.30					
10 Min Spin SENY (GHI)	4.30	4.51	3.28	3.42	1.48	2.03	2.18					
10 Min Spin East (F)	4.20	4.46	3.19	3.23	1.37	1.38	1.56					
10 Min Spin West (ABCDE)	3.10	2.24	0.97	0.89	0.36	0.38	1.26					
10 Min Non Synch Long Island (K)	1.81	0.50	0.15	0.89	0.29	1.07	1.83					
10 Min Non Synch NYC (J)	1.89	0.52	0.15	1.19	0.43	1.94	3.95					
10 Min Non Synch SENY (GHI)	1.81	0.50	0.15	0.89	0.29	1.07	1.83					
10 Min Non Synch East (F)	1.79	0.45	0.05	0.70	0.19	0.43	1.21					
10 Min Non Synch West (ABCDE)	1.15	0.01	0.00	0.21	0.05	0.14	1.02					
30 Min Long Island (K)	0.39	0.05	0.09	0.40	0.16	0.77	1.64					
30 Min NYC (J)	0.39	0.05	0.09	0.47	0.16	0.77	2.28					
30 Min SENY (GHI)	0.39	0.05	0.09	0.40	0.16	0.77	1.64					
30 Min East (F)	0.36	0.01	0.00	0.21	0.05	0.14	1.02					
30 Min West (ABCDE)	0.36	0.01	0.00	0.21	0.05	0.14	1.02					
Regulation	8.46	12.64	9.44	8.10	5.52	6.30	6.30					
NYCA Regulation Movement	0.12	0.14	0.12	0.16	0.14	0.10	0.09					
<u>2022</u>	January	February	March	April	May	June	July	August	September	October	November	December
Real Time Market												
10 Min Spin Long Island (K)	17.99	9.02	6.90	3.15	2.68	4.93	6.01	10.69	3.49	3.23	7.82	36.64
10 Min Spin NYC (J)	18.04	9.27	7.04	3.27	3.17	5.46	6.66	12.88	3.74	3.41	8.01	36.89
10 Min Spin SENY (GHI)	17.99	9.02	6.90	3.15	2.68	4.93	6.01	10.69	3.49	3.23	7.82	36.64
10 Min Spin East (F)	17.97	9.02	6.90	3.15	2.62	4.39	5.65	8.61	3.27	3.22	7.54	34.02
10 Min Spin West (ABCDE)	13.47	7.56	2.14	1.83	1.76	3.13	2.70	5.68	1.84	1.40	3.02	22.15
10 Min Non Synch Long Island (K)	5.34	0.59	4.05	0.40	0.43	2.42	4.26	6.67	0.81	0.38	2.63	23.83
10 Min Non Synch NYC (J)	5.40	0.84	4.19	0.51	0.92	2.95	4.90	8.85	1.06	0.56	2.81	24.09
10 Min Non Synch SENY (GHI)	5.34	0.59	4.05	0.40	0.43	2.42	4.26	6.67	0.81	0.38	2.63	23.83
10 Min Non Synch East (F)	5.33	0.59	4.05	0.40	0.37	1.88	3.90	4.58	0.59	0.37	2.35	21.21
10 Min Non Synch West (ABCDE)	2.46	0.20	0.19	0.29	0.34	1.51	1.79	2.37	0.25	0.01	0.10	12.80
30 Min Long Island (K)	1.42	0.20	0.16	0.29	0.40	2.05	2.28	4.29	0.47	0.01	0.38	11.54
30 Min NYC (J)	1.42	0.20	0.16	0.29	0.56	2.20	2.41	5.15	0.52	0.01	0.38	11.73
30 Min SENY (GHI)	1.42	0.20	0.16	0.29	0.40	2.05	2.28	4.29	0.47	0.01	0.38	11.54
30 Min East (F)	1.41	0.20	0.16	0.29	0.34	1.51	1.92	2.21	0.25	0.01	0.10	8.92
30 Min West (ABCDE)	1.41	0.20	0.16	0.29	0.34	1.51	1.79	2.21	0.25	0.01	0.10	8.87
Regulation	33.92	18.10	11.81	8.22	8.23	11.84	8.95	11.52	11.36	8.91	12.84	28.95
NYCA Regulation Movement	0.16	0.17	0.15	0.10	0.13	0.20	0.18	0.23	0.23	0.16	0.15	0.19

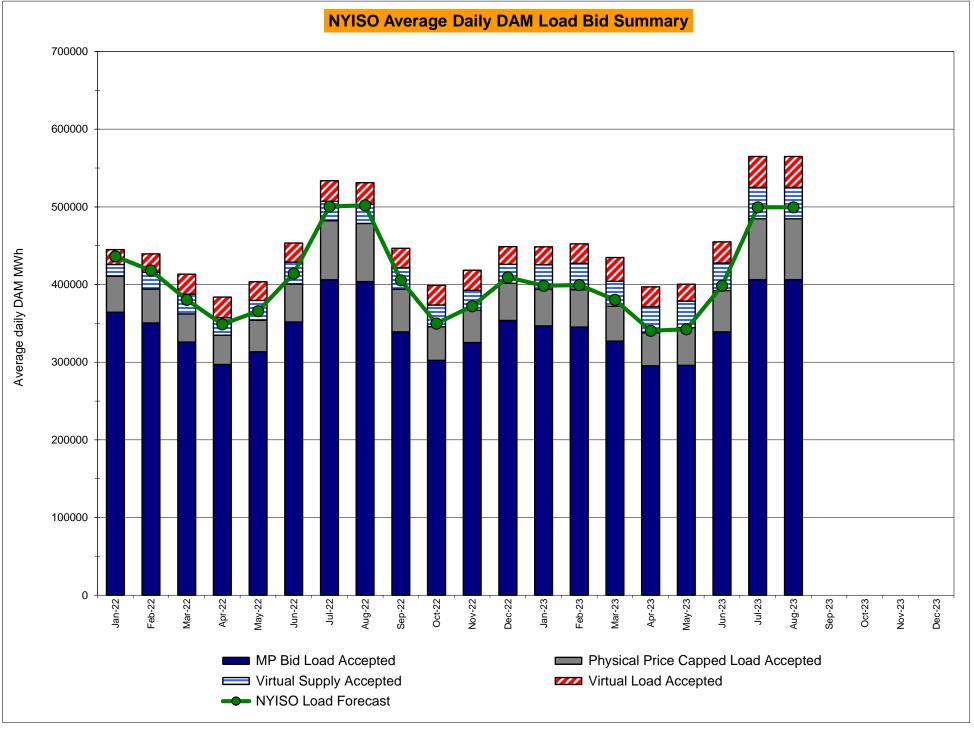
NYISO Markets Ancillary Services Statistics - Unweighted Price (\$/MWH) - RT

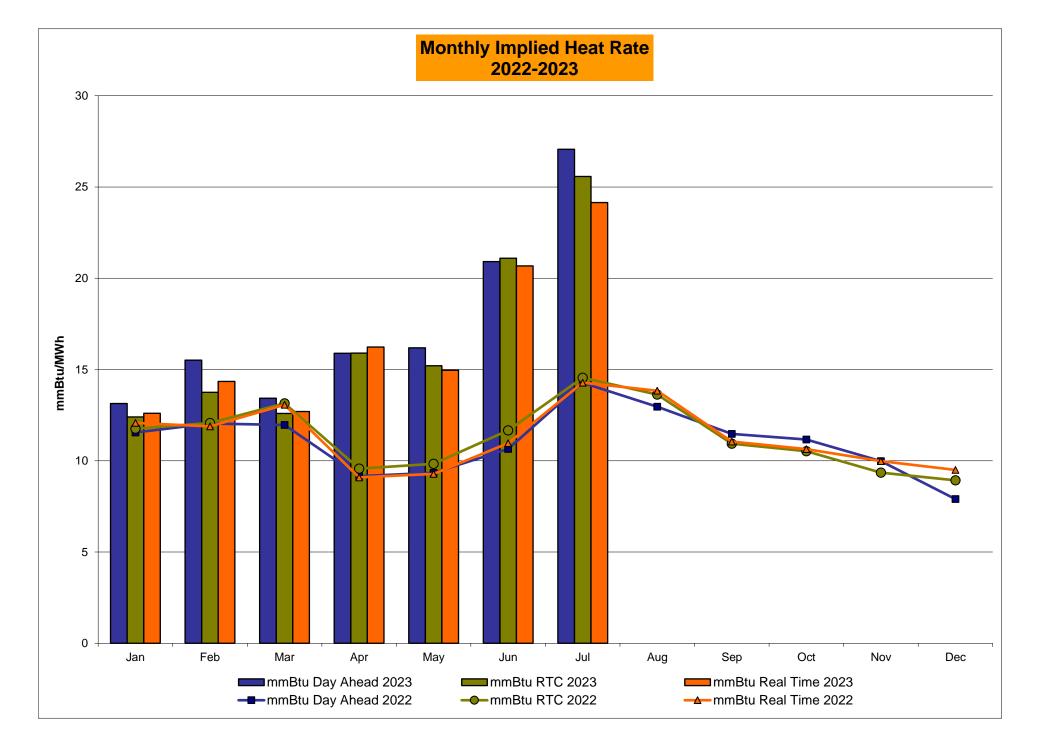
NYISO In City Energy Mitigation - AMP (NYC Zone) 2022 - 2023 Percentage of committed unit-hours mitigated



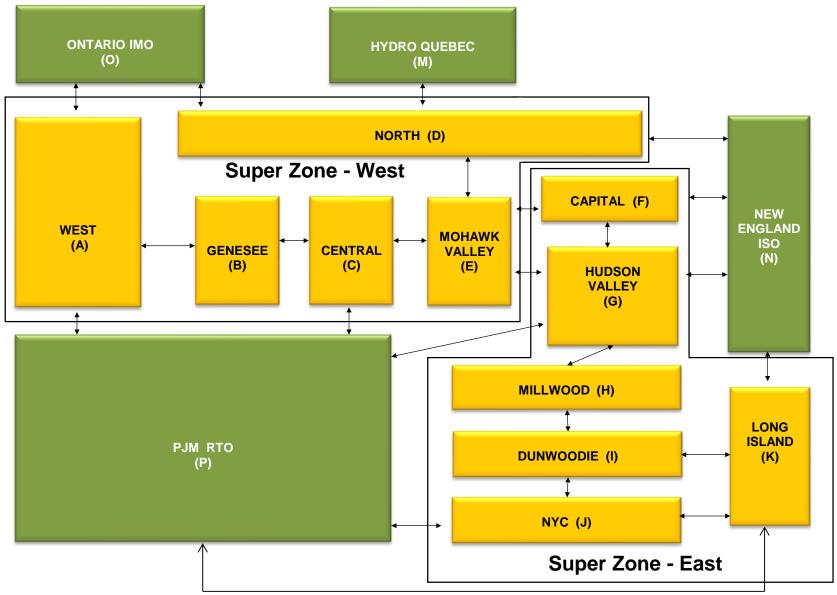
NYISO In City Energy Mitigation (NYC Zone) 2022 - 2023 Monthly megawatt hours mitigated








NYISO LBMP ZONES




Market Mitigation and Analysis Prepared: 8/9/2023 4:51 PM

Billing Codes for Chart C

Chart - C Category Name	Billing Code	Billing Category Name
Bid Production Cost Guarantee Balancing	81203	Balancing NYISO Bid Production Cost Guarantee - Internal Units
Bid Production Cost Guarantee Balancing	81204	Balancing NYISO Bid Production Cost Guarantee - External Units
Bid Production Cost Guarantee Balancing	81205	Balancing NYISO Bid Production Cost Guarantee Expenditure due to Curtailed Imports
Bid Production Cost Guarantee Balancing	81208	Balancing NYISO Bid Production Cost Guarantee - Internal Units
Bid Production Cost Guarantee Balancing	81209	Balancing NYISO Bid Production Cost Guarantee - External Units
Bid Production Cost Guarantee Balancing	81213	Balancing NYISO Bid Production Cost Guarantee Expenditure due to Curtailed Imports
Bid Production Cost Guarantee DAM	81201	DAM NYISO Bid Production Cost Guarantee - Internal Units
Bid Production Cost Guarantee DAM	84001	EDRP/SCR Demand Response - Local
Bid Production Cost Guarantee DAM	84101	EDRP/SCR Demand Response - NYISO Wide
Bid Production Cost Guarantee DAM	81401	DAM Price Responsive Load Program
Bid Production Cost Guarantee DAM	81202	DAM NYISO Bid Production Cost Guarantee - External Units
Bid Production Cost Guarantee DAM	81206	DAM NYISO Bid Production Cost Guarantee - Internal Units
Bid Production Cost Guarantee DAM	81207	DAM NYISO Bid Production Cost Guarantee - External Units
Bid Production Cost Guarantee DAM Virtual	81501	DAM Virtual Bid Production Cost Guarantee
DAM Contract Balancing	81315	DAM Contract Balancing
DAM Contract Balancing	81317	DAM Contract Balancing
Local Reliability Balancing	81002	Balancing Local Reliability Bid Production Cost Guarantee
Local Reliability Balancing	83901	Margin Restoration (MOB) Revenue
Local Reliability DAM	81001	DAM Local Reliability Bid Production Cost Guarantee
NYISO Cost of Operations	80901	NYISO Cost Of Operations
NYISO Cost of Operations	80902	NYISO Cost Of Operations
NYISO Cost of Operations	83501	NYISO Cost Of Operations
NYISO Cost of Operations	83502	NYISO Cost Of Operations
Residuals Balancing	81302	Balancing Market Energy Residual
Residuals Balancing	81304	Balancing Market Loss Residual
Residuals Balancing	81305	Balancing Market Congestion Balancing
Residuals Balancing	81306	Emergency Energy Purchases
Residuals Balancing	81307	Emergency Energy Sales
Residuals Balancing	81309	Balancing Market Energy Residual
Residuals Balancing	81311	Balancing Market Loss Residual
Residuals Balancing	81312	Balancing Market Congestion Balancing
Residuals Balancing	81313	Emergency Energy Purchases
Residuals Balancing	81314	Emergency Energy Sales
Residuals DAM	81301	Day Ahead Market Energy Residual
Residuals DAM	81303	Day Ahead Market Loss Residual
Residuals DAM	81308	Day Ahead Market Energy Residual
Residuals DAM	81310	Day Ahead Market Loss Residual





* Excludes ICAP payments.





Virtual Load and Supply Zonal Statistics (Average MWh/day) - 2023


		1															
		Virtual L		Virtual St				Virtual L	oad Bid	Virtual Su				Virtual L		Virtual Su	
			Not		Not				Not		Not				Not		Not
Zone	Date	Scheduled	Scheduled	Scheduled	Scheduled	Zone	Date	Scheduled	Scheduled	Scheduled	Scheduled	Zone	Date	Scheduled	Scheduled	Scheduled	Scheduled
WEST	Jan-23		1,605	5,555	1,026	MHK VL	Jan-23	1,312	1,038	1,590	558	DUNWOD	Jan-23	862	1,623	1,884	
	Feb-23			6,652	1,270		Feb-23	1,146		2,484	436		Feb-23	1,366	1,793	2,082	
	Mar-23			5,353	2,062	_	Mar-23	1,815	829	1,488	1,135		Mar-23	2,505	1,556	2,093	
	Apr-23		1,561 1,636	5,939 3,868	1,245 1,941	_	Apr-23	1,182 1,165	841 1,312	1,556 2,365	450 567		Apr-23	1,941 1,434	1,615 1,391	1,682 2,719	633 680
	May-23 Jun-23		2,289	4,717	1,941	_	May-23 Jun-23	1,165	1,312	2,365	585		May-23 Jun-23	2,342	2,422	2,719	522
	Jul-23		,	4,717	1,796	_	Jul-23	1,774	1,292	2,009	350		Jul-23	5,415	3,132	1,968	592
	Aug-23		2,400	4,471	1,790	_	Aug-23	1,402	1,292	2,900	350		Aug-23	5,415	3,132	1,900	592
	Sep-23						Sep-23						Sep-23				
	Oct-23					_	Oct-23						Oct-23				
	Nov-23					_	Nov-23						Nov-23				
	Dec-23					_	Dec-23						Dec-23				
GENESE	lan 00	1.005	400	1,438	255	CAPITL	Jan-23	4 700	834	1,824	917	N.Y.C.	Jan-23	2,674	2,287	4 540	977
GENESE	Jan-23 Feb-23	,	469 523	1,438	255	CAPITL	Jan-23 Feb-23	1,762 1,902	1,166	2,655	729	N. T.C.	Feb-23	2,674	2,287 2,398	4,516 3,564	977
	Mar-23		495	1,460	905	_	Mar-23	3,256	1,100	2,655	594		Mar-23	2,003	2,398	4,646	
	Apr-23		746		584	_	Apr-23		960	2,434	695		Apr-23	2,230	1,683	3,490	
	May-23		408	1,807	568		May-23	1,691	681	2,810	736		May-23	2,062	2,034	4,284	
	Jun-23	933	520	1,811	529	-	Jun-23	2,121	783	3,359	808		Jun-23	4,139	2,409	3,742	1,700
	Jul-23				394	_	Jul-23	2,610		3,616	1,027		Jul-23	9,758	3,758	3,562	1,862
	Aug-23			.,			Aug-23	_,		-,	.,==		Aug-23	-,	-,	-,	.,
	Sep-23						Sep-23						Sep-23				
	Oct-23					_	Oct-23						Oct-23				
	Nov-23						Nov-23						Nov-23				
	Dec-23						Dec-23						Dec-23				
NORTH	Jan-23	1,246	284	2,910	1,072	HUD VL	Jan-23	835	1,168	5,672	1,513	LONGIL	Jan-23	4,119	2,358	2,370	1,687
	Feb-23		302	2,854	1,432		Feb-23		1,484	5,382	1,297		Feb-23	4,408	2,440	2,494	
	Mar-23		383	3,605	1,395		Mar-23	2,224	1,049	5,815	1,357		Mar-23	5,725	1,753	1,778	
	Apr-23	615	332	3,338	854		Apr-23	896	846	8,301	7,864		Apr-23	4,436	1,401	2,087	746
	May-23	938	184	2,274	964		May-23	1,119	937	7,383	13,585		May-23	3,608	1,817	2,640	1,073
	Jun-23	1,032	148	2,685	629		Jun-23	1,784	1,120	8,337	7,759		Jun-23	5,238	2,124	1,770	1,359
	Jul-23		179	3,193	699		Jul-23	1,397	1,690	12,207	2,396		Jul-23	6,977	3,999	2,319	1,911
	Aug-23						Aug-23						Aug-23				
	Sep-23						Sep-23						Sep-23				
	Oct-23						Oct-23						Oct-23				
	Nov-23						Nov-23						Nov-23				
	Dec-23						Dec-23						Dec-23				
CENTRL	Jan-23	5,294	1,193	1,715	563	MILLWD	Jan-23	649	1,103	2,019	278	NYISO	Jan-23	23,122	13,963	31,494	9,165
O LIVING	Feb-23		1,526	2,219	703		Feb-23	888	1,228	2,010	434	11100	Feb-23	25.071	16,000	33,885	9,552
	Mar-23	,	843	1,355	1,520	_	Mar-23	1,616	992	1,938	736		Mar-23	30,654	13,262	32,086	12,525
	Apr-23		914	1,546	855	_	Apr-23	1,564	853	1,566	831		Apr-23	25,387	11,752	33,625	15,856
	May-23		1,357	1,858	830		May-23	995	1,119	2,250	784		May-23	21,553	12,874	34,260	23,216
	Jun-23		1,442	2,305	784		Jun-23	1,392	1,329	2,385	667		Jun-23	27,199	15,886	35,419	
	Jul-23		1,609	2,416	423		Jul-23	4,935	1,437	1,914	1,124		Jul-23	39,618	20,771	40,598	12,575
	Aug-23			, -			Aug-23	,					Aug-23		·	,	
	Sep-23						Sep-23						Sep-23				
	Oct-23						Oct-23						Oct-23				
	Nov-23						Nov-23						Nov-23				
	Dec-23						Dec-23						Dec-23				









































2023 January February March Ann Max June July Auaut September October November December 10 Min Spin Long Island (K) 6.60 8.48 7.31 7.07 5.74 5.29 6.56 10 Min Spin SENY (GHI) 6.60 8.48 7.31 7.07 5.74 5.29 6.56 10 Min Spin Eaxt (F) 6.56 8.66 7.07 5.74 5.29 6.56 5.76 5.29 6.56 5.76 6.56 5.76 5.29 6.56 5.76 5.29 6.56 5.76 5.29 5.34 5.29 5.34 5.29 5.34 5.77 5.04 5.77 5.04 5.77 5.04 5.79 9.03 5.77 5.02 4.42 4.48 4.52 4.28 6.10 5.39 5.30 5.37 5.36 5.39 5.31 5.62 4.42 4.49 4.16 4.09 5.29 5.31 5.62 4.42 4.49 4.16									- 11-				
10 Mm Spin Lang Island (K) 6.60 8.46 7.31 7.07 5.74 5.29 6.56 10 Mm Spin SENY (GHI) 6.60 8.46 7.31 7.07 5.74 5.29 6.56 10 Mm Spin SENY (GHI) 6.60 8.46 7.31 7.07 5.74 5.29 6.56 10 Mm Spin SENY (GHI) 6.56 8.06 7.07 6.73 5.30 4.87 6.25 10 Mm Non Synch KOC (J) 5.18 6.42 4.47 5.04 5.79 9.03 10 Mm Non Synch back (F) 5.12 5.82 4.48 4.68 4.52 4.28 6.10 10 Mm Non Synch back (F) 5.11 5.62 4.42 4.49 4.16 4.09 5.30 30 Mm Long Island (K) 5.15 6.14 4.70 4.95 4.61 4.59 6.70 30 Mm East (F) 5.15 6.14 4.70 4.95 6.637 8.66 30 Mm Key (ABCDE) 5.11 5.62 4.42 4.49 4.16 4.09 <th><u>2023</u></th> <th>January</th> <th>February</th> <th>March</th> <th>April</th> <th>May</th> <th>June</th> <th>July</th> <th>August</th> <th>September</th> <th>October</th> <th>November</th> <th>December</th>	<u>2023</u>	January	February	March	April	May	June	July	August	September	October	November	December
10 Min Spin NYC (J) 6.63 8.68 7.38 7.20 5.81 6.37 9.18 10 Min Spin ESKY (GH) 6.66 8.66 7.07 6.73 5.30 4.87 6.25 10 Min Spin East (F) 6.56 8.66 7.07 6.73 5.30 4.87 6.25 10 Min Non Synch Long Island (K) 5.16 6.22 4.97 4.71 6.40 10 Min Non Synch SENY (GH) 5.16 6.42 4.27 5.02 4.97 4.71 6.40 10 Min Non Synch SENY (GH) 5.16 6.22 4.42 4.49 4.16 4.09 5.30 30 Min Long Island (K) 5.15 6.62 4.42 4.49 4.16 4.59 6.70 30 Min Long Island (K) 5.15 6.62 4.42 4.49 4.16 4.59 6.70 30 Min East (F) 5.11 5.62 4.42 4.49 4.16 4.59 6.37 30 Min East (F) 5.11 5.62 4.42 4.49 4.16 4.09 5.28 2022 Janary Eebruary Mare 7	Day Ahead Market												
10 Min Spin NYC (J) 6.63 8.68 7.38 7.20 5.81 6.37 9.18 10 Min Spin ESKY (GH) 6.66 8.66 7.07 6.73 5.30 4.87 6.25 10 Min Spin East (F) 6.56 8.66 7.07 6.73 5.30 4.87 6.25 10 Min Non Synch Long Island (K) 5.16 6.22 4.97 4.71 6.40 10 Min Non Synch SENY (GH) 5.16 6.42 4.27 5.02 4.97 4.71 6.40 10 Min Non Synch SENY (GH) 5.16 6.22 4.42 4.49 4.16 4.09 5.30 30 Min Long Island (K) 5.15 6.62 4.42 4.49 4.16 4.59 6.70 30 Min Long Island (K) 5.15 6.62 4.42 4.49 4.16 4.59 6.70 30 Min East (F) 5.11 5.62 4.42 4.49 4.16 4.59 6.37 30 Min East (F) 5.11 5.62 4.42 4.49 4.16 4.09 5.28 2022 Janary Eebruary Mare 7	10 Min Spin Long Island (K)	6.60	8.46	7.31	7.07	5.74	5.29	6.56					
10 Min Spin East (r) 6.56 8.06 7.07 6.73 5.30 4.87 6.25 10 Min Spin West (ABCDE) 5.16 6.22 4.72 5.02 4.97 4.71 6.40 10 Min Non Synch Long Island (K) 5.16 6.22 4.72 5.02 4.97 4.71 6.40 10 Min Non Synch SNrO SNrO SNrO SNrO SNrO SNrO SNrO SNrO		6.63	8.68	7.38	7.20	5.81	6.37	9.18					
10 Min Spin West (ABCDE) 5.41 6.73 4.45 4.67 4.29 4.27 5.34 10 Min Non Synch Long Island (K) 5.16 6.22 4.72 5.02 4.97 4.71 6.40 10 Min Non Synch NYC (J) 5.16 6.22 4.72 5.02 4.97 4.71 6.40 10 Min Non Synch SENY (GHI) 5.16 6.22 4.72 5.02 4.97 4.71 6.40 10 Min Non Synch SENY (GHI) 5.16 6.22 4.72 5.02 4.97 4.71 6.40 30 Min Dong Synch SENY (GHI) 5.16 6.22 4.42 4.49 4.16 4.09 5.30 30 Min Long Island (K) 5.15 6.14 4.70 4.95 4.61 4.59 6.70 30 Min NESN/ (GHI) 5.15 6.02 4.62 4.83 4.61 4.09 5.28 30 Min Nest (ABCDE) 5.11 5.62 4.42 4.49 4.16 4.09 5.28 30 Min Nest (ABCDE) 5.11 5.62 4.42 4.49 4.16 4.09 5.28 2022 Janua	10 Min Spin SENY (GHI)	6.60	8.46	7.31	7.07	5.74	5.29	6.56					
10 Min Non Synch Long Island (K) 5.16 6.22 4.72 5.02 4.97 4.71 6.40 10 Min Non Synch YC (J) 5.16 6.42 4.72 5.02 4.97 4.71 6.40 10 Min Non Synch YC (J) 5.16 6.42 4.72 5.02 4.97 4.71 6.40 10 Min Non Synch Yex (MACDE) 5.12 5.82 4.48 4.52 4.28 6.10 10 Min Non Synch West (ABCDE) 5.15 6.02 4.65 4.83 4.61 4.51 5.59 30 Min Long Island (K) 5.15 6.02 4.66 4.83 4.61 4.51 5.59 30 Min SENY (GHI) 5.15 6.02 4.66 4.83 4.61 4.51 5.59 30 Min SENY (GHI) 5.15 6.02 4.62 4.49 4.16 4.09 5.28 30 Min East (F) 5.11 5.62 4.42 4.49 4.16 4.09 5.28 ageulation 7.82 11.71 9.65 9.88 7.36 6.37 8.66 10 Min Spin Long Island (K) 14.40 11.3	10 Min Spin East (F)	6.56	8.06	7.07	6.73	5.30	4.87	6.25					
10 Min Non Synch Long Island (K) 5.16 6.22 4.72 5.02 4.97 4.71 6.40 10 Min Non Synch YC (J) 5.18 6.42 4.72 5.02 4.97 4.71 6.40 10 Min Non Synch YC (J) 5.16 6.22 4.72 5.02 4.97 4.71 6.40 10 Min Non Synch YEX (JACDE) 5.12 5.82 4.48 4.52 4.28 6.10 10 Min Non Synch West (ABCDE) 5.15 6.02 4.65 4.83 4.61 4.51 5.59 30 Min Long Island (K) 5.15 6.02 4.65 4.83 4.61 4.51 5.59 30 Min SENY (GHI) 5.15 6.02 4.65 4.83 4.61 4.59 5.28 30 Min Sext (F) 5.11 5.62 4.42 4.49 4.16 4.09 5.28 30 Min East (F) 5.11 5.62 4.42 4.49 4.16 4.09 5.28 30 Min East (F) 5.11 5.62 4.42 4.49 4.16 4.09 5.28 5.86 7.92 8.10 7.22 8.57<	10 Min Spin West (ABCDE)	5.41	6.73	4.45	4.67	4.29	4.27	5.34					
10 Min Non Šynch SENV (GHI) 5.16 6.22 4.72 5.02 4.97 4.71 6.40 10 Min Non Šynch SENV (GHI) 5.12 5.82 4.48 4.66 4.52 4.28 6.10 30 Min Long Island (K) 5.15 6.02 4.62 4.83 4.61 4.59 6.70 30 Min NVC (J) 5.15 6.02 4.65 4.83 4.61 4.59 6.70 30 Min NVC (J) 5.15 6.02 4.65 4.83 4.61 4.59 6.70 30 Min Vest (ABCDE) 5.11 5.62 4.42 4.49 4.16 4.09 5.28 30 Min Vest (ABCDE) 5.11 5.62 4.42 4.49 4.16 4.09 5.28 30 Min Vest (ABCDE) 5.11 5.62 4.42 4.49 4.16 4.09 5.28 Regulation 7.82 11.71 9.65 9.88 7.36 6.37 8.66 10 Min Spin Long Island (K) 14.40 11.34 6.76 6.79 6.32 5.88 7.92 8.10 7.22 8.57 7.57 15.	10 Min Non Synch Long Island (K)												
10 Min Non Synch East (F) 5.12 5.82 4.48 4.68 4.52 4.28 6.10 10 Min Non Synch West (ABCDE) 5.11 5.62 4.42 4.49 4.16 4.09 5.30 30 Min Long Island (K) 5.15 6.14 4.70 4.95 4.61 4.59 6.70 30 Min SerNY (GHI) 5.15 6.14 4.70 4.95 4.61 4.50 5.59 30 Min East (F) 5.11 5.62 4.42 4.49 4.16 4.09 5.28 30 Min SerNY (GHI) 5.15 6.22 4.42 4.49 4.16 4.09 5.28 30 Min West (ABCDE) 5.11 5.62 4.42 4.49 4.16 4.09 5.28 30 Min Spin Long Island (K) 5.11 5.62 4.42 4.49 4.16 4.09 5.28 30 Min Spin Long Island (K) 14.40 11.34 6.76 6.82 5.88 7.92 8.10 7.22 8.57 7.57 15.69 10 Min Spin SENY (GHI) 14.40 11.34 6.76 6.79 6.32 5.88 <													
10 Min Non Synch East (F) 5.12 5.82 4.48 4.68 4.52 4.28 6.10 10 Min Non Synch West (ABCDE) 5.11 5.62 4.42 4.49 4.16 4.09 5.30 30 Min Long Island (K) 5.15 6.14 4.70 4.95 4.61 4.59 6.70 30 Min SerNY (GHI) 5.15 6.14 4.70 4.95 4.61 4.50 5.59 30 Min East (F) 5.11 5.62 4.42 4.49 4.16 4.09 5.28 30 Min SerNY (GHI) 5.15 6.22 4.42 4.49 4.16 4.09 5.28 30 Min West (ABCDE) 5.11 5.62 4.42 4.49 4.16 4.09 5.28 30 Min Spin Long Island (K) 5.11 5.62 4.42 4.49 4.16 4.09 5.28 30 Min Spin Long Island (K) 14.40 11.34 6.76 6.82 5.88 7.92 8.10 7.22 8.57 7.57 15.69 10 Min Spin SENY (GHI) 14.40 11.34 6.76 6.79 6.32 5.88 <	10 Min Non Synch SENY (GHI)	5.16	6.22	4.72	5.02	4.97	4.71	6.40					
30 Min Long Island (K) 5.15 6.02 4.65 4.83 4.61 4.51 5.59 30 Min SENY (GHI) 5.15 6.14 4.70 4.95 4.61 4.59 6.70 30 Min SENY (GHI) 5.15 6.02 4.62 4.49 4.16 4.09 5.28 30 Min SENY (GHI) 5.11 5.62 4.42 4.49 4.16 4.09 5.28 30 Min Spin VSet (ABCDE) 5.11 5.62 4.42 4.49 4.16 4.09 5.28 30 Min Spin Nro (J) 7.82 11.71 9.65 9.88 7.36 6.37 8.66 Day Ahead Market 10 Min Spin Nro (J) 15.32 2.52 7.29 6.80 7.01 6.12 11.61 10.41 7.81 9.10 8.57 7.57 15.69 10 Min Spin Nro (J) 15.32 2.52 7.29 6.80 7.01 6.12 11.61 10.41 7.81 9.10 8.16.08 10 Min Spin SenY (GHI) 14.40 11.34 6.76 6.79 6.32 5.88 7.92 8.10 <td></td>													
30 Min Long Island (K) 5.15 6.02 4.65 4.83 4.61 4.51 5.59 30 Min SENY (GHI) 5.15 6.14 4.70 4.95 4.61 4.59 6.70 30 Min SENY (GHI) 5.15 6.02 4.62 4.43 4.61 4.51 5.59 30 Min SENY (GHI) 5.15 6.02 4.42 4.49 4.16 4.09 5.28 30 Min Sent (F) 5.11 5.62 4.42 4.49 4.16 4.09 5.28 30 Min Spin NG (MSENY (GHI) 5.11 5.62 4.42 4.49 4.16 4.09 5.28 2022 January February March April May June July August September October November December 10 Min Spin NYC (J) 15.32 2.52 7.29 6.80 7.01 6.12 11.61 10.41 7.81 9.10 8.57 7.57 15.69 10 Min Spin SenY (GHI) 14.40 11.34 6.76 6.79 6.32 5.88 7.92 8.10 7.22 8.57 <td></td>													
30 Min NYC (J) 5.15 6.14 4.70 4.95 4.61 4.59 6.70 30 Min SENY (GHI) 5.15 6.02 4.65 4.83 4.61 4.51 5.59 30 Min East (F) 5.11 5.62 4.42 4.49 4.16 4.09 5.28 30 Min West (ABCDE) 5.11 5.62 4.42 4.49 4.16 4.09 5.28 Regulation 7.82 11.71 9.65 9.88 7.36 6.37 8.66 Data Market 10 Min Spin Long Island (K) 14.40 11.34 6.76 6.79 6.32 5.88 7.92 8.10 7.22 8.57 7.57 15.69 10 Min Spin NYC (J) 15.32 12.52 7.29 6.80 7.01 6.12 11.61 10.41 7.81 9.10 8.31 16.08 10 Min Spin SENY (GHI) 14.40 11.34 6.76 6.79 6.32 5.88 7.92 8.10 7.22 8.57 7.57 15.69 10 Min Spin Estry (GHI) 14.40 11.34 6.76 6	30 Min Long Island (K)	5.15		4.65	4.83								
30 Min SENY (GHI) 5.15 6.02 4.65 4.83 4.61 4.51 5.59 30 Min East (F) 5.11 5.62 4.42 4.49 4.16 4.09 5.28 30 Min West (ABCDE) 5.11 5.62 4.42 4.49 4.16 4.09 5.28 Regulation 7.82 11.71 9.65 9.88 7.36 6.37 8.66 2022 January February March April May June July August September October November December 10 Min Spin Long Island (K) 14.40 11.34 6.76 6.79 6.32 5.88 7.92 8.10 7.22 8.57 7.57 15.69 10 Min Spin SPN (GHI) 14.40 11.34 6.76 6.79 6.32 5.88 7.92 8.10 7.22 8.57 7.57 15.69 10 Min Spin Sen Y (GHI) 14.40 11.34 6.76 6.79 6.32 5.88 7.92 8.10 7.22 8.57 7.57 15.69 10 Min Spin East (F) 14.37 </td <td>30 Min NYC (J)</td> <td>5.15</td> <td></td> <td>4.70</td> <td>4.95</td> <td>4.61</td> <td></td> <td></td> <td></td> <td></td> <td></td> <td></td> <td></td>	30 Min NYC (J)	5.15		4.70	4.95	4.61							
30 Min East (F) 5.11 5.62 4.42 4.49 4.16 4.09 5.28 30 Min West (ABCDE) 5.11 5.62 4.42 4.49 4.16 4.09 5.28 Regulation 7.82 11.71 9.65 9.88 7.36 6.37 8.66 2022 January February March April May June July August September October November December 10 Min Spin Long Island (K) 14.40 11.34 6.76 6.79 6.32 5.88 7.92 8.10 7.22 8.57 7.57 15.69 10 Min Spin SenY (GHI) 14.40 11.34 6.76 6.79 6.32 5.88 7.92 8.10 7.22 8.57 7.57 15.69 10 Min Spin SeNY (GHI) 14.40 11.34 6.76 6.79 6.32 5.88 7.92 8.10 7.22 8.57 7.57 15.69 10 Min Spin East (F) 14.37 11.30 6.74 6.70 6.32 5.88 7.92 8.10 7.22 8.57 <	30 Min SENY (GHI)												
30 Min West (ÅBCDE) Regulation 5.11 5.62 4.42 4.49 4.16 4.09 5.28 Regulation 7.82 11.71 9.65 9.88 7.36 6.37 8.66 2022 January February March April May June July August September October November December 10 Min Spin Long Island (K) 14.40 11.34 6.76 6.79 6.32 5.88 7.92 8.10 7.22 8.57 7.57 15.69 10 Min Spin Spin SVC (J) 15.32 12.52 7.29 6.80 7.01 6.12 11.61 10.41 7.82 8.57 7.57 15.69 10 Min Spin SENY (GHI) 14.40 11.34 6.76 6.79 6.32 5.88 7.92 8.10 7.22 8.57 7.57 15.69 10 Min Spin SENY (GHI) 14.40 11.34 6.76 6.79 6.32 5.88 7.92 8.10 7.22 8.57 7.57 <t< td=""><td>30 Min East (F)</td><td></td><td></td><td></td><td></td><td></td><td></td><td></td><td></td><td></td><td></td><td></td><td></td></t<>	30 Min East (F)												
Regulation 7.82 11.71 9.65 9.88 7.36 6.37 8.66 2022 January February March April May June July August September October November December 10 Min Spin Long Island (K) 14.40 11.34 6.76 6.79 6.32 5.88 7.92 8.10 7.22 8.57 7.57 15.69 10 Min Spin NYC (J) 15.32 12.52 7.29 6.80 7.01 6.12 11.61 10.41 7.81 9.10 8.31 16.08 10 Min Spin SENY (GHI) 14.40 11.34 6.76 6.79 6.32 5.88 7.92 8.10 7.22 8.57 7.57 15.69 10 Min Spin East (F) 14.37 11.30 6.74 6.70 6.28 5.87 7.68 7.88 7.07 8.49 7.10 15.51 10 Min Spin Kest (ABCDE) 12.74 8.93 5.48 5.01 4.43 4.99 5.91	30 Min West (ABCDE)	5.11				4.16							
2022 January February March April May June July August September October November December 10 Min Spin Long Island (K) 14.40 11.34 6.76 6.79 6.32 5.88 7.92 8.10 7.22 8.57 7.57 15.69 10 Min Spin Long Island (K) 14.40 11.34 6.76 6.79 6.32 5.88 7.92 8.10 7.22 8.57 7.57 15.69 10 Min Spin SENY (GHI) 14.40 11.34 6.76 6.79 6.32 5.88 7.92 8.10 7.22 8.57 7.57 15.69 10 Min Spin East (F) 14.37 11.30 6.74 6.70 6.28 5.87 7.68 7.88 7.07 8.49 7.10 15.51 10 Min Spin West (ABCDE) 12.74 8.93 5.48 5.01 4.34 4.99 5.91 5.53 5.64 6.11 5.20 12.39 10 Min Non Synch Long Island (K) 9.7	Regulation	7.82		9.65	9.88	7.36	6.37						
Day Ahead Market10 Min Spin Long Island (K)14.4011.346.766.796.325.887.928.107.228.577.5715.6910 Min Spin NYC (J)15.3212.527.296.807.016.1211.6110.417.819.108.3116.0810 Min Spin SENY (GHI)14.4011.346.766.796.325.887.928.107.228.677.5715.6910 Min Spin SENY (GHI)14.4711.346.766.796.325.887.928.107.228.677.5715.6910 Min Spin Sent (ABCDE)12.748.935.485.014.344.995.915.535.846.115.2012.3910 Min Non Synch Long Island (K)9.709.485.684.874.684.837.246.135.656.416.017.9010 Min Non Synch NYC (J)10.6110.666.204.895.385.0710.938.446.256.946.748.2910 Min Non Synch SENY (GHI)9.709.485.664.874.684.837.246.135.656.416.017.9010 Min Non Synch SenY (GHI)9.709.485.664.784.644.827.005.905.516.325.537.5510 Min Non Synch West (ABCDE)8.887.354.664.504.164.827.005.905.516.325.537.05 </td <td>C C</td> <td></td>	C C												
10 Min Spin Long Island (K)14.4011.346.766.796.325.887.928.107.228.577.5715.6910 Min Spin NYC (J)15.3212.527.296.807.016.1211.6110.417.819.108.3116.0810 Min Spin SENY (GHI)14.4011.346.766.796.325.887.928.107.228.577.5715.6910 Min Spin SENY (GHI)14.4011.346.766.796.325.887.928.107.228.577.5715.6910 Min Spin East (F)14.3711.306.746.706.285.877.687.887.078.497.1015.5110 Min Non Synch (ABCDE)12.748.935.485.014.344.995.915.535.846.115.2012.3910 Min Non Synch NYC (J)10.6110.666.204.895.385.0710.938.446.256.946.748.2910 Min Non Synch SENY (GHI)9.709.485.684.874.684.837.246.135.656.416.017.9010 Min Non Synch SENY (GHI)9.709.485.664.784.644.827.005.905.516.325.537.7210 Min Non Synch SENY (GHI)9.709.485.664.784.644.827.005.905.516.325.537.7210 Min Non Synch KEXT (F) <th><u>2022</u></th> <th>January</th> <th>February</th> <th>March</th> <th>April</th> <th>May</th> <th>June</th> <th>July</th> <th>August</th> <th>September</th> <th>October</th> <th>November</th> <th>December</th>	<u>2022</u>	January	February	March	April	May	June	July	August	September	October	November	December
10 Min Spin NYC (J)15.3212.527.296.807.016.1211.6110.417.819.108.3116.0810 Min Spin SENY (GHI)14.4011.346.766.796.325.887.928.107.228.577.5715.6910 Min Spin East (F)14.3711.306.746.706.285.877.687.887.078.497.1015.5110 Min Spin West (ABCDE)12.748.935.485.014.344.995.915.535.846.115.2012.3910 Min Non Synch Long Island (K)9.709.485.684.874.684.837.246.135.656.416.017.9010 Min Non Synch NYC (J)10.6110.666.204.895.385.0710.938.446.256.946.748.2910 Min Non Synch SENY (GHI)9.709.485.684.874.684.837.246.135.656.416.017.9010 Min Non Synch SENY (GHI)9.709.485.684.874.684.837.246.135.656.416.017.9010 Min Non Synch SENY (GHI)9.709.485.664.784.644.827.005.905.516.325.537.7210 Min Non Synch KEaxt (F)9.669.445.664.784.644.827.005.905.516.325.537.7210 Min Non Synch West (ABC	Day Ahead Market												
10 Min Spin SENY (GHI)14.4011.346.766.796.325.887.928.107.228.577.5715.6910 Min Spin East (F)14.3711.306.746.706.285.877.687.887.078.497.1015.5110 Min Spin West (ABCDE)12.748.935.485.014.344.995.915.535.846.115.2012.3910 Min Non Synch Long Island (K)9.709.485.684.874.684.837.246.135.656.416.017.9010 Min Non Synch NYC (J)10.6110.666.204.895.385.0710.938.446.256.946.748.2910 Min Non Synch SENY (GHI)9.709.485.684.874.684.837.246.135.656.416.017.9010 Min Non Synch SENY (GHI)9.709.485.684.874.684.837.246.135.656.416.017.9010 Min Non Synch East (F)9.669.445.664.784.644.827.005.905.516.325.537.7210 Min Non Synch West (ABCDE)8.887.354.664.504.154.605.695.165.085.154.927.0530 Min Long Island (K)8.927.404.674.594.194.615.935.365.225.235.407.23	10 Min Spin Long Island (K)	14.40	11.34	6.76	6.79	6.32	5.88	7.92	8.10	7.22	8.57	7.57	15.69
10 Min Spin East (F)14.3711.306.746.706.285.877.687.887.078.497.1015.5110 Min Spin West (ABCDE)12.748.935.485.014.344.995.915.535.846.115.2012.3910 Min Non Synch Long Island (K)9.709.485.684.874.684.837.246.135.656.416.017.9010 Min Non Synch NYC (J)10.6110.666.204.895.385.0710.938.446.256.946.748.2910 Min Non Synch SENY (GHI)9.709.485.684.874.684.837.246.135.656.416.017.9010 Min Non Synch SENY (GHI)9.709.485.684.874.684.837.246.135.656.416.017.9010 Min Non Synch East (F)9.669.445.664.784.644.827.005.905.516.325.537.7210 Min Non Synch West (ABCDE)8.887.354.664.504.154.605.695.165.085.154.927.0530 Min Long Island (K)8.927.404.674.594.194.615.935.365.225.235.407.23	10 Min Spin NYC (J)	15.32	12.52	7.29	6.80	7.01	6.12	11.61	10.41	7.81	9.10	8.31	16.08
10 Min Spin West (ABCDE)12.748.935.485.014.344.995.915.535.846.115.2012.3910 Min Non Synch Long Island (K)9.709.485.684.874.684.837.246.135.656.416.017.9010 Min Non Synch NYC (J)10.6110.666.204.895.385.0710.938.446.256.946.748.2910 Min Non Synch SENY (GHI)9.709.485.684.874.684.837.246.135.656.416.017.9010 Min Non Synch SENY (GHI)9.709.485.664.784.644.827.005.905.516.325.537.7210 Min Non Synch East (F)9.669.445.664.784.644.827.005.905.516.325.537.7210 Min Non Synch West (ABCDE)8.887.354.664.504.154.605.695.165.085.154.927.0530 Min Long Island (K)8.927.404.674.594.194.615.935.365.225.235.407.23	10 Min Spin SENY (GHI)	14.40	11.34	6.76	6.79	6.32	5.88	7.92	8.10	7.22	8.57	7.57	15.69
10 Min Non Synch Long Island (K)9.709.485.684.874.684.837.246.135.656.416.017.9010 Min Non Synch NYC (J)10.6110.666.204.895.385.0710.938.446.256.946.748.2910 Min Non Synch SENY (GHI)9.709.485.684.874.684.837.246.135.656.416.017.9010 Min Non Synch SENY (GHI)9.709.485.664.874.684.837.246.135.656.416.017.9010 Min Non Synch East (F)9.669.445.664.784.644.827.005.905.516.325.537.7210 Min Non Synch West (ABCDE)8.887.354.664.504.154.605.695.165.085.154.927.0530 Min Long Island (K)8.927.404.674.594.194.615.935.365.225.235.407.23	10 Min Spin East (F)	14.37	11.30	6.74	6.70	6.28	5.87	7.68	7.88	7.07	8.49	7.10	15.51
10 Min Non Synch NYC (J)10.6110.666.204.895.385.0710.938.446.256.946.748.2910 Min Non Synch SENY (GHI)9.709.485.684.874.684.837.246.135.656.416.017.9010 Min Non Synch East (F)9.669.445.664.784.644.827.005.905.516.325.537.7210 Min Non Synch West (ABCDE)8.887.354.664.504.154.605.695.165.085.154.927.0530 Min Long Island (K)8.927.404.674.594.194.615.935.365.225.235.407.23	10 Min Spin West (ABCDE)	12.74	8.93	5.48	5.01	4.34	4.99	5.91	5.53	5.84	6.11	5.20	12.39
10 Min Non Synch SENY (GHI)9.709.485.684.874.684.837.246.135.656.416.017.9010 Min Non Synch East (F)9.669.445.664.784.644.827.005.905.516.325.537.7210 Min Non Synch West (ABCDE)8.887.354.664.504.154.605.695.165.085.154.927.0530 Min Long Island (K)8.927.404.674.594.194.615.935.365.225.235.407.23	10 Min Non Synch Long Island (K)	9.70	9.48	5.68	4.87	4.68	4.83	7.24	6.13	5.65	6.41	6.01	7.90
10 Min Non Synch East (F)9.669.445.664.784.644.827.005.905.516.325.537.7210 Min Non Synch West (ABCDE)8.887.354.664.504.154.605.695.165.085.154.927.0530 Min Long Island (K)8.927.404.674.594.194.615.935.365.225.235.407.23	10 Min Non Synch NYC (J)	10.61	10.66	6.20	4.89	5.38	5.07	10.93	8.44	6.25	6.94	6.74	8.29
10 Min Non Synch West (ÅBCDE) 8.88 7.35 4.66 4.50 4.15 4.60 5.69 5.16 5.08 5.15 4.92 7.05 30 Min Long Island (K) 8.92 7.40 4.67 4.59 4.19 4.61 5.93 5.36 5.22 5.23 5.40 7.23	10 Min Non Synch SENY (GHI)	9.70	9.48	5.68	4.87	4.68	4.83	7.24	6.13	5.65	6.41	6.01	7.90
30 Min Long Island (K) 8.92 7.40 4.67 4.59 4.19 4.61 5.93 5.36 5.22 5.23 5.40 7.23	10 Min Non Synch East (F)	9.66	9.44	5.66	4.78	4.64	4.82	7.00	5.90	5.51	6.32	5.53	7.72
	10 Min Non Synch West (ABCDE)	8.88	7.35	4.66	4.50	4.15	4.60	5.69	5.16	5.08	5.15	4.92	7.05
30 Min NYC (1) 8 95 7 42 4 67 4 59 4 21 4 61 6 18 5 46 5 22 5 23 5 64 7 27	30 Min Long Island (K)	8.92	7.40	4.67	4.59	4.19	4.61	5.93	5.36	5.22	5.23	5.40	7.23
	30 Min NYC (J)	8.95	7.42	4.67	4.59	4.21	4.61	6.18	5.46	5.22	5.23	5.64	7.27
30 Min SENY (GHI) 8.92 7.40 4.67 4.59 4.19 4.61 5.93 5.36 5.22 5.23 5.40 7.23	30 Min SENY (GHI)	8.92	7.40	4.67	4.59	4.19	4.61	5.93	5.36	5.22	5.23	5.40	7.23
30 Min East (F) 8.88 7.35 4.66 4.50 4.15 4.60 5.69 5.13 5.08 5.15 4.92 7.05	30 Min East (F)	8.88	7.35	4.66	4.50	4.15	4.60	5.69	5.13	5.08	5.15	4.92	7.05
30 Min West (ABCDE) 8.88 7.35 4.66 4.50 4.15 4.60 5.69 5.13 5.08 5.15 4.92 7.05	20 Min Mast (ADODE)							=	= 10	=	- 4	1.00	7.05
	30 WIT West (ADCDE)	8.88	7.35	4.66	4.50	4.15	4.60	5.69	5.13	5.08	5.15	4.92	7.05
	Regulation	8.88 35.17	7.35 19.48	4.66 12.56	4.50 8.94	4.15 10.61	4.60 11.49	5.69 11.96	5.13 12.58	5.08 12.68	5.15 11.31	4.92 11.72	7.05 18.51

NYISO Markets Ancillary Services Statistics - Unweighted Price (\$/MWH) - DAM

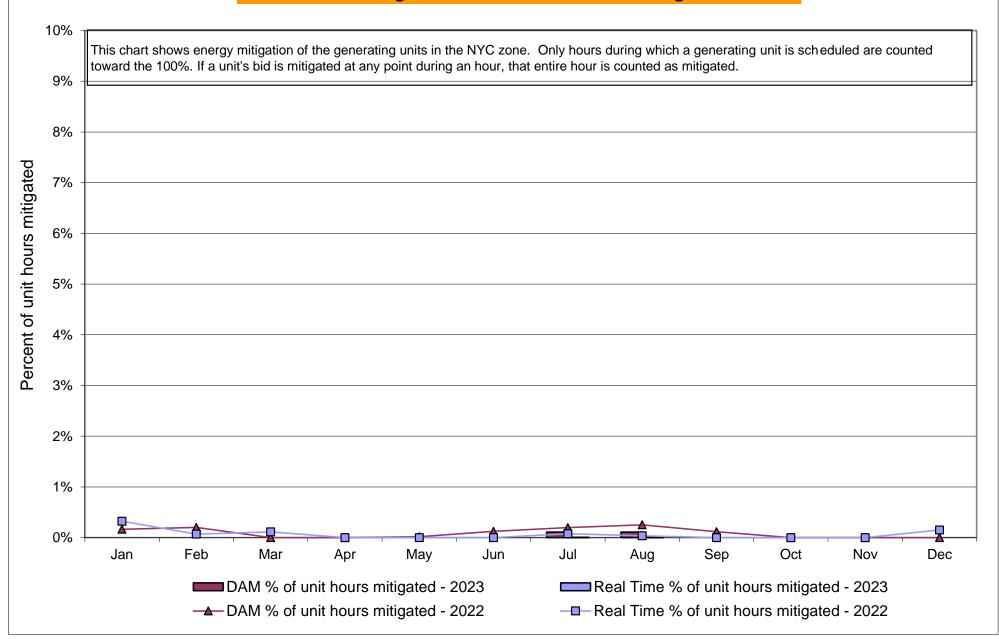
		CLS AITCH			1131103 -	Unweign			$\mathbf{W} = \mathbf{W} + \mathbf{W}$	<u> </u>		
2023 RTC Market	January	<u>February</u>	March	<u>April</u>	May	<u>June</u>	<u>July</u>	<u>August</u>	<u>September</u>	<u>October</u>	November	<u>December</u>
10 Min Spin Long Island (K)	2.22	2.19	1.79	2.55	0.95	1.66	2.80					
10 Min Spin NYC (J)	2.22	2.13	1.83	2.84	1.07	2.60	4.96					
10 Min Spin SENY (GHI)	2.22	2.19	1.79	2.55	0.95	1.66	2.80					
10 Min Spin East (F)	2.21	2.15	1.67	2.23	0.82	0.96	2.00					
10 Min Spin West (ABCDE)	1.57	0.56	0.30	0.67	0.02	0.36	1.75					
10 Min Non Synch Long Island (K)	0.86	0.26	0.14	0.65	0.27	1.07	2.63					
10 Min Non Synch NYC (J)	0.89	0.27	0.18	0.95	0.39	2.01	4.79					
10 Min Non Synch SENY (GHI)	0.86	0.26	0.14	0.65	0.27	1.07	2.63					
10 Min Non Synch East (F)	0.85	0.22	0.02	0.34	0.14	0.37	1.83					
10 Min Non Synch West (ABCDE)	0.54	0.05	0.00	0.29	0.08	0.30	1.69					
30 Min Long Island (K)	0.16	0.10	0.13	0.61	0.21	1.00	2.48					
30 Min NYC (J)	0.16	0.10	0.15	0.68	0.22	1.00	3.16					
30 Min SENY (GHI)	0.16	0.10	0.13	0.61	0.21	1.00	2.48					
30 Min East (F)	0.14	0.05	0.00	0.29	0.08	0.30	1.69					
30 Min West (ABCDE)	0.14	0.05	0.00	0.29	0.08	0.30	1.69					
Regulation	7.44	10.40	8.29	7.55	4.86	6.16	6.81					
NYCA Regulation Movement	0.13	0.14	0.11	0.17	0.14	0.10	0.09					
<u>2022</u>	January	February	March	April	May	June	July	August	<u>September</u>	October	November	December
RTC Market												
10 Min Spin Long Island (K)	11.75	7.55	4.73	2.39	3.15	5.06	4.34	6.79	2.49	1.72	3.59	26.50
10 Min Spin NYC (J)	11.75	7.81	4.92	2.53	3.72	5.51	4.88	8.90	2.71	1.87	3.71	26.72
10 Min Spin SENY (GHI)	11.75	7.55	4.73	2.39	3.15	5.06	4.34	6.79	2.49	1.72	3.59	26.50
10 Min Spin East (F)	11.68	7.55	4.71	2.36	2.98	4.03	4.03	5.27	2.29	1.72	3.28	23.41
10 Min Spin West (ABCDE)	7.59	5.49	1.27	1.03	1.75	2.47	1.58	3.05	0.99	0.40	1.06	14.59
10 Min Non Synch Long Island (K)	3.67	0.69	2.97	0.37	1.47	2.88	3.19	4.89	0.92	0.07	0.66	17.08
10 Min Non Synch NYC (J)	3.67	0.95	3.16	0.51	2.04	3.34	3.73	7.00	1.13	0.21	0.78	17.31
10 Min Non Synch SENY (GHI)	3.67	0.69	2.97	0.37	1.47	2.88	3.19	4.89	0.92	0.07	0.66	17.08
10 Min Non Synch East (F)	3.60	0.69	2.96	0.33	1.31	1.86	2.88	3.37	0.72	0.07	0.35	13.99
10 Min Non Synch West (ABCDE)	1.79	0.24	0.29	0.30	1.00	1.58	1.33	2.13	0.28	0.02	0.10	8.81
30 Min Long Island (K)	1.55	0.24	0.31	0.34	1.17	2.61	1.77	3.65	0.47	0.02	0.41	10.93
30 Min NYC (J)	1.55	0.24	0.31	0.34	1.34	2.74	1.85	4.43	0.52	0.02	0.41	11.11
30 Min SENY (GHI)	1.55	0.24	0.31	0.34	1.17	2.61	1.77	3.65	0.47	0.02	0.41	10.93
30 Min East (F)	1.48	0.24	0.29	0.30	1.00	1.58	1.46	2.13	0.28	0.02	0.10	7.84
30 Min West (ABCDE)	1.48	0.24	0.29	0.30	1.00	1.58	1.33	2.13	0.28	0.02	0.10	7.80
Regulation	31.59	17.95	12.23	7.77	8.36	14.11	7.96	9.46	12.79	8.03	9.52	25.14
NYCA Regulation Movement	0.16	0.17	0.14	0.10	0.13	0.20	0.18	0.23	0.22	0.16	0.16	0.19

NYISO Markets Ancillary Services Statistics - Unweighted Price (\$/MWH) - RTC


		RELS AIL	mary Der			Onweig			VVII J - IXI			
2023 Real Time Market	<u>January</u>	<u>February</u>	March	<u>April</u>	May	<u>June</u>	July	<u>August</u>	September	October	November	December
10 Min Spin Long Island (K)	4.22	4.51	3.28	3.42	1.48	2.02	2.18					
10 Min Spin Long Island (R)	4.22	4.53	3.28	3.72	1.61	2.89	4.30					
10 Min Spin SENY (GHI)	4.30	4.51	3.28	3.42	1.48	2.03	2.18					
10 Min Spin East (F)	4.20	4.46	3.19	3.23	1.37	1.38	1.56					
10 Min Spin West (ABCDE)	3.10	2.24	0.97	0.89	0.36	0.38	1.26					
10 Min Non Synch Long Island (K)	1.81	0.50	0.15	0.89	0.29	1.07	1.83					
10 Min Non Synch NYC (J)	1.89	0.52	0.15	1.19	0.43	1.94	3.95					
10 Min Non Synch SENY (GHI)	1.81	0.50	0.15	0.89	0.29	1.07	1.83					
10 Min Non Synch East (F)	1.79	0.45	0.05	0.70	0.19	0.43	1.21					
10 Min Non Synch West (ABCDE)	1.15	0.01	0.00	0.21	0.05	0.14	1.02					
30 Min Long Island (K)	0.39	0.05	0.09	0.40	0.16	0.77	1.64					
30 Min NYC (J)	0.39	0.05	0.09	0.47	0.16	0.77	2.28					
30 Min SENY (GHI)	0.39	0.05	0.09	0.40	0.16	0.77	1.64					
30 Min East (F)	0.36	0.01	0.00	0.21	0.05	0.14	1.02					
30 Min West (ABCDE)	0.36	0.01	0.00	0.21	0.05	0.14	1.02					
Regulation	8.46	12.64	9.44	8.10	5.52	6.30	6.30					
NYCA Regulation Movement	0.12	0.14	0.12	0.16	0.14	0.10	0.09					
<u>2022</u>	January	February	March	April	May	June	July	August	September	October	November	December
Real Time Market												
10 Min Spin Long Island (K)	17.99	9.02	6.90	3.15	2.68	4.93	6.01	10.69	3.49	3.23	7.82	36.64
10 Min Spin NYC (J)	18.04	9.27	7.04	3.27	3.17	5.46	6.66	12.88	3.74	3.41	8.01	36.89
10 Min Spin SENY (GHI)	17.99	9.02	6.90	3.15	2.68	4.93	6.01	10.69	3.49	3.23	7.82	36.64
10 Min Spin East (F)	17.97	9.02	6.90	3.15	2.62	4.39	5.65	8.61	3.27	3.22	7.54	34.02
10 Min Spin West (ABCDE)	13.47	7.56	2.14	1.83	1.76	3.13	2.70	5.68	1.84	1.40	3.02	22.15
10 Min Non Synch Long Island (K)	5.34	0.59	4.05	0.40	0.43	2.42	4.26	6.67	0.81	0.38	2.63	23.83
10 Min Non Synch NYC (J)	5.40	0.84	4.19	0.51	0.92	2.95	4.90	8.85	1.06	0.56	2.81	24.09
10 Min Non Synch SENY (GHI)	5.34	0.59	4.05	0.40	0.43	2.42	4.26	6.67	0.81	0.38	2.63	23.83
10 Min Non Synch East (F)	5.33	0.59	4.05	0.40	0.37	1.88	3.90	4.58	0.59	0.37	2.35	21.21
10 Min Non Synch West (ABCDE)	2.46	0.20	0.19	0.29	0.34	1.51	1.79	2.37	0.25	0.01	0.10	12.80
30 Min Long Island (K)	1.42	0.20	0.16	0.29	0.40	2.05	2.28	4.29	0.47	0.01	0.38	11.54
30 Min NYC (J)	1.42	0.20	0.16	0.29	0.56	2.20	2.41	5.15	0.52	0.01	0.38	11.73
30 Min SENY (GHI)	1.42	0.20	0.16	0.29	0.40	2.05	2.28	4.29	0.47	0.01	0.38	11.54
30 Min East (F)	1.41	0.20	0.16	0.29	0.34	1.51	1.92	2.21	0.25	0.01	0.10	8.92
30 Min West (ABCDE)	1.41	0.20	0.16	0.29	0.34	1.51	1.79	2.21	0.25	0.01	0.10	8.87
Regulation	33.92	18.10	11.81	8.22	8.23	11.84	8.95	11.52	11.36	8.91	12.84	28.95
NYCA Regulation Movement	0.16	0.17	0.15	0.10	0.13	0.20	0.18	0.23	0.23	0.16	0.15	0.19


NYISO Markets Ancillary Services Statistics - Unweighted Price (\$/MWH) - RT


NYISO In City Energy Mitigation - AMP (NYC Zone) 2022 - 2023 Percentage of committed unit-hours mitigated




NYISO In City Energy Mitigation (NYC Zone) 2022 - 2023 Monthly megawatt hours mitigated







NYISO LBMP ZONES



Market Mitigation and Analysis Prepared: 8/9/2023 4:51 PM

Billing Codes for Chart C

Chart - C Category Name	Billing Code	Billing Category Name
Bid Production Cost Guarantee Balancing	81203	Balancing NYISO Bid Production Cost Guarantee - Internal Units
Bid Production Cost Guarantee Balancing	81204	Balancing NYISO Bid Production Cost Guarantee - External Units
Bid Production Cost Guarantee Balancing	81205	Balancing NYISO Bid Production Cost Guarantee Expenditure due to Curtailed Imports
Bid Production Cost Guarantee Balancing	81208	Balancing NYISO Bid Production Cost Guarantee - Internal Units
Bid Production Cost Guarantee Balancing	81209	Balancing NYISO Bid Production Cost Guarantee - External Units
Bid Production Cost Guarantee Balancing	81213	Balancing NYISO Bid Production Cost Guarantee Expenditure due to Curtailed Imports
Bid Production Cost Guarantee DAM	81201	DAM NYISO Bid Production Cost Guarantee - Internal Units
Bid Production Cost Guarantee DAM	84001	EDRP/SCR Demand Response - Local
Bid Production Cost Guarantee DAM	84101	EDRP/SCR Demand Response - NYISO Wide
Bid Production Cost Guarantee DAM	81401	DAM Price Responsive Load Program
Bid Production Cost Guarantee DAM	81202	DAM NYISO Bid Production Cost Guarantee - External Units
Bid Production Cost Guarantee DAM	81206	DAM NYISO Bid Production Cost Guarantee - Internal Units
Bid Production Cost Guarantee DAM	81207	DAM NYISO Bid Production Cost Guarantee - External Units
Bid Production Cost Guarantee DAM Virtual	81501	DAM Virtual Bid Production Cost Guarantee
DAM Contract Balancing	81315	DAM Contract Balancing
DAM Contract Balancing	81317	DAM Contract Balancing
Local Reliability Balancing	81002	Balancing Local Reliability Bid Production Cost Guarantee
Local Reliability Balancing	83901	Margin Restoration (MOB) Revenue
Local Reliability DAM	81001	DAM Local Reliability Bid Production Cost Guarantee
NYISO Cost of Operations	80901	NYISO Cost Of Operations
NYISO Cost of Operations	80902	NYISO Cost Of Operations
NYISO Cost of Operations	83501	NYISO Cost Of Operations
NYISO Cost of Operations	83502	NYISO Cost Of Operations
Residuals Balancing	81302	Balancing Market Energy Residual
Residuals Balancing	81304	Balancing Market Loss Residual
Residuals Balancing	81305	Balancing Market Congestion Balancing
Residuals Balancing	81306	Emergency Energy Purchases
Residuals Balancing	81307	Emergency Energy Sales
Residuals Balancing	81309	Balancing Market Energy Residual
Residuals Balancing	81311	Balancing Market Loss Residual
Residuals Balancing	81312	Balancing Market Congestion Balancing
Residuals Balancing	81313	Emergency Energy Purchases
Residuals Balancing	81314	Emergency Energy Sales
Residuals DAM	81301	Day Ahead Market Energy Residual
Residuals DAM	81303	Day Ahead Market Loss Residual
Residuals DAM	81308	Day Ahead Market Energy Residual
Residuals DAM	81310	Day Ahead Market Loss Residual

Our Mission & Vision

 \checkmark

Mission

Ensure power system reliability and competitive markets for New York in a clean energy future



Vision

Working together with stakeholders to build the cleanest, most reliable electric system in the nation

